DIGITALES ARCHIV

ZBW – Leibniz-Informationszentrum Wirtschaft ZBW – Leibniz Information Centre for Economics

Betancur-Ramos, Alejandro; Grimaldo-Guerrero, Juan; Grimaldo Guerrero, John William et al.

Article Users, vehicles electrics, and energy markets in Colombia

International Journal of Energy Economics and Policy

Provided in Cooperation with: International Journal of Energy Economics and Policy (IJEEP)

Reference: Betancur-Ramos, Alejandro/Grimaldo-Guerrero, Juan et. al. (2022). Users, vehicles electrics, and energy markets in Colombia. In: International Journal of Energy Economics and Policy 12 (5), S. 11 - 17. https://econjournals.com/index.php/ijeep/article/download/13272/6894/31119. doi:10.32479/ijeep.13272.

This Version is available at: http://hdl.handle.net/11159/12343

Kontakt/Contact ZBW – Leibniz-Informationszentrum Wirtschaft/Leibniz Information Centre for Economics Düsternbrooker Weg 120 24105 Kiel (Germany) E-Mail: *rights[at]zbw.eu* https://www.zbw.eu/

Standard-Nutzungsbedingungen:

Dieses Dokument darf zu eigenen wissenschaftlichen Zwecken und zum Privatgebrauch gespeichert und kopiert werden. Sie dürfen dieses Dokument nicht für öffentliche oder kommerzielle Zwecke vervielfältigen, öffentlich ausstellen, aufführen, vertreiben oder anderweitig nutzen. Sofern für das Dokument eine Open-Content-Lizenz verwendet wurde, so gelten abweichend von diesen Nutzungsbedingungen die in der Lizenz gewährten Nutzungsrechte. Alle auf diesem Vorblatt angegebenen Informationen einschließlich der Rechteinformationen (z.B. Nennung einer Creative Commons Lizenz) wurden automatisch generiert und müssen durch Nutzer:innen vor einer Nachnutzung sorgfältig überprüft werden. Die Lizenzangaben stammen aus Publikationsmetadaten und können Fehler oder Ungenauigkeiten enthalten.



κ'ΗΠ

https://savearchive.zbw.eu/termsofuse

Leibniz-Informationszentrum Wirtschaft

Leibniz Information Centre for Economics

Terms of use:

This document may be saved and copied for your personal and scholarly purposes. You are not to copy it for public or commercial purposes, to exhibit the document in public, to perform, distribute or otherwise use the document in public. If the document is made available under a Creative Commons Licence you may exercise further usage rights as specified in the licence. All information provided on this publication cover sheet, including copyright details (e.g. indication of a Creative Commons license), was automatically generated and must be carefully reviewed by users prior to reuse. The license information is derived from publication metadata and may contain errors or inaccuracies.





International Journal of Energy Economics and Policy

ISSN: 2146-4553

available at http://www.econjournals.com

International Journal of Energy Economics and Policy, 2022, 12(5), 11-17.

Users, Vehicles Electrics, and Energy Markets in Colombia

Alejandro Betancur-Ramos¹, Juan Grimaldo-Guerrero¹*, John William Grimaldo-Guerrero², Juan Rivera-Alvarado³, Eilin Gómez-Mesino⁴

¹Estudiante de Ingenieria Eléctrica, Universidad de la Costa, Colombia, ²Departamento de Energía, Universidad de la Costa, Colombia, ³Facultad de Ciencias Económicas, Administrativas y Contables, Programa de Contaduría Pública. Corporación Universitaria Americana, Barranquilla, Colombia, ⁴Master Electrical Engineering Student, Universidad Nacional de San Juan, Argentina. *Email: jgrimald1@cuc.edu.co

Received: 03/05/2022

Accepted: 09/08/2022

DOI: https://doi.org/10.32479/ijeep.13272

EconJournals

ABSTRACT

The Colombian government approved Law 1964 of 2019, which is expected to favor the massification of electric vehicle technologies. Since 2010, this technological migration has begun, which has not managed to have a substantial impact on the automotive sector. The research reviewed the industry's regulatory framework and identified variables that impact the market. Through the MICMAC methodology, they are evaluated to establish the key variables that can influence the other variables. The results obtained identify that the price of electricity and the lack of knowledge or business models are critical elements in improving the development of the electric vehicle sector. These results indicate that it is necessary to propose methodological changes to decrease the price of electricity and promote the development of business models so that users take an active role in the market.

Keywords: Urban Transport, Energy Policy, Transitions Management, Energy Markets JEL Classifications: K29, Q48

1. INTRODUCTION

Environmental impacts associated with energy development create environmental impacts mainly related to the generation of polluting emissions, society, such as industrial social equity (Guerrero et al., 2021) and access to energy services (Łapniewska, 2019), and purchasing power economics and business opportunities for utilities private investors (Lekavičius et al., 2019). Integrating renewable energy and energy-efficient technologies positively impacts the environmental (Garnica et al., 2018; Rocha et al., 2022) but ensuring secure economic viability and network access for disadvantaged users is the major challenge facing this transition (Grover and Daniels, 2017).

Topics such as the instability of oil prices and the decrease in greenhouse gas emissions (Mughal et al., 2021) have encouraged research on the reduction of fossil fuel consumption (Eras et al.,

2019; Madrigal et al., 2018); in areas such as the efficiency of the combustion engine (Sevik 2016), the use of biofuels (Velásquez-Piñas et al., 2018), the improvement of the injection system (Mixture. Arat, 2015) and the migration to electric vehicles (Poullikkas, 2015).

The Colombian government established strategic objectives to impact the axes of Advanced Measurement Infrastructure (AMI), Automation of the Distribution Network (ADA), Distributed Energy Resources (DER), and Electric Vehicle (EV) (UPME, 2016). The government made changes to its legal framework to promote renewable energies (Ministerio de Minas y Energía, 2019), the electricity market (IRENA, 2019), and EVs (Ministerio de Minas y Energía., 2019). These modifications focus on the participation of energy service providers in improving the capacity, reliability, and efficiency of the country's electrical systems for the technological migration of infrastructure.

This Journal is licensed under a Creative Commons Attribution 4.0 International License

The legal framework for EV began with Law 023 of 2010 (*Ley 023 de 2010*, n.d.); it was modified by Law 1964 of 2019 (Ministerio de Minas y Energía, 2019) incentives for their use were created and strengthened. This framework impacts the production of CO2 and the demand for fuel in the transport sector but increases the consumption of electrical energy; The Colombian generation matrix is composed mainly of hydroelectric and thermal plants (UPME, 2018) and is waiting to enter generation plants with solar and wind renewable energy (ENEL, 2019).

According to the Single National Traffic Registry (in Spanish as *Registro Único Nacional de Tránsito* - RUNT), Colombia has a fleet of 16,042,336 vehicles, of which 10,612 are EVs; of which 1,726 are automobiles, 1,377 are motorcycles, and 1,866 are vehicles such as trucks and buses. However, EVs do not represent 0.1% of the total vehicle fleet (RUNT, 2021) and represent a delay in the goals proposed by the government (MinEnergía, 2020).

Identifying the variables for managing "bottlenecks" and enhancing the sector's development are essential to achieving government goals. Research is proposed to identify critical variables and establish strategies for their management, facilitating the integration of EV-related technologies in Colombia from the perspective of residential users. The results will build the foundation for developing government strategies and guidelines, incentivizing users to participate in EV development and the energy sector.

2. METHODOLOGY

The methodology comprises three research phases; it begins with describing the Colombian legal framework for EVs and the interactions in the Colombian electrical system. This interaction allows us to identify variables in the EV market in Colombia identified in international experiences. In the second stage, the MICMAC method is used to classify and identify the critical variables that allow better organizational development (Uribe and Arévalo, 2017). Finally, management strategies are proposed for the key variables identified, which will allow more active participation of users in the value chain and influence the fulfillment of the objectives proposed by the government.

3. RESULTS

The Ministry of Mines and Energy and the Ministry of Transportation create the regulatory policy to purchase and use EVs in Colombia. The current regulations are taxed and focused on tariff measures to reduce import costs; Table 1 presents the Colombian regulatory framework.

The incentives to have an EV are Vehicle Tax no greater than 1%, VAT is 5%, the rate is 0%, Consumption tax is 0%, Discount on SOAT and technical-mechanical review, Exception in-vehicle measurements restriction (pick and plate), preferential parking, municipalities with more than 500,000 inhabitants will have a minimum of five fast-charging stations, and EV import companies must guarantee the cost of spare parts (MinEnergía, 2020).

Table 1: Legal and regulatory frameworks related to EVs in Colombia

III COloliibia	
Legal and regulatory	Commentaries
frameworks	
Law 023 of 2010	It establishes measures to cut tariffs on the import of EVs for mobility. In addition, it allows governors and mayors to consider removing restrictions on movement.
Resolution 186 of 2012	Tax incentives apply to the technological reconversion of the fleet and the use of hybrid and electric transport systems.
Decree 1116 of 2017	Electric vehicles will pay no duty and a 5% sales tax.
Law 1964 2019	Hybrid vehicles will pay a tariff rate of 5% and a consumption tax of 8% or 16% if they exceed a FOB price of US\$30,000.

However, the infrastructure of recharging points and the electrical and automotive market do not present the necessary conditions for the development of this initiative to date.

3.1. Interactions of Electric Vehicles with the Power System

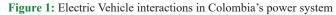
Understanding the interaction relationship between the research subject and the development environment can help identify factors that may facilitate or inhibit the development of the research object in the market. Figure 1 shows the interaction between the EV and the Colombian electrical system.

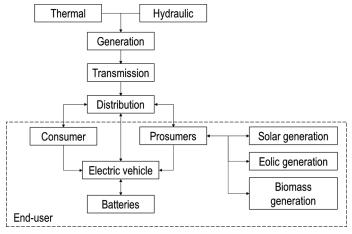
Electricity generation comes from hydraulic plants placed in nearby areas in Colombia; the adequate generation capacity is 17,564MW, where 68% is hydraulic and 30% thermal (XM, 2021). Electricity is transported in transmission and distribution systems to final consumers, classified as residential, commercial, or industrial (MinEnergía, 1994). The price of electricity charged to residential users is to be paid as a monthly price (Correa-Giraldo et al., 2021), despite having a daily market (Andrés et al., 2016), and its value is regulated by the scarcity price (*CREG 156*, 2016; Guerrero et al., 2021; XM, 2020).

Consumers are the same users of the transport sector; therefore, they have an essential role in achieving a more significant insertion of EVs due to their role as consumers or prosumers. The latter can generate energy for its consumption and injection into the network (Zafar et al., 2018). These strategies that promote distributed generation are required. Therefore, it is necessary to update the distribution and transmission system according to technological requirements (Mao et al., 2021; Tsili and Papathanassiou, 2009).

Recharging points additionally require regulatory measures that grant degrees of freedom to the electricity market, either through special rates, plans, or contracts for the purchase of energy, changes in the electricity price formation scheme (IEA, 2020; Martín Pérez, 2009); the latter will facilitate the participation of solar generation systems by residential users. Colombia uses Net-Metering and is regulated by resolution 030/2018, using energy credits (*Resolución 030*, 2018; López et al., 2020). The EV has a battery that could be an essential element for buying and selling; depending on the

variation in the price of electricity, it could generate a business model for storage at times of high generation and low price, helping to manage generation and demand.





3.2. Identify Variables

The vehicle storage system is considered a key element in generating more significant interaction between users and the distribution system, allowing energy to be stored and delivered to the grid at high demand, buying and selling energy. Smart-Cities are required (Enel X, 2018) to promote sustainability and efficiency in energy use, give flexibility, and encourage users to a new energy storage business model. Table 2 presents the selected variables.

3.3. Structural Analysis and Identification of Key Variables

The MICMAC method is used, which is a method to perform structural analysis for decision making. The interaction matrix is constructed using the variables described in Table 2. Values of 0 indicate no interaction, 1 for very low, 2 for low, 3 for medium, 4 for high, and 5 for very high. For the construction of this matrix, it had the collaboration of a panel of experts, who, through a survey, delivered their weightings. The mode and median were used as criteria for selecting the value of the interaction.

|--|

Code	Variables	Remark
V01	Displacement of electrical energy blocks.	Displacement generates energy to high demand and low generation
		using storage systems.
V02	Uncontrolled increase in P.V. generation.	Increasing installations and P.V. generation can generate the "duck
		curve," affecting electrical systems.
V03	Electricity price.	The model used to establish electricity prices does not favor price
		reductions, despite a substantial contribution from hydraulic production.
V04	Lack of infrastructure for smart metering.	Bidirectional measurement systems are not installed in most
		Colombian territories; the government is willing to migrate.
V05	Limited technology provision to EV.	The market lacks many EVs and components to encourage users and
		create free competition.
V06	Residential users with solar energy generation.	There is no high participation of residential users in installing P.V.
		generation systems.
V07	No final electronic device handling system.	Control the disposal of electronic equipment that eventually reaches
		the end of its life and reduce its impact on the environment.
V08	Lack of charging stations.	The limited existence of charging stations for EVs. Twenty-eight
		stations throughout Colombia and none in the Caribbean region.
V09	Unknowing of energy business models.	Lack of knowledge and existence of end-user electricity trading
		business models.
V10	Control in the quality standards for the electrical energy service.	
		cause irregularities and failures in the distribution system.
V11	Regulation for the mobility and control of EV.	The existence of a particular regulation can encourage use.
V12	Oil as competition	Oil prices create uncertainty about the energy security of fuels,
		royalties, and government plans.
V13	Maintenance training courses	Training programs for users must be created which allow the user to
		have technical and mechanical knowledge of the EV that he owns.
V14	Trained and certified staff	Employees performing overhaul and repair for this type of vehicle
		must be trained technicians; it will help get more excellent reliability.
V15	Additional suppliers for the sale of spare parts.	The government establishes that EV dealers must guarantee spare
		parts, which can create a monopoly in the market.
V16	Ignorance of the benefits of an EV by users.	Users should be aware of the difference that purchasing an EV brings
3717		to a traditional EV
V17	Preferential rate for users	An energy cost savings goal should be established with user
1710		participation as a reward for EV use.
V18	Democratization of energy	The user can participate in the energy market through the purchase or
V 10	Mashaniana fan na hasina na hanna timaa	sale, thus stipulating a bidirectional process.
V19	Mechanisms for reducing recharge times	The battery recharge time is typically 5–7 h, which means the vehicle
1/20		needs a "quick charge" day.
V20	Promotion of social acceptance	Lack of knowledge on the part of consumers and users about the
		operation of EVs.

Sources: (Agbonaye, 2019; Mouli et al., 2016; Chen et al., 2022; Fernández Palomeque, 2011; Iswanto et al., 2022; Mersky and Otros, 2016; Obi & Bass, 2016; Simone et al., 2013; Sugawara and Nikaido, 2014)

According to Table 3, the interaction matrix is iterated until one of its values is achieved. The new matrix calculates the percentage contributions of dependence and driving power for each variable, which are the X and Y coordinates of the dispersion diagram. Figure 2 presents the modeling of dependence and driving power.

Figure 2 shows that the variables V03, V09, and to a lesser extent V17 are the variables that have high driving power and dependence power; these are the so-called link variables. These variables have the quality of being easier to manage and can have a more significant impact on the others. These variables are essential for managing and formulating government strategies to encourage users to participate in the EV sector.

3.4. Analysis of the Strategic Variables

Figure 2 shows that the variables V03 (*Electricity price*), V09 (*Unknowing of energy business models*), and V17 (*Preferential rate for users*) have high driving power and dependence power. This section presents an analysis of these strategic variables.

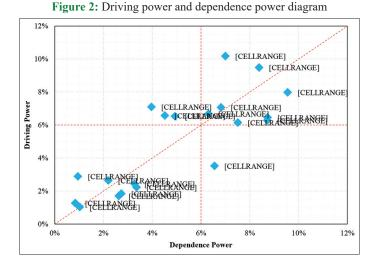


Table 3: Interaction matrix using the variables in Table 2

3.4.1. Electricity price

Electric power is a fundamental element for industry operation and the different sectors of the economy. Additionally, it must have the capacity to meet any demand, have a competitive price, variety in the generating park and supply alternatives; These elements are key to having reliability in providing the service.

The energy price in Colombia is calculated with the sum of the different components, such as the Cost of Generation, Transmission, Distribution and Marketing, and others, such as Restrictions and Losses. Each of these costs varies from month to month, depending on the operation of the power system. This price is known by users month by month; it is a fixed rate regardless of consumption behavior or price during the entire billing period.

There are variations in the case of generation due to El Niño and La Niña phenomena, where rainy periods favor water generation and have a positive impact. In contrast, the other costs depend on the use of the network. The scarcity price regulates the price of electricity to control market volatility. Figure 3 presents the behavior of the price of electricity reported in the department of Atlántico, whose capital, Barranquilla, is a member of the World Council of Energy Cities. The Market Representative Rate is 1USD = 4200COP.

Figure 3 shows a progressive increase annually; until September 2021, the price of electricity is the same price used for billing; but in the following months, the equality is lost, and the difference is significant, where its maximum difference was 0.06 USD/kWh in December 2021. These increases represent a barrier to economic growth and the integration of electrical energy technologies.

3.4.2. Energy business models

The Colombian regulatory framework contemplates purchasing and selling energy through the stock exchange and contracts, commonly known as the Power Purchase Agreement (PPA). In the case of self-generation, the sale of surpluses is established. The

	V01	V02	V03	V04	V05	V06	V07	V08	V09	V10	V11	V12	V13	V14	V15	V16	V17	V18	V19	V20
V01	0	2	5	4	1	1	0	1	5	3	0	0	0	0	0	0	4	2	0	0
V02	5	0	5	3	0	1	0	0	3	5	0	0	0	0	0	4	3	3	0	2
V03	5	5	0	4	0	2	0	3	3	3	0	0	0	0	0	4	5	4	0	0
V04	3	3	3	0	4	0	5	4	4	0	0	0	0	0	0	2	4	2	0	0
V05	0	0	0	0	0	0	2	3	0	0	4	5	4	4	3	0	0	0	0	0
V06	5	5	5	5	0	0	0	0	3	4	0	0	0	0	0	0	3	2	0	0
V07	0	0	0	0	0	0	0	0	4	3	0	0	0	0	0	5	0	0	0	0
V08	2	0	4	3	0	0	0	0	4	3	2	3	0	0	0	0	5	0	5	4
V09	5	4	5	5	0	3	3	4	0	4	0	0	0	0	0	2	5	3	0	4
V10	4	5	5	5	0	3	0	4	1	0	0	0	0	0	0	4	0	0	0	0
V11	0	0	0	0	3	0	0	4	0	0	0	5	1	1	0	1	0	0	0	5
V12	0	0	5	0	5	0	0	0	0	0	3	0	0	0	0	0	0	0	0	0
V13	2	0	0	0	4	0	0	3	1	4	1	0	0	0	3	2	0	0	0	0
V14	0	0	0	0	2	0	0	0	0	2	0	0	5	0	4	0	0	0	0	0
V15	0	0	0	0	5	0	0	2	0	3	0	0	0	1	0	0	0	0	0	0
V16	0	0	2	0	0	0	5	0	3	2	5	0	4	0	0	0	0	0	0	4
V17	5	5	5	5	0	3	0	5	4	4	0	3	0	0	0	5	0	4	0	5
V18	4	0	5	5	0	3	0	0	5	5	4	0	0	0	0	3	0	0	0	0
V19	5	0	3	0	0	0	0	0	0	3	0	4	5	1	0	0	0	0	0	0
V20	3	2	0	4	2	3	1	2	4	0	5	3	5	4	2	3	2	2	0	0

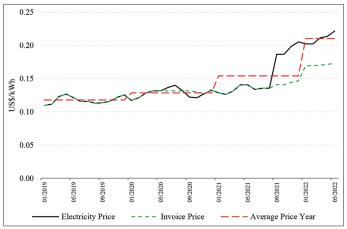


Figure 3: The behavior of the price of electricity in the department of Atlántico

first corresponds to the mechanism where spot energy is traded between generators and marketers. In contrast, the second option is an agreement between two parties where are agreed upon terms such as quantity, price, and electricity delivery conditions. On the other hand, self-generation has been considered since Law 143 of 1994 and Law 1715 of 2014, which favored the connection of On-Grid photovoltaic systems by residential users.

PPAs are the most flexible mechanism for establishing business models. These models have their options to improve if there are changes in the energy market conditions, such as the limits to be regulated and non-regulated users, hourly or intra-hourly prices, implementation of regulations for storage systems, and the same update of the distribution network.

According to international experiences, users can opt for other rate mechanisms established by contracts with energy trading companies, allowing them to change the conventional scheme and achieve security in the face of price volatility.

3.4.3. Preferential rate for users

The Colombian electricity price uses a subsidy and contribution scheme. The economic contribution depends on the socioeconomic stratum, and the amount of subsidized energy depends on the user's geographical location (Guerrero et al., 2021). This system has a financial weight due to the resources allocated to the payment of these subsidies; creating preferential rates based on subsidies is not feasible.

The PPA is a mechanism that can offer preferential rates to users and, in turn, benefit companies in the generation sector. Another mechanism is to use hourly or intra-hourly prices; users will analyze their consumption patterns and evaluate what may be the best strategy to reduce costs. In both options, it is observed that the user has decision-making power, and the responsibility of achieving a better rate falls on him.

These options can impact the restructuring of the energy market, on the scheme of subsidies and contributions, generate awareness of the rational use of energy, and liberalize the electricity market.

3.5. Users and Electrical Vehicles

Colombia currently has the technological updating of electrical networks to form Smart Cities by installing bidirectional meters, P.V. generation systems, and Net-Metering as an integration methodology.

End users are a strategic element because they can enhance their impacts through business models and electricity transactions if there is management in the electricity markets. The latter requires doing a didactic task to show the technical and economic benefits that may exist when participating in the electricity market; and achieve a change of perspective by analyzing generation systems, storage systems, and EVs not as an expense but as an investment that has the potential to generate profits and optimize returns on investment.

The strategies should start to motivate users and the energy market and reduce the price of electricity, either through preferential rates or the implementation of hourly or intra-hour prices. This last option does not require an additional budget but rather an investment in the transmission and distribution network operation. As there are hourly or intra-hourly rates, the different consumers will have the option of managing their demand curve. For the owner of an EV, it could be used as a storage system to purchase and sell electrical energy.

The role of end-users is essential to developing the EV market. According to the results obtained, it should start by organizing the energy model seeking to reduce the costs of electricity, favor the active role of users, and the growing generation and storage systems. Encouraging this first stage will facilitate the growth and management of the other variables.

4. CONCLUSIONS

The EV is an attractive option to reduce CO_2 emissions and oil demand, and strengthen energy security; its implementation requires expanding the electrical infrastructure, generation systems, and electrical energy storage systems. In this research, the end-user is proposed as an ally and strategic element to achieve these objectives.

The work identified and selected twenty variables among the existing interactions between the electrical system, end-users and EV. The variables were classified using the MICMAC method, and variable V03 was identified as the most significant influence.

The greatest incentive for end-users is to participate in purchasing and selling electricity. This incentive will lead to purchasing power generation and storage systems and thus EVs. This result suggests studying energy market business models and strategies to influence electricity prices.

Research suggests that there must be changes in the electricity market to impact the price of electricity. The proposed strategy is to adopt an hourly pricing model to drive power generation and storage system installation and the growth of prosumer users, making it possible to manage demand by moving energy blocks to areas of high demand and low supply. This adoption must be complemented by a regulation on the services of the storage systems and the definition of their remuneration.

REFERENCES

- Agbonaye, O. (2019), Business Models for the Displacement of Oil by Heat Pumps and Energy Storage in Social Housing. Oxford, United Kingdom SN.
- Andrés, P., Antorveza, U., Cabrales, S. (2016), A Methodology for Option Pricing in Electricity Markets Case Study: Colombia. In Instname Universidad de los Andes Uniandes. Available from: http://copa. uniandes.edu.co
- Arat, H. (2015), Optimizing the quantity of diesel fuel injection by using 25HHOCNG gas fuel. Advanced Engineering Forum, 14, 36-45.
- Chen, T.C., Alazzawi, F.J.I., Guerrero, J.W.G., Chetthamrongchai, P., Dorofeev, A., Ismael, A. M., Al Ayub Ahmed, A., Akhmadeev, R., Latipah, A.J., Abu Al-Rejal, H.M.E. (2022), Development of machine learning methods in hybrid energy storage systems in electric vehicles. Mathematical Problems in Engineering, 2022, 3693263.
- Correa-Giraldo, M., Garcia-Rendon, J.J., Perez, A. (2021), Strategic behaviors and transfer of wholesale costs to retail prices in the electricity market: Evidence from Colombia. Energy Economics, 99, 105276.
- CREG 156. (2016), Available from: http://apolo.creg.gov.co/publicac.ns f/1c09d18d2d5ffb5b05256eee00709c02/44c9d56a77a20509052580 a6004f2d03/\$file/d-156-16preciodeescasez.pdf
- Enel, X. (2018), Electrify 2030. Electricity, the Energy Vector of the Future. Enel Foundation and Presented at Cernobbio.
- ENEL. (2019), Electrification, industrial value chains and opportunities for a sustainable future in Europe and Italy. Rome, Italy: ENEL.
- Eras, J.J.C., Morejón, M.B., Gutiérrez, A.S., García, A.P., Ulloa, M.C., Martínez, F.J.R., Rueda-Bayona, J.G. (2019), A look to the electricity generation from non-conventional renewable energy sources in Colombia. International Journal of Energy Economics and Policy, 9(1), 15-25.
- Garnica, J.E.G., Mora, S.B.S., Jaimes, J.F. (2018), Technical and economic feasibility study of implementing a photovoltaic system in a water treatment plant. INGE CUC, 14(1), 41-51.
- Grover, D., Daniels, B. (2017), Social equity issues in the distribution of feed-in tariff policy benefits: A cross sectional analysis from England and Wales using spatial census and policy data. Energy Policy, 106, 255-265.
- Guerrero, J.W.G., Rios, C.J., del Villar, L.M., Carreño, E.G., Turyol, J.B. (2021), Equity and renewable energy: An analysis in residential users in the department of Atlántico-Colombia. International Journal of Energy Economics and Policy, 11(4), 107-112.
- IEA. (2020), Global EV Outlook 2020: Technology Report. In Global EV Outlook 2020: Technology Report.
- IRENA. (2019), Statistics Time Series. s.l. IRENA, Report.
- Iswanto, A.H., Harsono, I., Al Ayub Ahmed, A., Sergeevna, S.E., Krasnikov, S., Zalilov, R., Guerrero, J.W.G., Latipova, L.N., Hachim, S.K. (2022), Optimization of the cooling system of electric vehicle batteries. Fluid Dynamics and Materials Processing, 18(3), 835-850.
- Łapniewska, Z. (2019), Energy, equality and sustainability? European electricity cooperatives from a gender perspective. Energy Research and Social Science, 57, 101247.
- Lekavičius, V., Galinis, A., Miškinis, V. (2019), Long-term economic impacts of energy development scenarios: The role of domestic electricity generation. Applied Energy, 253, 113527.
- Ley 023 de. (2010), Available from: https://vlex.com.co/vid/proyecto-leyca-mara-451383394 [Last accessed on 2021 Sep 05].

- López, A.R., Krumm, A., Schattenhofer, L., Burandt, T., Montoya, F.C., Oberländer, N., Oei, P.Y. (2020), Solar PV generation in Colombia a qualitative and quantitative approach to analyze the potential of solar energy market. Renewable Energy, 148, 1266-1279.
- Madrigal, J.A., Eras, J.J.C., Herrera, H.H., Santos, V.S., Morejón, M.B. (2018), Energy planning for fuel oil saving in an industrial laundry. Ingeniare, 26(1), 86-96.
- Mao, D., Tan, J., Wang, J. (2021), Location planning of PEV fast charging station: An integrated approach under traffic and power grid requirements. IEEE Transactions on Intelligent Transportation Systems, 22(1), 483-492.
- Mersky, A.C., Otros, Y. (2016), Effectiveness of incentives on electric vehicle adoption in Norway. Transportation Research Part D: Transport and Environment, 46, 56-68.
- MinEnergía. (1994), Ley Eléctrica Ley 143 de 1994. MinEnergía.
- MinEnergía. (2020), Movilidad Eléctrica. Available from: https://www. minenergia.gov.co/documents/10192/24090708/22.+MovilidadEl ectrica.pdf
- Ministerio de Minas y Energía. (2019), LEY 1964 11 DE JUL 2019. Ministerio de Minas y Energía.
- Ministerio de Minas y Energía. (2019), Misión y Visión. Ministerio de Minas y Energía.
- Mouli, G.R.C., Bauer, P., Zeman, M. (2016), System design for a solar powered electric vehicle charging station for workplaces. Applied Energy, 168, 434-443.
- Mughal, N., Kashif, M., Arif, A., Guerrero, J.W.G., Nabua, W.C., Niedbała, G. (2021), Dynamic effects of fiscal and monetary policy instruments on environmental pollution in ASEAN. Environmental Science and Pollution Research, 28(46), 65116-65126.
- Obi, M., Bass. (2016), Trends and challenges of grid-connected photovoltaic systems a review. Renewable and Sustainable Energy Reviews, 58, 1082-1094.
- Palomeque, P.A.F. (2011), Plan de Negocios Para una Organización de Servicios de Capacitación en Actualización Tecnológica Automotriz. Cuenca, Ecuador: Universidad del Azuay.
- Pérez, A.M. (2009), Guía del Vehículo Eléctrico. Fundación de La Energía de La Comunidad de Madrid. Conserjería de Economía y Hacienda de La Comunidad de Madrid, Espana. p97-116.
- Poullikkas, A. (2015), Sustainable options for electric vehicle technologies. Renewable and Sustainable Energy Reviews, 41, 1277-1287.
- Resolución 030. (2018), Available from: http://apolo.creg.gov.co/ Publicac.nsf/1c09d18d2d5ffb5b05256eee00709c02/83b41035c2c4 474f05258243005a1191?OpenDocument
- Rocha, C.M.M., Alvarez, J.R.N., Castillo, D.A.D., Domíngue, E.D.F., Hernandez, J.C.B. (2022), Implementation of the hierarchical analytical process in the selection of the best source of renewable energy in the colombian Caribbean Region. International Journal of Energy Economics and Policy, 12(2), 111-119.
- RUNT. (2021), Boletín de Prensa 002 de 2021 Informe RUNT Mercado de Eléctricos en Alza. Available from: https://www.runt.com.co/sites/ default/files/Boletín de Prensa 02 de 2021.pdf
- Sevik, J. (2016), Performance, efficiency and emissions assessment of natural gas direct injection compared to gasoline and natural gas portfuel injection in an automotive engine. SAE International Journal of Engines, 9, 1130-1142.
- Simone, S., Peter, W., Samarthia, T. (2013), Socio-technical inertia: Undestanding the barriers to electric vehicles. Energy Policy, 60, 531-539.
- Sugawara, E., Nikaido, H. (2014), Properties of AdeABC and AdeIJK efflux systems of Acinetobacter baumannii compared with those of the AcrAB-TolC system of *Escherichia coli*. Antimicrobial Agents and Chemotherapy, 58(12), 7250-7257.

Tsili, M., Papathanassiou, S. (2009), A review of grid code technical

requirements for wind farms. IET Renewable Power Generation, 3(3), 308-332.

- UPME. (2016), Smart Grids Colombia Visión 2030 Parte I: Antecedentes y Marco Conceptual del Análisis, Evaluación y Recomendaciones para la Implementación de Redes Inteligentes en Colombia. Available from: http://www1.upme.gov.co/demandaenergetica/smart grids colombia visión 2030/1 parte1 proyecto bid smart grids.pdf
- UPME. (2018), Informe de gestión 2017-2018. Bogóta: UPME.
- Uribe, R.P., Arévalo, H.V. (2017), El Uso del Método MICMAC, Para la Definición de Procesos de Intervención en las Organizaciones. Model of Modernization for Organzational Management.
- Velásquez-Piñas, J.A., Pacheco-Torres, P.J., Calle, O.D.,

Mora-Higuera, L.M., Grimaldo-Guerrero, J.W., Patricia de-la-Ossa-Ruiz, M. (2018), Production and characterization of biodiesel from cotton oil as an alternative energy in substitution of soybean oil. Journal of Engineering Science and Technology Review, 11(6), 1-10.

- XM. (2020), Precio de Bolsa y Escasez. Available from: https://www.xm.com. co/Paginas/Mercado-de-energia/precio-de-bolsa-y-escasez.aspx
- XM. (2021), Capacidad Efectiva por Tipo de Generación. PARATEC Parámetros Técnicos Del SIN. Available from: http://paratec. xm.com.co/paratec/SitePages/generacion.aspx?q=capacidad
- Zafar, R., Mahmood, A., Razzaq, S., Ali, W., Naeem, U., Shehzad, K. (2018), Prosumer based energy management and sharing in smart grid. Renewable and Sustainable Energy Reviews, 82, 1675-1684.