DIGITALES ARCHIV

ZBW – Leibniz-Informationszentrum Wirtschaft ZBW – Leibniz Information Centre for Economics

Idiaro, Taiwo Hussainat; Kayode, Ibikunle Afeez; Olatunbosun, Samuel Oluwatumise et al.

Article

The relationship between entrepreneur orientation and performance

Academic journal of economic studies

Provided in Cooperation with:

Dimitrie Cantemir Christian University, Bucharest

Reference: Idiaro, Taiwo Hussainat/Kayode, Ibikunle Afeez et. al. (2019). The relationship between entrepreneur orientation and performance. In: Academic journal of economic studies 5 (1), S. 31 - 35.

This Version is available at: http://hdl.handle.net/11159/3207

Kontakt/Contact

ZBW – Leibniz-Informationszentrum Wirtschaft/Leibniz Information Centre for Economics Düsternbrooker Weg 120 24105 Kiel (Germany) E-Mail: rights[at]zbw.eu https://www.zbw.eu/

Standard-Nutzungsbedingungen:

Dieses Dokument darf zu eigenen wissenschaftlichen Zwecken und zum Privatgebrauch gespeichert und kopiert werden. Sie dürfen dieses Dokument nicht für öffentliche oder kommerzielle Zwecke vervielfältigen, öffentlich ausstellen, aufführen, vertreiben oder anderweitig nutzen. Sofern für das Dokument eine Open-Content-Lizenz verwendet wurde, so gelten abweichend von diesen Nutzungsbedingungen die in der Lizenz gewährten Nutzungsrechte. Alle auf diesem Vorblatt angegebenen Informationen einschließlich der Rechteinformationen (z.B. Nennung einer Creative Commons Lizenz) wurden automatisch generiert und müssen durch Nutzer:innen vor einer Nachnutzung sorgfältig überprüft werden. Die Lizenzangaben stammen aus Publikationsmetadaten und können Fehler oder Ungenauigkeiten enthalten.

https://savearchive.zbw.eu/termsofuse

Terms of use:

This document may be saved and copied for your personal and scholarly purposes. You are not to copy it for public or commercial purposes, to exhibit the document in public, to perform, distribute or otherwise use the document in public. If the document is made available under a Creative Commons Licence you may exercise further usage rights as specified in the licence. All information provided on this publication cover sheet, including copyright details (e.g. indication of a Creative Commons license), was automatically generated and must be carefully reviewed by users prior to reuse. The license information is derived from publication metadata and may contain errors or inaccuracies.



The Relationship between Entrepreneur Orientation and Performance

Taiwo Hussainat Idiaro¹, Ibikunle Afeez Kayode², Samuel Oluwatumise Olatunbosun³, Bello Taofik Abidemi⁴, Iliyasu Shiyanbade Najeemdeen⁵

- ¹Department of Business Administration, Kaduna State Polythenic
- ²Universiti Utara Malaysia²
- ³Department of General Studies, Newgate College of Health Technology, Minna
- ⁴Department of General Studies, Nilest Zaria, E-mail: taofikabidemi131@gmail.com (Corresponding author)
- ⁵University Terranganu Malaysia

Abstract

The business world is very competitive due to changes that take place in the turbulent environment. For this reason, it is expected for small and medium enterprises to be entrepreneur oriented so has to meet up with the changes that occur in the external environment. The study examined the relationship between entrepreneur orientation and SME performance through a questionnaire and convenient sample technique of 100 managers located in Kaduna state Nigeria. The study utilized smart PLS 3.2 in analyzing the data. The findings of the study show that entrepreneur orientation is positively significant relationship with performance.

Key words

Entrepreneur orientation, SME performance, managers

JEL Codes: L26, L31

© 2019 Published by Dimitrie Cantemir Christian University/Universitara Publishing House.

(This is an open access article under the CC BY-NC license http://creativecommons.org/licenses/by-nc-nd/4.0/)

Received: 21 October 2018 Revised: 20 November 2018 Accepted: 18 December 2018

1. Introduction

Entrepreneur actions contribute to the survival and growth of the firm. One feature that makes successful organization stand out among others is Entrepreneurship. Researchers have acknowledged that entrepreneurship inclined firms contributes to improve growth and market share over competitors (Kuratko *et al.*, 2004). In other words, it is paramount for small and medium enterprises to be innovative, proactive so has to succeed in the competitive environment. The present study is guided by Resource Base view theory (RBV). Resource base view which is sometimes referred to as RBT or RBV is one of the basic theories used in management sciences (Kellermanns *et al.*, 2016; Nyberg *et al.*, 2014). The resource base theory states that capabilities and resources of an organization are sources which they can use in acquiring competitive edge and improved performance (Barney, 1991; Wernerfelt, 1984). Capabilities are used in deploying resources while resources refer to factors that is utilized and owned by organization (Abidemi *et al.*, 2017; Amit and Schoemaker, 1993). Based on the RBV premises resources can be tangible or intangible assets which firms use in implementing strategies with the basic objective to improve effectiveness and efficiency (Barney, 1991). Researchers have also stated that human, physical and firm resources can lead to improved organizational performance and consequently competitive edge (Bello *et al.*, 2018; Jogaratnam, 2017; Lonial and Carter, 2015). Thus, firms that explore entrepreneurial orientation effectively can lead to improved performance and create competitive advantage (Lonial and Carter, 2015).

The objective of the paper is to examine RBV view theory which states that efficient and effective utilization of organizational resources and capabilities leads to improvement in organizational performance (Barney, 1991). The study also adds to the body of knowledge in small and medium enterprises by (1) Utilizing RBV theory in explaining how organizational resources and capabilities affects performance; (2) Organization that are entrepreneur inclined are likely to gain sustained competitive edge and improve performance (Boso *et al.*, 2013; Lechner and Gudmundsson, 2014). However, the findings of the study can help managers of SMES to always be innovative, take risk and be entrepreneur inclined. Enhance managers to be critical when making decisions. The research is of paramount importance to Small and medium enterprises because there are so many small and medium enterprises that compete on a daily basis for customers (Lechner and Gudmundsson, 2014). In the same vein, research as indicated that small and medium enterprises are faced with cut throat competition, low entry barrier (Barney, 1991). It is a well-known fact SMEs face different kind of risks due to the perishable products which most of them offer to prospective customers (Singal, 2015). Similarly, most of these firms are usually managed by the owners/managers. Small and medium enterprises have to strive to achieve competitive edge

through proper coordination of the available resources and capabilities that they possess (Amoah-Mensah, 2013; Lowik *et al.*, 2012).

2. Literature review

With respect to resource base view theory, a firm can achieve competitive advantage by producing resources which is rare, valuable, unique and difficult for rivalry firms to imitate (Barney, 1991). Similarly, researchers have noted that capabilities and resources are not to be combined together so as to achieve competitive edge (Pertusa-Ortega *et al.*, 2010). In other words, organizational capabilities such as entrepreneurial orientation can serve as a source of competitive advantage since it's a capability of a firm, if used efficiently and effectively can lead to improved organizational performance. Similarly, some firms possess key resources and stand a better chance of attaining competitive edge (Bello *et al.*, 2018; Kozlenkova *et al.*, 2014). Small and medium enterprises may find it difficult due to lack of critical resources such as financial and physical resources, which tends to restrict their strategic options (Porter, 1985). Small and medium enterprises may utilize resources differently or may make use of the same resources utilized by larger institutions so as to gain competitive edge and sustained organizational performance (Kellermanns *et al.*, 2016).

2.1. Entrepreneurial orientation

For the past few years, a number of studies have investigated the idea entrepreneur orientation (Rauch *et al.*, 2009; Wales *et al.*, 2013). It is important to note that the concept entrepreneurship is different from entrepreneur orientation. The earlier states what an organization does while the later reflects how an organization operates (Lumpkin and Dess, 2001; Miller, 2011). Entrepreneurship focus on which business to enter into and how can they gain a competitive edge in the new business venture (Richard *et al.*, 2004). While Entrepreneur orientation signifies an organization position which is established by activities and practices of the business (Lumpkin and Dess, 2001; Wales *et al.*, 2013). Similarly, most studies on entrepreneurship used either individual or managerial level as unit of analysis, however, entrepreneurial orientation is primarily concerned with practicing entrepreneurship, which is a process oriented construct (Wiklund, 1999). In other words, entrepreneur orientation focus on how a firm practices entrepreneurship (Miller, 2011; Wales *et al.*, 2013). In the case of small and medium enterprises, entrepreneurship is born out of the character of the manager or owner. If the owner possess entrepreneurial traits, so would his business (Miller, 2011).

Prior research theorized EO as a unidimensional construct with three dimensions which are proactiveness, risk taking and innovativeness (Miller, 1983). Organizations that are entrepreneurial oriented study what happens in the market and respond quickly so as to exploit the gains in the market before competitor's sets in. entrepreneurial firms are usually proactive in offering services/product in the market and they take risk by offering services which have not been offered to the public before by been innovative to anticipate competition (Covin and Slevin, 1989). When innovativess, proactiveness and risk-taking are put together are referred to as organizational capabilities which gives an edge over competitors and translates in to superior performance (Wales *et al.*, 2013; Wiklund, 1999). In a turbulent environment, where products become obsolete quickly, firms that entrepreneurial oriented can benefit from the uncertain environment by looking for opportunities to harness and coming up with new services/products (Rauch *et al.*, 2009; Wiklund and Shepherd, 2005).

Even though a review of literature reveals that EO leads to improvement in organizational performance. some studies revealed a significant positive relationship between entrepreneur orientation and performance (Lumpkin and Dess, 2001; Wiklund and Shepherd, 2005). Whereas some studies reveal a negative and insignificant relationship between EO and performance (Covin *et al.*, 2006; Rauch *et al.*, 2009; Shamsuddin *et al.*, 2012). For instance, Wales (2016) noted that not all EO activities translate into improved performance. Given the inconsistencies in the literature, there is need to further investigate the relationship between entrepreneur orientation and SME performance (Rauch *et al.*, 2009; Wales *et al.*, 2013). In the same vein, there has been call for researchers to investigate the relationship that exist between EO and performance in different context due to varying cultures and different diverse entrepreneur activities, and different industries. Due to divergent argument on the relationship between EO and performance, the present study presents the hypothesis below:

H1: there will be a positive relationship between EO and SME performance.


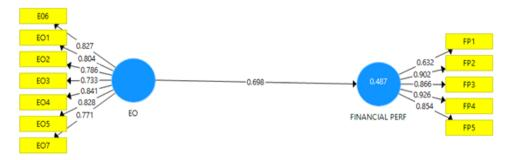


Figure 1. Conceptual Model

3. Methodology of research

3.1. Measurement of variables

In measuring EO, the scale developed by Covin and Slevin (1989) with 9 items was used in assessing EO on a five point Likert scale. In assessing organizational performance, 5 items were utilized based on the scale of Powell (1995). The questionnaires were administered to 100 small and medium managers in Kaduna state Nigeria.



4. Results

4.1. Measurement model

The table below displays the result for the measurement model, from the table; it shows categorically that the standard set in assessing measurement model has been meeting. The composite reliability and Cronbach's Alpha of each latent variable exceeds 0.70 threshold (Hair Jr, 2014; Fornell and Larcker, 1981; Hair *et al.*, 2010). The table further shows that the instrument used in measuring EO and FP are consistent. In the same vein, the value of Average Variance explained is greater than 0.5 (Hair Jr *et al.*, 2016). In ascertaining Average variance 2 items from entrepreneur orientation were deleted.

Table 1. Results summary for the measurement models

	Cronbach's Alpha	rho_A	Composite Reliability	Average Variance Extracted (AVE)		
EO	0.906	0.911	0.925	0.639		
FINANCIAL PERF	0.893	0.907	0.923	0.710		
Cross Loadings						
			EO	FINANCIAL PERF		
E06		0.827		0.608		
E01		0.804		0.618		
E02		0.786		0.518		
E03		0.733		0.443		
E04		0.841		0.468		
EO5		0.828		0.623		
E07		0.771		0.571		
FP1		0.511		0.632		
FP2		0.681		0.902		
FP3		0.481		0.866		
FP4		0.613		0.926		
FP5		0.610		0.854		

4.2. Discriminant Validity and Square Roots of AVE

Discriminant validity is the extent to which a variable differs from other latent variable (Hair Jr *et al.*, 2016). The discriminant validity states the uniqueness of a latent variable and also states if the variable measures what other variables do not capture. In the same vein, Average variance explained should be above 0.50 (Fornell and Larcker, 1981). From the table 2 below, discriminant validity has been ascertained; similarly all the AVES of the latent constructs are above 0.50.

Table 2. Discriminant validity and square roots of average variance extracted Fornell-Larcker Criterion

Latent construct	EO	F PERF
EO	0.799	
FINANCIAL PERF	0.698	0.843

4.3. Results of the Structural Model and Hypotheses Testing

The table 3 below and figure 3 shows the structural model which shows the beta values, P-value and T. value. The table and figure 2 shows the result of bootstrapping of the model.

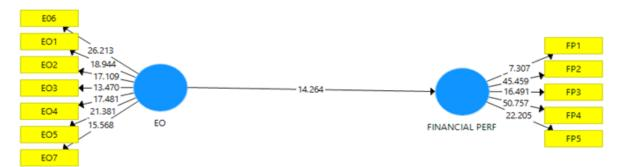


Figure 3: PLS bootstrapping

Hypothesis	Standard Deviation (STDEV)	T Statistics (O/STDEV)	P Values
EO -> FINANCIAL PERF	0.049	14.264	0.000

5. Discussions and Conclusions

The study examined the relationship between EO and SME performance. The findings of the study from PLS 3 show that EO is significantly related to SME performance. The result shows reveals that EO is positive and significantly predictor of SME performance. The findings of the student are in line with other literatures that found a significant relationship between EO and performance (Dai *et al*, 2014; Mahmood and Wahid, 2012; Zhang *et al.*, 2012). The study shows that firms that are entrepreneurial inclined tend to achieve competitive edge and improved organizational performance. The finding is also important to managers since its states that entrepreneurial firms have to be entrepreneur inclined. The study also noted that managers have to be proactive, take risk so as to achieve competitive edge and sustained organizational performance. The findings also contribute to resource base view theory.

References

Abidemi, B. T., Halim, F. B., & Alshuaibi, A. I. (2017). Marketing capabilities and organizational performance: a proposed model on the moderating effect of technological turbulence. *International Journal of Management Research and Reviews*, 7(6), 626.

Amit, R., & Schoemaker, P. J. (1993). Strategic assets and organizational rent. Strategic management journal, 14(1), 33-46.

Amoah-Mensah, A. (2013). Strategic resources and performance of rural SMEs. *International Journal of Business and Social Research*, 3(4), 106-119.

Barney, J. (1991). Firm resources and sustained competitive advantage. *Journal of management*, 17(1), 99-120.

Bello, T. A., Halim, F., & Alshuabi, A. I. (2018). The Relationship Between Market Orientation Dimensions and Performance of Micro Finance Institutions. *Journal of Marketing Management and Consumer Behavior*, 2(3).

Boso, N., Story, V. M., & Cadogan, J. W. (2013). Entrepreneurial orientation, market orientation, network ties, and performance: Study of entrepreneurial firms in a developing economy. *Journal of Business Venturing*, 28(6), 708-727.

Covin, J. G., Green, K. M., & Slevin, D. P. (2006). Strategic process effects on the entrepreneurial orientation–sales growth rate relationship. *Entrepreneurship theory and practice*, *30*(1), 57-81.

Covin, J. G., & Slevin, D. P. (1989). Strategic management of small firms in hostile and benign environments. Strategic management journal, 10(1), 75-87.

Dai, L., Maksimov, V., Gilbert, B. A., & Fernhaber, S. A. (2014). Entrepreneurial orientation and international scope: The differential roles of innovativeness, proactiveness, and risk-taking. *Journal of Business Venturing*, 29(4), 511-524.

F. Hair Jr, J., Sarstedt, M., Hopkins, L., & G. Kuppelwieser, V. (2014). Partial least squares structural equation modeling (PLS-SEM) An emerging tool in business research. *European Business Review*, 26(2), 106-121.

Fornell, C., & Larcker, D. F. (1981). Evaluating structural equation models with unobservable variables and measurement error. *Journal of marketing research*, 39-50.

Hair, J. F., Anderson, R. E., Babin, B. J., & Black, W. C. (2010). *Multivariate data analysis: A global perspective* (Vol. 7): Pearson Upper Saddle River, NJ.

Hair Jr, J. F., Hult, G. T. M., Ringle, C., & Sarstedt, M. (2016). A primer on partial least squares structural equation modeling (PLS-SEM): Sage Publications.

Jogaratnam, G. (2017). The effect of market orientation, entrepreneurial orientation and human capital on positional advantage: Evidence from the restaurant industry. *International Journal of Hospitality Management*, 60, 104-113.

Kellermanns, F., Walter, J., Crook, T. R., Kemmerer, B., & Narayanan, V. (2016). The resource-based view in entrepreneurship: A content-analytical comparison of researchers' and entrepreneurs' views. *Journal of Small Business Management*, 54(1), 26-48.

Kozlenkova, I. V., Samaha, S. A., & Palmatier, R. W. (2014). Resource-based theory in marketing. *Journal of the Academy of Marketing Science*, 42(1), 1-21.

Kuratko, D. F., Hornsby, J. S., & Goldsby, M. G. (2004). Sustaining corporate entrepreneurship: modelling perceived implementation and outcome comparisons at organizational and individual levels. *The International Journal of Entrepreneurship and Innovation*, *5*(2), 77-89.

Lechner, C., & Gudmundsson, S. V. (2014). Entrepreneurial orientation, firm strategy and small firm performance. *International Small Business Journal*, 32(1), 36-60.

Lonial, S. C., & Carter, R. E. (2015). The impact of organizational orientations on medium and small firm performance: A resource-based perspective. *Journal of Small Business Management*, 53(1), 94-113.

Lowik, S., van Rossum, D., Kraaijenbrink, J., & Groen, A. (2012). Strong ties as sources of new knowledge: How small firms innovate through bridging capabilities. *Journal of Small Business Management*, 50(2), 239-256.

Lumpkin, G. T., & Dess, G. G. (2001). Linking two dimensions of entrepreneurial orientation to firm performance: The moderating role of environment and industry life cycle. *Journal of Business Venturing*, 16(5), 429-451.

Mahmood, R., & Wahid, R. A. (2012). Applying corporate entrepreneurship to bank performance in Malaysia. *Journal of Global Entrepreneurship*, 3(1), 68-82.

Miller, D. (1983). The correlates of entrepreneurship in three types of firms. Management science, 29(7), 770-791.

Miller, D. (2011). Miller (1983) revisited: A reflection on EO research and some suggestions for the future. *Entrepreneurship theory and practice*, 35(5), 873-894.

Nyberg, A. J., Moliterno, T. P., Hale Jr, D., & Lepak, D. P. (2014). Resource-based perspectives on unit-level human capital: A review and integration. *Journal of management*, 40(1), 316-346.

Pertusa-Ortega, E. M., Molina-Azorín, J. F., & Claver-Cortés, E. (2010). Competitive strategy, structure and firm performance: A comparison of the resource-based view and the contingency approach. *Management decision*, 48(8), 1282-1303.

Porter, M. E. (1985). Competitive advantage: creating and sustaining superior performance. 1985. New York: FreePress, 43, 214.

Powell, T. C. (1995). Total quality management as competitive advantage: a review and empirical study. *Strategic management journal*, 16(1), 15-37.

Rauch, A., Wiklund, J., Lumpkin, G. T., & Frese, M. (2009). Entrepreneurial orientation and business performance: An assessment of past research and suggestions for the future. *Entrepreneurship theory and practice*, 33(3), 761-787.

Richard, O. C., Barnett, T., Dwyer, S., & Chadwick, K. (2004). Cultural diversity in management, firm performance, and the moderating role of entrepreneurial orientation dimensions. *Academy of management journal*, 47(2), 255-266.

Shamsuddin, S., Othman, J., Shahadan, M. A., & Zakaria, Z. (2012). The dimensions of corporate entrepreneurship and the performance of established organization. *ACRN Journal of Entrepreneurship Perspectives*, 1(2), 111-131.

Singal, M. (2015). How is the hospitality and tourism industry different? An empirical test of some structural characteristics. *International Journal of Hospitality Management*, 47, 116-119.

Wales, W. J., Gupta, V. K., & Mousa, F.-T. (2013). Empirical research on entrepreneurial orientation: An assessment and suggestions for future research. *International Small Business Journal*, 31(4), 357-383.

Wernerfelt, B. (1984). A resource-based view of the firm. Strategic management journal, 5(2), 171-180.

Wiklund, J. (1999). The sustainability of the entrepreneurial orientation—performance relationship. *Entrepreneurship theory and practice*, 24(1), 37-48.

Wiklund, J., & Shepherd, D. (2005). Entrepreneurial orientation and small business performance: a configurational approach. *Journal of Business Venturing*, 20(1), 71-91.

Zhang, X., Ma, X., & Wang, Y. (2012). Entrepreneurial orientation, social capital, and the internationalization of SMEs: Evidence from China. *Thunderbird International Business Review*, *54*(2), 195-210.