# DIGITALES ARCHIV

ZBW – Leibniz-Informationszentrum Wirtschaft ZBW – Leibniz Information Centre for Economics

#### **Periodical Part**

Economic surveys / Fiji Bureau of Statistics. Construction; 2021

Economic surveys / Fiji Bureau of Statistics. Construction

**Provided in Cooperation with:** 

**ZBW OAS** 

Reference: In: Economic surveys / Fiji Bureau of Statistics. Construction Economic surveys / Fiji Bureau of Statistics. Construction; 2021 (2023). https://www.statsfiji.gov.fj/component/advlisting/?view=download&format=raw&fileId=7967.

This Version is available at: http://hdl.handle.net/11159/630005

#### Kontakt/Contact

ZBW – Leibniz-Informationszentrum Wirtschaft/Leibniz Information Centre for Economics Düsternbrooker Weg 120 24105 Kiel (Germany) E-Mail: rights[at]zbw.eu https://www.zbw.eu/

#### Standard-Nutzungsbedingungen:


Dieses Dokument darf zu eigenen wissenschaftlichen Zwecken und zum Privatgebrauch gespeichert und kopiert werden. Sie dürfen dieses Dokument nicht für öffentliche oder kommerzielle Zwecke vervielfältigen, öffentlich ausstellen, aufführen, vertreiben oder anderweitig nutzen. Sofern für das Dokument eine Open-Content-Lizenz verwendet wurde, so gelten abweichend von diesen Nutzungsbedingungen die in der Lizenz gewährten Nutzungsrechte. Alle auf diesem Vorblatt angegebenen Informationen einschließlich der Rechteinformationen (z.B. Nennung einer Creative Commons Lizenz) wurden automatisch generiert und müssen durch Nutzer:innen vor einer Nachnutzung sorgfältig überprüft werden. Die Lizenzangaben stammen aus Publikationsmetadaten und können Fehler oder Ungenauigkeiten enthalten.

https://savearchive.zbw.eu/termsofuse

#### Terms of use:

This document may be saved and copied for your personal and scholarly purposes. You are not to copy it for public or commercial purposes, to exhibit the document in public, to perform, distribute or otherwise use the document in public. If the document is made available under a Creative Commons Licence you may exercise further usage rights as specified in the licence. All information provided on this publication cover sheet, including copyright details (e.g. indication of a Creative Commons license), was automatically generated and must be carefully reviewed by users prior to reuse. The license information is derived from publication metadata and may contain errors or inaccuracies.





# **ECONOMIC SURVEYS**

# CONSTRUCTION 2021

# Published in July by the

Fiji Bureau of Statistics P.O. Box 2221 Government Buildings Suva Fiji

### **REPRODUCTION OF MATERIAL**

Any table or material published in this Report may be reproduced and published without the Fiji Bureau of Statistics' prior approval. However, the source of information should always be identified and acknowledged in all modes of presentation.

#### ISSN 1995-669X

Key title: Economic surveys. Construction...

© Fiji Bureau of Statistics

#### **Enquiries:**

Fiji Bureau of Statistics Modyl Plaza Lot 1 Karsanji Street Vatuwaqa Suva Fiji

P O Box 2221 Government Buildings Suva

Fiji

Telephone: [679] 331 5822
Fax No: [679] 330 3656
E-mail: info@statsfiji.gov.fj
Website: www.statsfiji.gov.fj

#### PREFACE AND ACKNOWLEDGEMENTS

The report provides information on the Construction activities in 2021. The information was gathered from establishments engaged in the Construction activities. These activities include general construction and specialized construction activities for buildings and civil engineering works. It includes new work, repair, additions and alterations, the erection of prefabricated buildings or structures on the site and also construction of a temporary nature and repair of buildings and engineering works, however, excludes information on Construction activities in the informal sector.

The important numbers presented are the macroeconomic aggregates such as Gross Output, Intermediate Consumption, Value Added, Compensation of Employees, Consumption of Fixed Capital and Operating Surplus. These aggregates are combined with similar information on other industries to provide an estimate of Gross Domestic Product, which is a measure of our economy's size. Information made available in this report will allow us to work out the industry's contribution to the economy. Information contained in this report constitutes inputs to a national accounts system which basically provides a quantitative image of the whole economy.

Information on the Construction industry would be useful to a good number of users, for instance the;

- 1) Economist who needs to analyze the supply and demand in the industry.
- 2) Planner who uses the data to forecast the economy's performance.
- 3) Investor who wishes to have a closer look at opportunities available in the Construction industry.

The cooperation of those businesses who supplied the information presented in this report is hereby acknowledged. The Fiji Bureau of Statistics will continue to seek their support as we need to continually provide reliable statistics for evidence based planning. The department would also like to thank the staff who were engaged in the conduct of the survey and the preparation of this report.

Bimlesh Krishna [Mr]

Chief Statistician – Economic Statistics Division

#### **NOTES**

- 1 The interpretation of the symbols used in this report is as follows:
  - 0 Nil return or a figure less than half the given value
- 2 Total values are subject to rounding errors.
- 3 Key to Abbreviations:

BR	Business	Register

CFC Consumption of Fixed Capital

COE Compensation of Employees

FBoS Fiji Bureau of Statistics

FSIC Fiji Standard Industrial Classification

GFCF Gross Fixed Capital Formation

GO Gross Output

IC Intermediate Consumption

OS Operating Surplus

PWD Public Works Department

SAS Statistical Analysis System

VA Value Added

4 VA in the report refers to Gross Value Added.

## **CONTENTS**

			Page No
	Prefa	ce and Acknowledgements	V
	Conte	ents	VII
	List o	f Tables	VIII
1	INTR	ODUCTION	
	1.1	History of Surveys Undertaken	1
	1.2	Need for statistics relating to Construction	1
	1.3	Peculiar features of the Construction industry	1
2	METH	HODOLOGY	
	2.1	Legal Basis	2
	2.2	Coverage and Scope	2
	2.3	Statistical Unit	2
	2.4	The Frame	2
	2.5	Questionnaire Design	2
	2.6	Data Collection and Survey Procedures	3
	2.7	Data Processing	3
	2.8	Reference Period	3
	2.9	Non-responding Enterprises	3
	2.10	Rate-up Factors	3
3	RESU	LTS	
	3.1	The Survey Response	4
	3.2	Legal Status of Enterprise	5
	3.3	Ownership of Enterprise	5
	3.4	Size of Enterprise	6
	3.5	Number of Persons Engaged as at 30 June 2021	6
	3.6	Macroeconomic Aggregates	7
	3.7	Gross Fixed Capital Formation	7
	3.8	Average Value of Work Completed per Enterprise	8
	3.9	Average Compensation of Employees per Paid Employee	8
	3.10	Loan and Advances	8
	3.11	2021 Results Compared with 2020 Results	9

#### **LIST OF TABLES**

Table	1A:	The Survey Response Rate	4
Table	1B:	Responding Enterprise Contribution	4
Table	2:	Legal Status of Enterprise	5
Table	3:	Ownership of Enterprise	5
Table	4:	Size of Enterprise	6
Table	5A:	Number of Persons Engaged	6
Table	5B:	Number of Persons Engaged by Gender	6
Table	6:	Macroeconomic Aggregates	7
Table	e 7:	Gross Fixed Capital Formation	7
Table	8:	Average Value of Work Completed per Enterprise	8
Table	9:	Average Compensation of Employees per Paid Employee	8
Table	10:	Loans and Advances	8
Table	11:	2021 Results Compared with 2020 Results	9
<u>LIST (</u>	OF AP	<u>PENDICES</u>	
I	Con	cepts and Definitions	10
II	Con	nposition of Macroeconomic Aggregates	12
Ш	Buil	ding Permits Issued	28
IV	Con	npletion Certificates Issued	29
V	Qua	rterly Building and Construction – Value of Work Put-in-Place	30
VI	Buil	ding Material Price Index	31
VII	Ma	croeconomic Aggregates 1970 – 2021	32
VIII	Maj	or Events of the industries	33
IX	Gro	ss Output Compared with the Value of Work Put-in-Place	35
Χ	Sam	ple Questionnaire	36

#### 1 INTRODUCTION

#### 1.1 History of Surveys Undertaken

This report contains the results of the Enterprise Survey carried out for Construction for 2021 (refer to 2.2 on Coverage and Scope) together with other relevant information on the construction industry.

Similar surveys done previously were known as the Census of Building and Construction. The first one conducted by the Fiji Bureau of Statistics (FBoS) was carried out as part of the 1968 Census of Industries, which due to disparities revealed with other information then available, was not published. Census of Building and Construction for the first time was done for 1970 as an entity in itself. This was followed by the census conducted for 1971 and then the census conducted for 1973. The census was not conducted for years 1972, 1974 and 1975, but from 1976 it became a regular annual survey.

#### 1.2 Need for statistics relating to Construction

Construction activities account for a substantial proportion of the total economic activity, whether in terms of the sector to the Gross Domestic Product (GDP) or in terms of its share of total employment and Gross Fixed Capital Formation (GFCF).

Statistics on construction are therefore needed for the preparation of national accounts so that a meaningful study of the whole economy can be made. The data can also be used to construct the input-output table that shows the inter-connection of the building and construction industry with other industries. Policy makers, too, require the data for formulating sound economic and social policies that augment capital formation. Finally, the data helps assess the importance and efficiency of the industry and this in turn helps the enterprises engaged in the building and construction industry plan and operate their business effectively.

#### 1.3 Peculiar features of the Construction industry

The construction industry is notoriously volatile and it is also an industry for which it is difficult to get accurate and timely information.

- Construction activity is extremely mobile, the main activity being at a construction site.
- It is highly sensitive to weather.
- A large part of its production is "made to measure" which makes the product differ in type and size with different costs and prices because of differing circumstances at different locations.
- The period of construction is relatively long.
- The activity is carried out by a wide variety of units small and large private enterprises, public sector, own account individuals and other units whose main activities are in other industries.
- Subcontracting is prevalent.
- Many small enterprises go in and out of business with changing economic and seasonal factors.
- The activity involves the creation of fixed assets or the repair and maintenance of fixed assets.

#### 2 METHODOLOGY

#### 2.1 Legal Basis

The survey was conducted under the provisions of the Statistics Act (Cap 71). This Act protects the confidentiality of the information submitted by the establishments and stipulates the completion of the questionnaire as well.

#### 2.2 Coverage and Scope

The 2021 survey covered all enterprises operating in the construction industry defined by the Fiji Standard Industrial Classification (FSIC) 2010 Section F. It is nevertheless possible that some small units not employing regular paid workers may have been omitted due to difficulties in identifying them, but the nature of such units do not affect the overall results in any significant way.

The businesses engaged in the construction industry covered in the survey were general building and special trade contractors e.g. electricians, plumbers, painters, civil engineers, earthmoving contractors etc. (refer to FSIC 2010 for more details). Construction activities undertaken by the Central Government Ministries and Departments e.g. the Public Works Department fell outside the scope of this survey since they fall under the scope of the Survey carried out for the General Government, results of which are contained in the report titled An Economic and Functional Classification of General Government Accounts.

#### 2.3 Statistical Unit

The unit of reporting was the enterprise. In cases where enterprises operated more than one type of business, efforts were made to obtain accounts for each activity. Where this was not feasible, the enterprise was classified according to the type of activity that brought in the most revenue.

#### 2.4 The Frame

The frame utilised to survey the enterprises engaged in the construction activity in 2021 was the list of enterprises maintained by the FBoS. This list is known as the Business Register (BR), which is kept updated on the basis of information supplied to the FBoS by the Fiji Revenue and Customs Service, Registrar of Companies and the City and Town Councils. In 2021, there were 559 establishments recorded compared to 541 establishments surveyed in 2020.

#### 2.5 Questionnaire Design

A common questionnaire was used for both the general building contractors and the special trade contractors. It called for information on the particulars of the enterprise e.g. type of organisation, income, expenditure, stocks and employment. Not all the data collected are published here (refer to Appendix X for Sample Questionnaire).

#### 2.6 Data Collection and Survey Procedures

The questionnaires were emailed and replies were required within a month. Response by the due date was low, therefore personal visits to obtain the questionnaires were made to those enterprises that did not respond in spite of the reminders and to those enterprises that required assistance in filling out the questionnaires.

Once the questionnaires were received in the office, scrutiny and editing of data contained in them followed. Errors and omissions if found, called for more correspondence, telephone calls or personal visits in an attempt to obtain complete and correctly filled up returns, which were then placed in files sorted by activity and passed on for data entry.

On completion of data entry, tables were run, data edited and analysed and reports written.

#### 2.7 Data Processing

Data was processed by FBoS' Economic Statistics Division using Microsoft Excel.

#### 2.8 Reference Period

The enterprises contacted were to submit details for the calendar year 2021. Where the accounting year differed from the calendar year, enterprises were asked to provide information for the accounting year that covered the major part of the calendar year 2021.

#### 2.9 Non-responding Enterprises

Enterprises that did not respond and enterprises that operated during the whole or part of the survey reference period but became untraceable during the survey enumeration period due to closure or removals were taken as non-respondents. To account for the operations of the non-responding enterprises, data was rated-up.

#### 2.10 Rate-up Factors

Data of non-responding enterprises were calculated using rate-up factors. The rate-up factors were derived by first sorting out enterprises into types of business and then grouping these establishments into 6 "number of persons engaged" size groups of 1-4; 5-9; 10-19; 20-49; 50-99 and 100+. Using number of persons engaged in each of this group, simple arithmetic means of Value Added were obtained. These arithmetic means were then multiplied by number of persons engaged in each of the non-responding group to estimate their data. The estimated figures for the non-responding units were then added to the figures of the responding units to arrive at the <u>estimated</u> data of the entire construction industry.

The GFCF too has been estimated for non-response. Generally capital formations in small enterprises, like the ones who have not responded in our inquiry, are low.

Let  $n_{ij}$  be the number of employees in group i of the j establishment of those sampled and let  $g_{ij}$  be its corresponding parameter; i = 1 to 6; j = 1 to s, where s is all sample. Then estimate,

$$G_{(i)} = \underbrace{ \begin{array}{c} \sum\limits_{i=1}^{6} \sum\limits_{j=1}^{k} g_{ij} \\ G_{(i)} = \underbrace{ \\ \sum\limits_{i=1}^{6} \sum\limits_{j=1}^{k} n_{ij} \\ \sum\limits_{i=1}^{6} \sum\limits_{j=1}^{k} n_{ij} \end{array}}_{i=1} \underbrace{ \begin{array}{c} G & k \\ \sum\limits_{i=1}^{k} \sum\limits_{j=1}^{k} n_{ij} \\ \sum\limits_{i=1}^{k} \sum\limits_{j=1}^{k} n_{ij} \end{array} }_{}$$

where k = number responded

I = number not responded (which is s-k)

#### 3 RESULTS

All data contained in this report are in Fiji Dollars and in current prices.

All tables in this report contain data inclusive of estimates for non-response; exceptions are tables 1A, 2 to 5B and 8 to 10 that contain actual survey data.

Results of sub-class [42001/42002] and [43291/43901] have been grouped together in order to protect the confidentiality of the information supplied by businesses.

#### 3.1 The Survey Response

**Table 1A: The Survey Response Rate** 

	FSIC 2010	CLIDVEY	DETLIDAG	DECDONCE
SUB- CLASS	ACTIVITY	SURVEY FRAME	RETURNS RECEIVED	RESPONSE RATE %
41001	Construction of building	218	165	76
42001	Civil engineering			
42002	Other civil engineering project	55	39	71
43101	Demolition and site preparation	40	29	73
43211	Electrical installation	142	110	77
43221	Plumbing, heat and air-conditioning installation	83	60	72
43291	Other construction installation			
43901	Other specialised construction activity	17	13	76
43301	Building completion and finishing	4	3	75
TOTAL		559	419	75

**Table 1B: Responding Enterprise Contribution** 

INDUSTRY	INDUSTRY TOTAL GO OF INDUSTRY		% CONTRIBUTION OF RESPONDING ENTERPRISE TO TOTAL GO
Construction Activity	525,133,698	496,160,955	94

#### 3.2 Legal Status of Enterprise

**Table 2: Legal Status of Enterprise** 

	FSIC 2010								
SUB- CLASS	ACTIVITY	SOLE TRADER	PARTNERSHIP	PRIVATE LIMITED COMPANY	PUBLIC LIMITED COMPANY	NON-PROFIT ORGANISATION	JOINT-VENTURE	OTHERS	TOTAL
41001	Construction of building	62	1	102	0	0	0	0	165
42001	Civil engineering								
42002	Other civil engineering project	11	0	28	0	0	0	0	39
43101	Demolition and site preparation	5	0	24	0	0	0	0	29
43211	Electrical installation	19	0	91	0	0	0	0	110
43221	Plumbing, heat and air-conditioning installation	12	0	48	0	0	0	0	60
43291	Other construction installation								
43901	Other specialised construction activity	0	0	13	0	0	0	0	13
43301	Building completion and finishing	0	0	3	0	0	0	0	3
TOTAL			1	309	0	0	0	0	419

#### 3.3 Ownership of Enterprise

**Table 3: Ownership of Enterprise** 

	FSIC 2010		BRANCH OF AN	SUBSIDIARY OF	
SUB- CLASS	ACTIVITY	FIJI OWNED	OVERSEAS COMPANY	AN OVERSEAS COMPANY	TOTAL
41001	Construction of building	163	1	1	165
42001	Civil engineering				
42002	Other civil engineering project	36	2	1	39
43101	Demolition and site preparation	29	0	0	29
43211	Electrical installation	110	0	0	110
43221	Plumbing, heat and air- conditioning installation	60	0	0	60
43291	Other construction installation				
43901	Other specialised construction activity	13	0	0	13
43301	Building completion and finishing	3	0	0	3
TOTAL		414	3	2	419

#### 3.4 Size of Enterprise

**Table 4: Size of Enterprise** 

	FSIC 2010			NUMBER	OF PERSON	S ENGAGE	D	
SUB- CLASS	ACTIVITY	1-4	5-9	10-19	20-49	50-99	100+	TOTAL
41001	Construction of building	92	20	27	16	4	6	165
42001	Civil engineering							
42002	Other civil engineering project	18	4	4	5	3	5	39
43101	Demolition and site preparation	15	4	6	2	1	1	29
43211	Electrical installation	79	14	7	8	2	0	110
43221	Plumbing, heat and air- conditioning installation	34	10	11	4	1	0	60
43291	Other construction installation							
43901	Other specialised construction activity	8	4	1	0	0	0	13
43301	Building completion and finishing	2	0	1	0	0	0	3
TOTAL		248	56	57	35	11	12	419

## 3.5 Number of Persons Engaged as at 30 June 2021

**Table 5A: Number of Persons Engaged** 

	FSIC 2010	TOTAL WOR	KING WITH PAY	TOTAL WORKING		
SUB- CLASS	ACTIVITY	LOCAL	EXPATRIATE	WORKING PROPRIETORS	UNPAID FAMILY MEMBERS	TOTAL
41001	Construction of building	2,558	121	98	50	2,827
42001	Civil engineering					
42002	Other civil engineering project	1,296	304	22	5	1,627
43101	Demolition and site preparation	392	4	10	1	407
43211	Electrical installation	575	9	38	11	633
43221	Plumbing, heat and air- conditioning installation	462	8	13	4	487
43291	Other construction installation					
43901	Other specialised construction activity	45	0	10	0	55
43301	Building completion and finishing	24	0	2	0	26
TOTAL		5,352	446	193	71	6,062

Table 5B: Number of Persons Engaged by Gender

	FSIC 2010	GENDER					
SUB- CLASS	ACTIVITY	MALE	FEMALE	TOTAL			
41001	Construction of building	2,597	229	2,826			
42001	Civil engineering						
42002	Other civil engineering project	1,572	57	1,629			
43101	Demolition and site preparation	360	47	407			
43211	Electrical installation	596	37	633			
43221	Plumbing, heat and air-conditioning installation	456	30	486			
43291	Other construction installation						
43901	Other specialised construction activity	50	5	55			
43301	Building completion and finishing	25	1	26			
TOTAL		5,656	406	6,062			

#### 3.6 Macroeconomic Aggregates

**Table 6: Macroeconomic Aggregates** 

FSIC							
2010	ACTIVITY	GO	ıc	VA	COE	CFC	os
SUB-						0.0	•
CLASS							
41001	Construction of building	173,001,130	127,644,689	45,356,441	33,505,283	8,798,106	3,053,052
42001	Civil Engineering						
42002	Other civil engineering projects	234,473,902	184,214,720	50,259,182	23,555,349	11,673,326	15,030,507
43101	Demolition and site preparation	35,695,264	25,005,721	10,689,543	5,381,224	5,225,969	82,350
43211	Electrical installation	38,347,628	25,844,013	12,503,615	4,689,821	1,076,908	6,736,886
43221	Plumbing, heat and air- conditioning installation	36,279,309	25,830,795	10,448,514	7,864,145	1,242,194	1,342,175
43291	Other construction installation Other specialised construction	- 5,870,957	3,226,197	2,644,760	620,589	76,601	1,947,570
43901	activity						
43301	Building completion and finishing	1,465,508	1,002,962	462,546	157,473	19,157	285,916
TOTAL		525,133,698	392,769,097	132,364,601	75,773,884	28,112,261	28,478,456

Refer to Appendix II for the composition of the Macroeconomic Aggregates.

#### 3.7 Gross Fixed Capital Formation

**Table 7: Gross Fixed Capital Formation (\$)** 

TYPES OF			F	SIC 2010 SU	B-CLASS			
ASSETS	41001	42001/ 42002	43101	43211	43221	43291/ 43901	43301	TOTAL
Land development and improvement	0	0	0	0	0	0	0	0
Building	208,881	1,186,671	3,194,800	177,727	13,538	0	0	4,781,617
Plant and machinery	1,591,946	1,423,341	8,349	51,191	78,725	11,490	0	3,165,042
Furniture, fixtures and office equipment	243,255	73,122	11,443	6,270	17,631	1,029	0	352,750
ICT Equipment	56,556	1,769	0	7,924	0	0	0	66,249
Transport equipment	863,598	294,186	732,174	564,917	616,539	3,834	-6,315	3,068,933
Research & development	0	0	0	0	0	0	0	0
Valuables	0	0	0	0	0	0	0	0
Others	0	0	0	0	0	0	0	0
TOTAL	2,964,236	2,979,089	3,946,766	808,029	726,433	16,353	-6,315	11,434,591

#### 3.8 Average Value of Work Completed per Enterprise

**Table 8: Average Value of Work Completed per Enterprise** 

FSIC 2010		RESPONDING ENTERPRISES	VALUE OF WORK COMPLETED (as per survey)	AVERAGE VALUE OF WORK COMPLETED PER ENTERPRISE
SUB- CLASS	ACTIVITY	NUMBER	\$	\$
41001	Construction of building	165	155,621,009	943,158
42001	Civil engineering			
42002	Other civil engineering project	39	230,110,624	5,900,272
43101	Demolition and site preparation	29	32,115,202	1,107,421
43211	Electrical installation	110	34,895,519	317,232
43221	Plumbing, heat and air- conditioning installation	60	32,584,075	543,068
43291	Other construction installation			
	Other specialised construction			
43901	activity	13	4,381,502	337,039
43301	Building completion and finishing	3	1,115,577	371,859
TOTAL		419	490,823,508	1,171,416

#### 3.9 Average Compensation of Employees per Paid Employee

**Table 9: Average Compensation of Employees per Paid Employee** 

FSIC 2010		COMPENSATION OF EMPLOYEES (as per survey)	PAID EMPLOYEE (as per survey)	AVERAGE COMPENSATION PER PAID EMPLOYEE
SUB-	ACTIVITY	\$	NUMBER	\$
CLASS				
41001	Construction of building	31,800,301	2,679	11,870
42001	Civil engineering			
42002	Other civil engineering project	23,279,975	1,600	14,550
43101	Demolition and site preparation	4,830,865	396	12,199
43211	Electrical installation	4,300,876	584	7,365
43221	Plumbing, heat and air- conditioning installation	7,136,638	470	15,184
43291	Other construction installation			
	Other specialised construction			
43901	activity	503,397	45	11,187
43301	Building completion and finishing	130,097	24	5,421
TOTAL		71,982,149	5,798	12,415

#### 3.10 Loans and Advances

**Table 10: Loans and Advances** 

FSIC 2010		CLOSING BALANCE		
SUB- CLASS	ACTIVITY	ABROAD	LOCAL	TOTAL
41001	Construction of building	137,636	19,515,865	19,653,501
42001	Civil engineering			
42002	Other civil engineering project	438,591	2,849,421	3,288,012
43101	Demolition and site preparation	0	933,134	933,134
43211	Electrical installation	0	2,331,552	2,331,552
43221	Plumbing, heat and air-conditioning installation	0	2,188,886	2,188,886
43291	Other construction installation			
43901	Other specialised construction activity	0	241,434	241,434
43301	Building completion and finishing	0	641,181	641,181
TOTAL		576,227	28,701,473	29,277,700

#### 3.11 2021 Results Compared with 2020 Results

Table 11: 2021 Results Compared with 2020 Results

	2020		2021		
AGGREGATES	\$	Aggregates expressed as % of GO	\$	Aggregates expressed as % of GO	Percentage change
GO	579,423,497		525,133,698		-9.4
IC	382,437,161	66.0	392,769,097	74.8	2.7
VA	196,986,336	34.0	132,364,601	25.2	-32.8
COE	75,541,791	13.0	75,773,884	14.4	0.3
CFC	26,569,688	4.6	28,112,261	5.4	5.8
os	94,874,857	16.4	28,478,456	5.4	-70.0
GFCF		12,660,728	11,434,591		-9.7
NUMBER OF PERSONS					
ENGAGED		6,056	6,062		0.1

The decrease in VA is mainly due to continuous decrease in turnover, increase in the expenses for the running of the business and less ongoing project works carried out around the country due to COVID- 19 pandemic. There were delays in major projects due to lockdown and lack of materials. The COE recorded slight growth as Companies continued to pay employees to retain them. Payments were also made to employees by Companies to support employees during pandemic.

For supplementary information on the Construction sector reference can be made to Appendix I for the Concepts and Definitions, Appendix II for the Composition of the Macroeconomic Aggregates, Appendix III for the Building Permits Issued, Appendix IV for the Completion Certificates Issued, Appendix V for the Quarterly Building and Construction Value of Work Put-in-Place, Appendix VI for the Building Material Price Index, Appendix VII for the Macroeconomic Aggregates 1970 – 2021, Appendix VIII for Major Events of the Industries, Appendix IX for the Gross Output compared with the Value of Work Put-in-Place and Appendix X for the Sample Questionnaire.

#### **APPENDIX I: CONCEPTS AND DEFINITIONS**

All concepts and definitions used in this report are based upon the recommendations of the United Nations for their world programme on Construction Statistics. The major concepts and definitions and their treatment are briefly explained below.

# Compensation of Employees

Includes payments, whether in cash or in kind, made by the employer during the inquiry period for the work done to all persons included in the count of employees. It includes all cash payments, commissions, bonuses, cost of living allowances and wages paid during periods of vacation and sick leave, contributions in respect of their employee's social security and pension and payments in kind.

#### Consumption of Fixed Capital

In theory this is the value of the current replacement cost of fixed assets used up during the accounting period as a result of normal wear and tear. The consumption of fixed capital shown in this report is derived from the information supplied by the firm. This is expected to conform largely to the requirements of Income Tax Act.

# Employment Size Group

This includes paid employment as well as people engaged.

#### Enterprise

An enterprise is ideally an economic unit which engages under single ownership or control, in one, or predominantly one kind of economic activity but may have different locations

#### Fixed Assets

Fixed assets include the value of all physical assets expected to have a productive life of more than one year and intended for use by the establishment. Included are major additions, alterations and improvements to existing fixed assets that extend their normal economic life or raise their productivity.

#### Foreign Owned

Subsidiary of an overseas company is always considered foreign owned, whereas a branch of an overseas company is only considered foreign owned if 51 percent or more of its equity is held abroad.

#### General Government

This includes the Central Government and the Local Government.

#### Gross Fixed Capital Formation

This is the outlay of the construction industry on new and second-hand durable goods less their sales plus their own account capital construction work done on similar goods.

#### **Gross Output**

Gross output is defined as gross value of all goods and services produced during the accounting period. These include the value of work completed during the year, gross margin on resale goods, the value of capital construction for own account and other income.

# Intermediate Consumption

Intermediate consumption consists of non-durable goods and services, which are used up, in the production process. In principle non-durable goods are those goods, which have an expected lifetime of use of less than one year, or less than the accounting period. Compensation of employees does not form part of

intermediate consumption, but expenditure such as travelling expenses of management personnel are included. Intermediate consumption differs from total purchases of raw materials, fuels etc. by the amount of stock changes of such goods. Valuation of intermediate consumption is at purchasers' value i.e. it is inclusive of all costs incurred by producers in the acquisition of the required goods and services.

#### **Local Owned**

All companies with 51 percent or more of its equity held in Fiji are considered locally owned.

#### Number of Employees

This includes all persons who work in the establishment and receive regular pay and persons working away from the establishment when paid by and under the control of the enterprise. Also included are salaried managers, and directors of incorporated businesses except when paid solely for their attendance at board of directors meetings.

#### Operating Surplus

This is the excess of value added by producers over compensation of employees, consumption of fixed capital and net indirect taxes.

# Payments in kind

This is defined as the net cost to the employer of those goods and services furnished to employees free of charge or at markedly reduced cost that are clearly and primarily of benefit to the employees as consumers. The item includes food, beverages, clothing (except uniforms for civilians as these are not worn off-duty) and lodging etc.

#### **Private Sector**

This includes, other than work done for the General Government, work done on residential buildings, hotels, schools etc owners of which is not the General Government.

#### Statistical Unit

Statistical unit is the Unit for which information is collected.

# Unpaid Family Workers

Unpaid family workers are persons living in the household of any of the proprietors of the owning enterprise and working in the enterprise without regular pay for at least one third of the working time normal to the enterprise.

#### Value Added

Value added is the difference between the gross output and the intermediate consumption. It provides a useful way of measuring without duplication the economic importance of an industry or industrial sector.

# Value of work put-in-place

The value of work put-in-place can be defined as the total value of work completed adjusted for work-in progress (work-in-progress at the end of the period surveyed minus the work-in-progress at the beginning of the period surveyed) for the period being surveyed. The value of work completed is calculated using information on expenditure that an enterprise incurs. The types of expenses include cost of materials, payments made in respect of fuel, electricity and water, transport and wages and salaries paid etc.

#### Working Proprietors

Working proprietors are owners of enterprises who are actively engaged in the work of the enterprise. Excluded are silent or inactive partners.

Construction 2021

# **APPENDIX II: COMPOSITION OF MACROECONOMIC AGGREGATES (\$)**

# 1] 41001 Construction of Buildings

INCOME	
INCOME	
Primary Activity	
Revenue from sales	110 770 165
a] Private sector	112,772,465
b] Public sector	56,272,523
Change in stocks for finished goods	0
Change in stocks for work in progress	137,621
Secondary Activity	
Gross margin	0
Sales revenue	0
Less COGS	0
Opening stock	0
Add purchases	0
Less closing stock	0
Rent & receipts received - building	2,812,967
Subsidies and grants received	0
Receipts from industrial services rendered to others	77,375
Rent & receipts received - plant and machinery	61,115
Rent & receipts received - transport and related equipment	36,134
Rent & receipts received - repairs and maintenance	0
Commissions received	33,555
Own account capital construction	0
Other Income	797,375
Gross Output	173,001,130
Miscellaneous Income	15,363,449
Discount	0
Business insurance claims received	88,092
Casualty insurance claims received	2,160
Profit or loss received from any other business in which you have an interest	1,648,250
Rent received from land	18,956
Interest received	1,054,402
Dividends received	9,497,816
Royalty received	1,303,761
Bad and doubtful debts recovered	1,119,121
Exchange gain	35,036
Training rebates	18,244
Gain on sale of fixed assets	447,790
VAT charged on goods and services provided	129,821
TOTAL INCOME	188,364,579
<u>EXPENDITURE</u>	
Expenditure on materials for use in the business	
Timber	20,666,676
Cement and concrete	20,460,790
Gravel and sand	9,106,401
Blocks	10,835,932
Iron and steel	7,484,707
Electrical ware	3,985,006
Plumbing ware	7,881,087
Paint	2,432,536
Glass	887,052
Others Specify:	3,457,015
Change in stock of material	-3,035,902
Petrol/Automotive diesel oil	2,902,089

Industrial diesel fuel/Heavy fuel oil	443,490
Kerosene	0
Liquid petroleum gas	19,092
Electricity expense	832,095
Water expense	67,197
Repairs and maintenance paid for motor vehicles	1,892,861
Repairs and maintenance paid for building	123,163
Repairs and maintenance paid for machinery and equipment	2,141,663
Cartage and haulage expenses paid to other firms	791,769
Travel expenses – air	906,202
Travel expenses – water	67,417
Travel expenses – land	302,796
Accommodation charges	136,874
Value of contract and commission work done	387,481
Audit and accounting	549,463
Legal fee	284,270
Advertising and promotion etc.	249,547
Bank charges	900,370
Postage	68,927
Telephone and telecommunication	649,666
Office stationery and supplies	289,274
Rent paid for building	7,280,146
Rent paid for plant and machinery	1,472,195
Management and consultation fee	767,454
Business insurance paid	1,734,631
Security services	863,594
Cleaning services	13,893,726
Entertainment expenses	263,333
Payment to subcontractors	1,027,334
All other costs and expenses	2,175,270
Intermediate Input	127,644,689
Miscellaneous Expenditure	14,760,567
Casualty insurance	541,295
Property expense - rent paid for land	178,142
Property expense - interest paid	4,307,041
Property expense - dividend paid	4,027,255
Property expense - royalty	9,027,233
Bad and doubtful debts written off	490,693
Business licences, rates paid to central or local government	249,702
FNU levy	390,099
Exchange losses	890,810
Loss on sale of fixed assets	996,842
VAT paid on supplies of goods and services	2,564,279
Donations  Companyation of Employees	124,409
Compensation of Employees	33,505,283
Wages and salaries paid	31,685,330
FNPF	1,604,715
Payment in kind	215,238
Consumption of fixed capital	8,798,106
TOTAL EXPENDITURE	184,708,645

# 2] 42001 and 42002 Civil Engineering and Other Civil Engineering Project

INCOME	
Primary Activity	
Revenue from sales	
a] Private sector	31,015,136
b] Public sector	203,035,871
Change in stocks for finished goods	0
Change in stocks for work in progress	0
Secondary Activity	
Gross margin	0
Sales revenue	0
Less COGS	0
Opening stock	0
Add purchases	0
Less closing stock	0
Rent & receipts received - building	149,722
Subsidies and grants received	0
Receipts from industrial services rendered to others	0
Rent & receipts received - plant and machinery	161,922
Rent & receipts received - transport and related equipment	9,900
Rent & receipts received - repairs and maintenance	0
Commissions received	0
Own account capital construction	0
Other Income	101,351
Gross Output	234,473,902
Miscellaneous Income	8,042,835
Discount	19
Business insurance claims received	0
Casualty insurance claims received	0
Profit or loss received from any other business in which you have an interest	305,468
Rent received from land	0
Interest received	89,140
Dividends received	0
Royalty received	0
Bad and doubtful debts recovered	1,303,761
Exchange gain	101,382
Training rebates	4,788
Gain on sale of fixed assets	405,334
VAT charged on goods and services provided	5,832,943
TOTAL INCOME	242,516,737
EXPENDITURE	
Expenditure on materials for use in the business	
Timber	8,156,977
Cement and concrete	17,292,872
Gravel and sand	22,256,761
Blocks	9,162,041
Iron and steel	7,951,286
Electrical ware	2,687,840
Plumbing ware	4,882,496
Paint	633,045
Glass	219,208
Others Specify:	10,469,428
Change in stock of material	-875,432
Petrol/Automotive diesel oil	6,243,101
Industrial diesel fuel/Heavy fuel oil	5,975,419
Kerosene	0

Liquid petroleum gas  Electricity expense 596,6  Water expense 88,6  Repairs and maintenance paid for motor vehicles 1,835,7  Repairs and maintenance paid for building 1,207,7  Repairs and maintenance paid for machinery and equipment 3,209,7  Cartage and haulage expenses paid to other firms 8,532,6  Travel expenses – air 1,520,7  Travel expenses – water 581,7  Travel expenses – land 1,129,7  Accommodation charges 332,7  Value of contract and commission work done 103,8  Audit and accounting 159,6  Legal fee 102,9  Advertising and promotion etc. 152,6  Bank charges 1,988,9  Postage
Water expense88,6Repairs and maintenance paid for motor vehicles1,835,7Repairs and maintenance paid for building1,207,7Repairs and maintenance paid for machinery and equipment3,209,7Cartage and haulage expenses paid to other firms8,532,6Travel expenses – air1,520,4Travel expenses – water581,4Travel expenses – land1,129,4Accommodation charges332,9Value of contract and commission work done103,6Audit and accounting159,7Legal fee102,9Advertising and promotion etc.152,6Bank charges1,988,9
Repairs and maintenance paid for motor vehicles  Repairs and maintenance paid for building  Repairs and maintenance paid for machinery and equipment  3,209,7  Cartage and haulage expenses paid to other firms  8,532,6  Travel expenses – air  1,520,7  Travel expenses – water  581,6  Travel expenses – land  Accommodation charges  Value of contract and commission work done  Audit and accounting  Legal fee  Advertising and promotion etc.  Bank charges  1,835,7  1,835,7  1,207,8  1,207,8  1,520,9  1
Repairs and maintenance paid for building  Repairs and maintenance paid for machinery and equipment  3,209,  Cartage and haulage expenses paid to other firms  8,532,0  Travel expenses – air  1,520,4  Travel expenses – water  Travel expenses – land  Accommodation charges  Value of contract and commission work done  Audit and accounting  Legal fee  Advertising and promotion etc.  Bank charges  1,207,2  1,20
Repairs and maintenance paid for machinery and equipment  Cartage and haulage expenses paid to other firms  8,532, Travel expenses – air  1,520, Travel expenses – water  581, Travel expenses – land  1,129, Accommodation charges  Value of contract and commission work done  Audit and accounting  Legal fee  Advertising and promotion etc.  Bank charges  3,209, 1,520, 1,520, 1,520, 1,520, 1,988,
Cartage and haulage expenses paid to other firms  Travel expenses – air  Travel expenses – water  Travel expenses – land  Accommodation charges  Value of contract and commission work done  Audit and accounting  Legal fee  Advertising and promotion etc.  Bank charges  8,532,0  1,520,4  1,520,4  1,129,8  1,129
Travel expenses – air  Travel expenses – water  Travel expenses – land  Accommodation charges  Value of contract and commission work done  Audit and accounting  Legal fee  Advertising and promotion etc.  Bank charges  1,520,4  1
Travel expenses – water  Travel expenses – land  Accommodation charges  Value of contract and commission work done  Audit and accounting  Legal fee  Advertising and promotion etc.  Bank charges  581,4  1,129,8
Travel expenses – land1,129,8Accommodation charges332,1Value of contract and commission work done103,3Audit and accounting159,1Legal fee102,9Advertising and promotion etc.152,3Bank charges1,988,9
Accommodation charges332,5Value of contract and commission work done103,5Audit and accounting159,5Legal fee102,5Advertising and promotion etc.152,5Bank charges1,988,5
Value of contract and commission work done103,3Audit and accounting159,3Legal fee102,5Advertising and promotion etc.152,3Bank charges1,988,5
Audit and accounting 159,2 Legal fee 102,4 Advertising and promotion etc. 152,3 Bank charges 1,988,9
Legal fee102,9Advertising and promotion etc.152,3Bank charges1,988,9
Advertising and promotion etc. 152,3 Bank charges 1,988,9
Bank charges 1,988,9
Telephone and telecommunication 554,
Office stationery and supplies 875,9
Rent paid for building 3,657,
Rent paid for plant and machinery 2,006,3
Management and consultation fee 6,143,:
Business insurance paid 2,337,
Security services 161,
Cleaning services 48,590,7
Entertainment expenses 979,8
Payment to subcontractors 400,7
All other costs and expenses 1,807,
Intermediate Input 184,214,2
Miscellaneous Expenditure 18,898,7
Casualty insurance 677,
Property expense - rent paid for land 689,3
Property expense - interest paid 1,493,8
Property expense - dividend paid 4,408,7
Property expense - royalty 912,9
Bad and doubtful debts written off 783,
Business licences, rates paid to central or local government 472,9
FNU levy 321,
Exchange losses 241,
Loss on sale of fixed assets 444,
VAT paid on supplies of goods and services 8,402,4
Donations 51,5
Compensation of Employees 23,555,3
Wages and salaries paid 21,897,
FNPF 1,523,4
Payment in kind 134,
Consumption of fixed capital 11,673,3
TOTAL EXPENDITURE 238,342,:

\_\_\_\_\_

## 3] 43101 Demolition and Site Preparation

INCOME	
Primary Activity	
Revenue from sales	
	10.205.620
a] Private sector b] Public sector	19,395,639
•	16,116,613
Change in stocks for finished goods	0
Change in stocks for work in progress	0
Secondary Activity	
Gross margin	0
Sales revenue	0
Less COGS	0
Opening stock	0
Add purchases	0
Less closing stock	0
Rent & receipts received - building	155,890
Subsidies and grants received	0
Receipts from industrial services rendered to others	2,907
Rent & receipts received - plant and machinery	0
Rent & receipts received - transport and related equipment	0
Rent & receipts received - repairs and maintenance	0
Commissions received	0
Own account capital construction	0
Other Income	24,215
Gross Output	35,695,264
Miscellaneous Income	970,633
Discount	155,331
Business insurance claims received	0
Casualty insurance claims received	0
Profit or loss received from any other business in which you have an interest	352,153
Rent received from land	0
Interest received	271,918
Dividends received	0
Royalty received	0
Bad and doubtful debts recovered	0
Exchange gain	0
Training rebates	0
Gain on sale of fixed assets	164,513
VAT charged on goods and services provided	26,718
TOTAL INCOME	36,665,897
EXPENDITURE	
Expenditure on materials for use in the business	
Timber	792,846
Cement and concrete	2,188,490
Gravel and sand	3,208,366
Blocks	1,157,255
Iron and steel	1,036,914
Electrical ware	321,277
Plumbing ware	508,937
Paint Paint	36,634
Glass	11,906
Others specify:	1,496,191
Change in stock of material	
Petrol/Automotive diesel oil	-3,135,184
·	1,967,952
Industrial diesel fuel/Heavy fuel oil	2,051,157
Kerosene	0

Liquid petroleum gas	0
Electricity expense	160,339
Water expense	70,748
Repairs and maintenance paid for motor vehicles	1,230,815
Repairs and maintenance paid for building	378,619
Repairs and maintenance paid for machinery and equipment	632,375
Cartage and haulage expenses paid to other firms	121,118
Travel expenses – air	78,696
Travel expenses – water	0
Travel expenses – land	22,916
Accommodation charges	9,731
Value of contract and commission work done	4,374
Audit and accounting	137,646
Legal fee	23,378
Advertising and promotion etc.	109,067
Bank charges	324,415
Postage	269
Telephone and telecommunication	110,596
Office stationery and supplies	90,624
Rent paid for building	639,003
Rent paid for plant and machinery	166,783
Management and consultation fee	511,333
Business insurance paid	329,810
Security services	35,157
Cleaning services	7,616,032
Entertainment expenses	11,495
Payment to subcontractors	27,786
All other costs and expenses	519,855
Intermediate Input	25,005,721
Miscellaneous Expenditure	2,085,344
Casualty insurance	17,643
Property expense - rent paid for land	35,698
Property expense - interest paid	1,578,544
Property expense - dividend paid	0
Property expense - royalty	171,911
Bad and doubtful debts written off	0
Business licences, rates paid to central or local government	32,391
FNU levy	57,312
Exchange losses	0
Loss on sale of fixed assets	5,120
VAT paid on supplies of goods and services	183,638
Donations	3,087
Compensation of Employees	5,381,224
Wages and salaries paid	5,063,070
FNPF	299,706
Payment in kind	18,448
Consumption of fixed capital	5,225,969
TOTAL EXPENDITURE	37,698,258

#### 4] 43211 Electrical Installation

INCOME	
Primary Activity	
Revenue from sales	
a] Private sector	22 957 505
b] Public sector	33,857,505
<u> </u>	4,193,931
Change in stocks for finished goods	0
Change in stocks for work in progress	-34,337
Secondary Activity	_
Gross margin	0
Sales revenue	0
Less COGS	0
Opening stock	0
Add purchases	0
Less closing stock	0
Rent & receipts received - building	81,191
Subsidies and grants received	0
Receipts from industrial services rendered to others	0
Rent & receipts received - plant and machinery	0
Rent & receipts received - transport and related equipment	0
Rent & receipts received - repairs and maintenance	0
Commissions received	0
Own account capital construction	0
Other income	249,338
Gross Output	38,347,628
Miscellaneous Income	412,927
Discount	2,950
Business insurance claims received	13,000
Casualty insurance claims received	0
Profit or loss received from any other business in which you have an interest	12,461
Rent received from land	0
	119,100
Interest received  Dividends received	•
	0
Royalty received  Bad and doubtful debts recovered	0
	0
Exchange gain	192,749
Training rebates	0
Gain on sale of fixed assets	12,687
VAT charged on goods and services provided	59,980
TOTAL INCOME	38,760,555
EXPENDITURE	
Expenditure on materials for use in the business	
Timber	373,289
Cement and concrete	2,602,070
Gravel and sand	1,214,286
Blocks	1,600,125
Iron and steel	2,196,810
Electrical ware	4,115,127
Plumbing ware	3,228,158
Paint	796,776
Glass	258,952
Others specify:	3,593,558
Change in stock of material	-302,644
Petrol/Automotive diesel oil	1
·	428,809
Industrial diesel fuel/Heavy fuel oil	128,646
Kerosene	0

Electricity expense 136,033 Water expense 15,152 Repairs and maintenance paid for motor vehicles 356,946 Repairs and maintenance paid for building 13,054 Repairs and maintenance paid for machinery and equipment 12,119 Cartage and haulage expenses paid to other firms 174,674 Travel expenses – air 220,088 Travel expenses – water 19,788 Travel expenses – land 179,612 Accommodation charges 88,614 Value of contract and commission work done 31,659 Audit and accounting 117,303 Legal fee 53,350 Advertising and promotion etc. 127,142 Bank charges 194,787 Postage 39,012 Telephone and telecommunication 226,333 Office stationery and supplies 141,734 Rent paid for building 725,858 Rent paid for plant and machinery 759,129 Management and consultation fee 31,863 Business insurance paid 441,962 Security services 555,464 Entertainment expenses 849,286 Intermediate Input 525,844,013 Miscellaneous Expenditure 1,725,753 Casualty insurance 9,031	Discord and advantage of the second s	4.067
Water expense   15.152	Liquid petroleum gas	1,867
Repairs and maintenance paid for motor vehicles Repairs and maintenance paid for building Repairs and maintenance paid for machinery and equipment 12,119 Cartage and haulage expenses paid to other firms 17a-e1 expenses – air 17a-e1 expenses – air 17a-e1 expenses – aud 179,612 Accommodation charges 18,614 Accommodation charges 18,615 Accommodation charges 117,303 Advertising and promotion etc. 117,142 Bank charges 194,787 Postage 194,787 Postage 194,787 Rent paid for pluiding 205,333 Office stationery and supplies 114,734 Rent paid for pluiding 125,858 Rent paid for plant and machinery 179,129 Management and consultation fee 131,863 Susiness insurance paid 141,962 Security services 155,464 All other costs and expenses 1849,265 All other costs and expenses 1849,265 All other costs and expenses 1849,265 Property expense - interest paid 194,275 Business insurance 19,031 Miscellaneous Expenditure 1,725,753 Casualty insurance 9,031 Miscellaneous Expenditure 1,725,753 Casualty insurance 9,031 Miscellaneous Expenditure 1,725,753 Cusualty insurance 9,031 Miscellaneous Expenditure 1,725,753 Casualty insurance 9,031 Miscellaneous Expenditure 1,725,753 Cusualty insurance 9,031 Miscellaneous Expenditure 1,725,753 Casualty insurance 1,726,753 Casualty insurance 1,726,753 Casualty insurance 1,726,753 Casualt		
Repairs and maintenance paid for building Repairs and maintenance paid for machinery and equipment 12,113 Cartage and haluage expenses paid to other firms 174,674 Travel expenses – air 19,788 Travel expenses – water 19,788 Repairs and maintenance paid for machinery and equipment 19,7612 Accommodation charges 88,614 Advertising and promotion etc. 127,142 Bank charges 194,787 Postage 39,012 Telephone and telecommunication 10226,333 Office stationery and supplies 114,734 Rent paid for building 125,883 Rent paid for plant and machinery 175,9129 Management and consultation fee 131,863 Business insurance paid 441,902 Security services 155,370 Cleaning services 155,370 Cleaning services 155,370 All other costs and expenses 1849,286 Entertainment expenses 1849,286 Intermediate Input 152,844,013 Miscellaneous Expenditure 19,031 Miscellaneous Expenditure 19,032 Miscellaneous Expenditure 19,031 Miscellaneous Expenditure 19,031 Miscellaneous Expenditure 19,031 Miscellaneous Expenditure 19,032 Miscellaneous Expenditure 19,032 Miscellaneous Expenditure 19,032 Miscellaneous Expenditure 19,033 Miscellaneous Expenditure 19,032 Miscellaneous Expenditure 19,033 Miscellaneous Expenditure 19,032 Miscellaneous Exp		
Repairs and maintenance paid for machinery and equipment 12,119 Cartage and haulage expenses paid to other firms 174,674 Travel expenses - air 220,088 Travel expenses - air 19,788 Travel expenses - land 179,612 Accommodation charges 88,614 Value of contract and commission work done 31,659 Audit and accounting 117,303 Legal fee 93,330 Advertising and promotion etc. 127,142 Bank charges 194,787 Postage 39,012 Telephone and telecommunication 226,333 Office stationery and supplies Rent paid for bluilding 272,588 Rent paid for bluilding 272,588 Rent paid for plant and machinery 38,129 Management and consultation fee 31,863 Business insurance paid 441,962 Security services 15,370 Cleaning services 15,370 All other costs and expenses 34,720 All other costs and expenses 34,720 All other costs and expenses 1,7132 Miscellaneous Expenditure 1,725,753 Casualty insurance 9,031 Miscellaneous Expenditure 1,725,753 Casualty insurance 9,031 Property expense - rent paid for land 9,032 Property expense - interest paid 9,032 Property expense - interest paid 9,031 Property expense - interest paid 9,032 Exchange losses 1,130 Business licences, rates paid to central or local government 1,725,753 Exchange losses 1,130 Compensation of Employees 4,689,821 Wages and salaries paid 4,299,234 FNP Payment in kind 6,038 Consumption of fixed capital		
Cartage and haulage expenses paid to other firms 174,674 Travel expenses – air 220,088 Travel expenses – water 19,788 Travel expenses – band 179,612 Accommodation charges 88,614 Value of contract and commission work done 31,659 Audit and accounting 117,303 Legal fee 53,350 Advertising and promotion etc. 127,142 Bank charges 194,787 Postage 39,012 Telephone and telecommunication 226,333 Office stationery and supplies 141,734 Rent paid for building 725,858 Rent paid for building 8725,858 Eventity services 131,863 Business insurance paid 441,962 Security services 555,406 Cleaning services 555,406 International services 152,844,013 Miscellaneous Expenditure 1,725,753 Casualty insurance 1,725,753 Casualty insurance 1,725,753 Property expense – rent paid for land Property expense – riterest paid Prop		
Travel expenses – air         220,088           Travel expenses – water         19,788           Travel expenses – land         179,612           Accommodation charges         88,614           Value of contract and commission work done         31,659           Audit and accounting         117,303           Legal fee         53,350           Advertising and promotion etc.         127,742           Bank charges         194,787           Postage         39,012           Telephone and telecommunication         226,333           Office stationery and supplies         141,734           Rent paid for building         725,858           Rent paid for plant and machinery         759,129           Management and consultation fee         31,863           Business insurance paid         441,962           Security services         555,404           Cleaning services         555,404           Entertainment expenses         7,132           Payment to subcontractors         34,720           All other costs and expenses         849,286           Intermediate Input         25,844,013           Miscellaneous Expenditure         1,725,753           Casualty insurance         9,031	, , , ,	
Travel expenses – water         19,788           Travel expenses – land         179,612           Accommodation charges         88,614           Value of contract and commission work done         31,659           Audit and accounting         117,303           Legal fee         53,350           Advertising and promotion etc.         127,142           Bank charges         194,787           Postage         39,012           Telephone and telecommunication         226,333           Office stationery and supplies         141,734           Rent paid for building         725,858           Rent paid for plant and machinery         759,129           Management and consultation fee         31,863           Business insurance paid         441,962           Security services         55,370           Cleaning services         555,464           Entertainment expenses         7,132           Payment to subcontractors         34,720           All other costs and expenses         7,132           Miscellaneous Expenditure         1,725,753           Casualty insurance         9,031           Property expense - interest paid         6,285           Property expense - interest paid         10		
Travel expenses – land         179,612           Accommodation charges         88,614           Value of contract and commission work done         31,659           Audit and accounting         117,303           Legal fee         53,350           Advertising and promotion etc.         127,142           Bank charges         194,787           Postage         39,012           Telephone and telecommunication         226,333           Office stationery and supplies         141,733           Rent paid for building         725,858           Rent paid for plant and machinery         759,129           Management and consultation fee         31,863           Business insurance paid         441,962           Security services         55,370           Cleaning services         553,70           Cleaning services         553,70           Cleaning services         7,132           Payment to subcontractors         34,720           All other costs and expenses         849,840           Intermediate Input         25,844,013           Miscellaneous Expenditure         1,725,753           Casualty insurance         9,031           Property expense - interest paid         60,285           <	·	
Accommodation charges         88,614           Value of contract and commission work done         31,659           Audit and accounting         117,303           Legal fee         53,350           Advertising and promotion etc.         127,142           Bank charges         194,787           Postage         39,012           Telephone and telecommunication         226,333           Office stationery and supplies         141,734           Rent paid for building         725,858           Rent paid for plant and machinery         759,129           Management and consultation fee         31,863           Business insurance paid         441,962           Security services         55,370           Cleaning services         555,464           Entertainment expenses         7,132           Payment to subcontractors         34,720           All other costs and expenses         849,286           Intermediate Input         12,284,013           Miscellaneous Expenditure         1,725,753           Casualty insurance         9,031           Property expense - interest paid         6,285           Property expense - interest paid         0           Property expense - interest paid to central or local government <td>·</td> <td></td>	·	
Value of contract and commission work done         31,659           Audit and accounting         117,303           Legal fee         53,350           Advertising and promotion etc.         127,142           Bank charges         194,787           Postage         39,012           Telephone and telecommunication         226,333           Office stationery and supplies         141,734           Rent paid for building         725,858           Rent paid for plant and machinery         759,129           Management and consultation fee         31,863           Business insurance paid         441,962           Security services         55,370           Cleaning services         555,464           Entertainment expenses         7,132           Payment to subcontractors         34,720           All other costs and expenses         849,286           Intermediate Input         25,844,013           Miscellaneous Expenditure         1,725,753           Casualty insurance         9,031           Property expense - rent paid for land         6,285           Property expense - interest paid         810,252           Property expense - interest paid         0           Property expense - royalty         0 <td>·</td> <td></td>	·	
Audit and accounting       117,303         Legal fee       53,350         Advertising and promotion etc.       127,142         Bank charges       194,787         Postage       39,012         Telephone and telecommunication       226,333         Office stationery and supplies       141,734         Rent paid for building       725,858         Rent paid for plant and machinery       759,129         Management and consultation fee       31,863         Business insurance paid       441,962         Security services       55,370         Cleaning services       555,404         Entertainment expenses       7,132         Payment to subcontractors       34,720         All other costs and expenses       849,286         Intermediate Input       25,844,013         Miscellaneous Expenditure       1,725,753         Casualty insurance       9,031         Property expense - rent paid for land       6,285         Property expense - interest paid       810,252         Property expense - interest paid       810,252         Property expense - interest paid occurrial or local government       34,228         Business licences, rates paid to central or local government       34,228	•	
Legal fee         53,350           Advertising and promotion etc.         127,142           Bank charges         194,787           Postage         39,012           Telephone and telecommunication         226,333           Office stationery and supplies         141,734           Rent paid for building         725,858           Rent paid for plant and machinery         759,129           Management and consultation fee         31,863           Business insurance paid         441,962           Security services         55,370           Cleaning services         555,464           Entertainment expenses         7,132           Payment to subcontractors         34,720           All other costs and expenses         849,286           Intermediate Input         25,844,013           Miscellaneous Expenditure         1,725,753           Casualty insurance         9,031           Property expense - rent paid for land         6,285           Property expense - interest paid         810,252           Property expense - interest paid         810,252           Property expense - interest paid occentral or local government         34,228           FNU levy         66,738           Exchange losses         21,		31,659
Advertising and promotion etc.         127,142           Bank charges         194,787           Postage         39,012           Telephone and telecommunication         226,333           Office stationery and supplies         141,734           Rent paid for building         725,858           Rent paid for plant and machinery         759,129           Management and consultation fee         31,863           Business insurance paid         441,962           Security services         55,370           Cleaning services         55,370           Cleaning services         55,370           Entertainment expenses         7,132           Payment to subcontractors         34,720           All other costs and expenses         849,286           Intermediate Input         25,844,013           Miscellaneous Expenditure         1,725,753           Casualty insurance         9,031           Property expense - rent paid for land         6,285           Property expense - rent paid for land         6,285           Property expense - interest paid         0           Property expense - rent paid for land         0           Property expense - rent paid for land         10           Property expense - rent paid for land		
Bank charges 194,787 Postage 39,012 Telephone and telecommunication 226,333 Office stationery and supplies 141,734 Rent paid for building 725,858 Rent paid for plant and machinery 759,129 Management and consultation fee 31,863 Business insurance paid 441,962 Security services 55,370 Cleaning services 555,464 Entertainment expenses 7,132 Payment to subcontractors 34,720 All other costs and expenses 849,286 Intermediate Input 25,844,013 Miscellaneous Expenditure 1,725,753 Casualty insurance 9,031 Property expense - interest paid 810,252 Property expense - interest paid 90 Property expense - royalty 0 Bad and doubtful debts written off 9 Business licences, rates paid to central or local government 34,228 FNU levy 66,738 Exchange losses 21,190 Loss on sale of fixed assets 4,898,211 Wages and salaries paid 9,29,234 FNPF 949ment in kind 441,758 Consumption of fixed capital 1,076,908	Legal fee	53,350
Postage         39,012           Telephone and telecommunication         226,333           Office stationery and supplies         141,734           Rent paid for building         725,858           Rent paid for plant and machinery         759,129           Management and consultation fee         31,863           Business insurance paid         441,962           Security services         55,370           Cleaning services         555,464           Entertainment expenses         7,132           Payment to subcontractors         34,720           All other costs and expenses         849,286           Intermediate Input         25,844,013           Miscellaneous Expenditure         1,725,753           Casualty insurance         9,031           Property expense - rent paid for land         6,285           Property expense - interest paid         810,252           Property expense - dividend paid         0           Property expense - royalty         0           Bad and doubtful debts written off         173,157           Business licences, rates paid to central or local government         34,228           FNU levy         66,738           Exchange losses         21,190           Loss on sale of fixed asse	Advertising and promotion etc.	127,142
Telephone and telecommunication 226,333 Office stationery and supplies 141,734 Rent paid for building 725,858 Rent paid for plant and machinery 759,129 Management and consultation fee 31,863 Business insurance paid 441,962 Security services 55,370 Cleaning services 555,464 Entertainment expenses 7,132 Payment to subcontractors 34,720 All other costs and expenses 849,286 Intermediate Input 25,844,013 Miscellaneous Expenditure 1,725,753 Crosupport expense - rent paid for land 6,285 Property expense - interest paid 810,252 Property expense - dividend paid 0 Property expense - royalty 0 Business licences, rates paid to central or local government 34,228 FNU levy 66,738 Exchange losses 499,276 Donations 26,646 Compensation of Employees 4,689,821 Wages and salaries paid 41,758 Consumption of fixed capital 1,076,908	Bank charges	194,787
Office stationery and supplies 141,734 Rent paid for building 725,858 Rent paid for plant and machinery 759,129 Management and consultation fee 31,863 Business insurance paid 441,962 Security services 55,370 Cleaning services 555,464 Entertainment expenses 7,132 Payment to subcontractors 34,720 All other costs and expenses 849,286 Intermediate Input 25,844,013 Miscellaneous Expenditure 1,725,753 Casualty insurance 9,031 Property expense - rent paid for land 6,285 Property expense - interest paid 810,252 Property expense - dividend paid 0 Property expense - royalty 0 Bad and doubtful debts written off 173,157 Business licences, rates paid to central or local government 34,228 FNU levy 66,738 Exchange losses 21,190 Loss on sale of fixed assets 78,950 VAT paid on supplies of goods and services 499,276 Conations 26,646 Compensation of Employees 4,689,821 Wages and salaries paid 4,299,234 FNPF 344,829 Payment in kind 41,758 Consumption of fixed capital 1,076,908	Postage	39,012
Rent paid for building 725,858 Rent paid for plant and machinery 759,129 Management and consultation fee 31,863 Business insurance paid 441,962 Security services 55,370 Cleaning services 555,464 Entertainment expenses 7,132 Payment to subcontractors 34,720 All other costs and expenses 849,286 Intermediate Input 25,844,013 Miscellaneous Expenditure 1,725,753 Casualty insurance 9,031 Property expense - rent paid for land 6,285 Property expense - interest paid 9,031 Property expense - dividend paid 0,070 Property expense - dividend paid 0,070 Bad and doubtful debts written off 173,157 Business licences, rates paid to central or local government 34,228 Exchange losses 21,190 Loss on sale of fixed assets 78,950 VAT paid on supplies of goods and services 499,276 Donations 26,646 Compensation of Employees 4,689,821 Wages and salaries paid 4,299,234 FNPF 348,829 Payment in kind 41,758 Consumption of fixed capital	Telephone and telecommunication	226,333
Rent paid for plant and machinery Management and consultation fee 31,863 Business insurance paid 441,962 Security services 55,370 Cleaning services 55,3464 Entertainment expenses 7,132 Payment to subcontractors 34,720 All other costs and expenses 849,286 Intermediate Input 25,844,013 Miscellaneous Expenditure 1,725,753 Casualty insurance 9,031 Property expense - rent paid for land 6,285 Property expense - interest paid 810,252 Property expense - dividend paid 0 Property expense - royalty Bad and doubtful debts written off 8173,157 Business licences, rates paid to central or local government 759,129 Loss on sale of fixed assets 78,950 VAT paid on supplies of goods and services 499,276 Donations Consumption of Employees 4,689,821 Wages and salaries paid 4,299,234 FNPF 9ayment in kind 41,758 Consumption of fixed capital	Office stationery and supplies	141,734
Management and consultation fee  Business insurance paid  441,962 Security services  55,370 Cleaning services  55,370 Entertainment expenses  7,132 Payment to subcontractors  All other costs and expenses  Intermediate Input  25,844,013 Miscellaneous Expenditure  1,725,753 Casualty insurance  9,031 Property expense - rent paid for land 6,285 Property expense - interest paid 810,252 Property expense - dividend paid 0 Property expense - royalty Bad and doubtful debts written off 173,157 Business licences, rates paid to central or local government 34,228 FNU levy 56,738 Exchange losses 21,190 Loss on sale of fixed assets 78,950 VAT paid on supplies of goods and services 499,276 Donations 26,646 Compensation of Employees 4,689,821 Wages and salaries paid 4,299,234 FNPF 9ayment in kind 41,758 Consumption of fixed capital	Rent paid for building	725,858
Business insurance paid  Security services  Security services  Cleaning services  55,370  Cleaning services  555,464  Entertainment expenses  7,132  Payment to subcontractors  All other costs and expenses  Intermediate Input  25,844,013  Miscellaneous Expenditure  1,725,753  Casualty insurance  9,031  Property expense - rent paid for land  6,285  Property expense - interest paid  810,252  Property expense - dividend paid  0  Property expense - royalty  Bad and doubtful debts written off  173,157  Business licences, rates paid to central or local government  34,228  FNU levy  66,738  Exchange losses  21,190  Loss on sale of fixed assets  78,950  VAT paid on supplies of goods and services  9aye,276  Compensation of Employees  4689,821  Wages and salaries paid  4,299,234  FNPF  348,829  Payment in kind  41,758  Consumption of fixed capital	Rent paid for plant and machinery	759,129
Security services         55,370           Cleaning services         555,464           Entertainment expenses         7,132           Payment to subcontractors         34,720           All other costs and expenses         849,286           Intermediate Input         25,844,013           Miscellaneous Expenditure         1,725,753           Casualty insurance         9,031           Property expense - rent paid for land         6,285           Property expense - interest paid         810,252           Property expense - dividend paid         0           Property expense - royalty         0           Bad and doubtful debts written off         173,157           Business licences, rates paid to central or local government         34,228           FNU levy         66,738           Exchange losses         21,190           Loss on sale of fixed assets         78,950           VAT paid on supplies of goods and services         499,276           Donations         26,646           Compensation of Employees         4,689,821           Wages and salaries paid         4,299,234           FNPF         348,829           Payment in kind         41,775           Consumption of fixed capital         1,076,90	Management and consultation fee	31,863
Cleaning services         555,464           Entertainment expenses         7,132           Payment to subcontractors         34,720           All other costs and expenses         849,286           Intermediate Input         25,844,013           Miscellaneous Expenditure         1,725,753           Casualty insurance         9,031           Property expense - rent paid for land         6,285           Property expense - interest paid         810,252           Property expense - dividend paid         0           Property expense - royalty         0           Bad and doubtful debts written off         173,157           Business licences, rates paid to central or local government         34,228           FNU levy         66,738           Exchange losses         21,190           Loss on sale of fixed assets         78,950           VAT paid on supplies of goods and services         499,276           Donations         26,646           Compensation of Employees         4,689,821           Wages and salaries paid         4,299,234           FNPF         348,829           Payment in kind         41,758           Consumption of fixed capital         1,076,908	Business insurance paid	441,962
Entertainment expenses 7,132 Payment to subcontractors 34,720 All other costs and expenses 849,286 Intermediate Input 25,844,013 Miscellaneous Expenditure 1,725,753 Casualty insurance 9,031 Property expense - rent paid for land 6,285 Property expense - interest paid 810,252 Property expense - dividend paid 0 Property expense - royalty 0 Bad and doubtful debts written off 173,157 Business licences, rates paid to central or local government 34,228 FNU levy 66,738 Exchange losses 21,190 Loss on sale of fixed assets 78,950 VAT paid on supplies of goods and services 499,276 Donations 26,646 Compensation of Employees 4,689,821 Wages and salaries paid 4,299,234 FNPF 348,829 Payment in kind 41,758 Consumption of fixed capital 1,076,908	Security services	55,370
Payment to subcontractors34,720All other costs and expenses849,286Intermediate Input25,844,013Miscellaneous Expenditure1,725,753Casualty insurance9,031Property expense - rent paid for land6,285Property expense - interest paid810,252Property expense - dividend paid0Property expense - royalty0Bad and doubtful debts written off173,157Business licences, rates paid to central or local government34,228FNU levy66,738Exchange losses21,190Loss on sale of fixed assets78,950VAT paid on supplies of goods and services499,276Donations26,646Compensation of Employees4,689,821Wages and salaries paid4,299,234FNPF348,829Payment in kind41,758Consumption of fixed capital1,076,908	Cleaning services	555,464
Payment to subcontractors34,720All other costs and expenses849,286Intermediate Input25,844,013Miscellaneous Expenditure1,725,753Casualty insurance9,031Property expense - rent paid for land6,285Property expense - interest paid810,252Property expense - dividend paid0Property expense - royalty0Bad and doubtful debts written off173,157Business licences, rates paid to central or local government34,228FNU levy66,738Exchange losses21,190Loss on sale of fixed assets78,950VAT paid on supplies of goods and services499,276Donations26,646Compensation of Employees4,689,821Wages and salaries paid4,299,234FNPF348,829Payment in kind41,758Consumption of fixed capital1,076,908	Entertainment expenses	7,132
Intermediate Input25,844,013Miscellaneous Expenditure1,725,753Casualty insurance9,031Property expense - rent paid for land6,285Property expense - interest paid810,252Property expense - dividend paid0Property expense - royalty0Bad and doubtful debts written off173,157Business licences, rates paid to central or local government34,228FNU levy66,738Exchange losses21,190Loss on sale of fixed assets78,950VAT paid on supplies of goods and services499,276Donations26,646Compensation of Employees4,689,821Wages and salaries paid4,299,234FNPF348,829Payment in kind41,758Consumption of fixed capital1,076,908		34,720
Miscellaneous Expenditure1,725,753Casualty insurance9,031Property expense - rent paid for land6,285Property expense - interest paid810,252Property expense - dividend paid0Property expense - royalty0Bad and doubtful debts written off173,157Business licences, rates paid to central or local government34,228FNU levy66,738Exchange losses21,190Loss on sale of fixed assets78,950VAT paid on supplies of goods and services499,276Donations26,646Compensation of Employees4,689,821Wages and salaries paid4,299,234FNPF348,829Payment in kind41,758Consumption of fixed capital1,076,908	All other costs and expenses	849,286
Casualty insurance9,031Property expense - rent paid for land6,285Property expense - interest paid810,252Property expense - dividend paid0Property expense - royalty0Bad and doubtful debts written off173,157Business licences, rates paid to central or local government34,228FNU levy66,738Exchange losses21,190Loss on sale of fixed assets78,950VAT paid on supplies of goods and services499,276Donations26,646Compensation of Employees4,689,821Wages and salaries paid4,299,234FNPF348,829Payment in kind41,758Consumption of fixed capital1,076,908	Intermediate Input	25,844,013
Property expense - rent paid for land 6,285 Property expense - interest paid 810,252 Property expense - dividend paid 0 Property expense - royalty 0 Bad and doubtful debts written off 173,157 Business licences, rates paid to central or local government 34,228 FNU levy 66,738 Exchange losses 21,190 Loss on sale of fixed assets 78,950 VAT paid on supplies of goods and services 499,276 Donations 26,646 Compensation of Employees 4,689,821 Wages and salaries paid 4,299,234 FNPF 348,829 Payment in kind 41,758 Consumption of fixed capital 1,076,908	Miscellaneous Expenditure	1,725,753
Property expense - interest paid 810,252 Property expense - dividend paid 0 Property expense - royalty 0 Bad and doubtful debts written off 173,157 Business licences, rates paid to central or local government 34,228 FNU levy 66,738 Exchange losses 21,190 Loss on sale of fixed assets 78,950 VAT paid on supplies of goods and services 499,276 Donations 26,646 Compensation of Employees 4,689,821 Wages and salaries paid 4,299,234 FNPF 348,829 Payment in kind 41,758 Consumption of fixed capital 1,076,908	Casualty insurance	9,031
Property expense - dividend paid 0 Property expense - royalty 0 Bad and doubtful debts written off 173,157 Business licences, rates paid to central or local government 34,228 FNU levy 66,738 Exchange losses 21,190 Loss on sale of fixed assets 78,950 VAT paid on supplies of goods and services 499,276 Donations 26,646 Compensation of Employees 4,689,821 Wages and salaries paid 4,299,234 FNPF 348,829 Payment in kind 41,758 Consumption of fixed capital 1,076,908	Property expense - rent paid for land	6,285
Property expense - royalty  Bad and doubtful debts written off  Business licences, rates paid to central or local government  FNU levy  Exchange losses  Loss on sale of fixed assets  VAT paid on supplies of goods and services  Donations  Compensation of Employees  Wages and salaries paid  FNPF  Payment in kind  Consumption of fixed capital  1,076,908	Property expense - interest paid	810,252
Bad and doubtful debts written off  Business licences, rates paid to central or local government  FNU levy  Exchange losses  Loss on sale of fixed assets  VAT paid on supplies of goods and services  Donations  Compensation of Employees  Wages and salaries paid  FNPF  Payment in kind  Consumption of fixed capital  173,157  173,157  173,157  174,228  175,150  176,757  177,157  177	Property expense - dividend paid	0
Business licences, rates paid to central or local government  FNU levy  66,738  Exchange losses  21,190  Loss on sale of fixed assets  78,950  VAT paid on supplies of goods and services  Donations  26,646  Compensation of Employees  Wages and salaries paid  FNPF  Payment in kind  Consumption of fixed capital  34,228  66,738  21,190  499,276  499,276  499,276  50,646  60,738  78,950  499,276  499,276  50,646  60,738  60	Property expense - royalty	0
Business licences, rates paid to central or local government  FNU levy  66,738  Exchange losses  21,190  Loss on sale of fixed assets  78,950  VAT paid on supplies of goods and services  Donations  26,646  Compensation of Employees  Wages and salaries paid  FNPF  Payment in kind  Consumption of fixed capital  34,228  66,738  21,190  499,276  499,276  499,276  50,646  60,738  60,7	Bad and doubtful debts written off	173,157
FNU levy       66,738         Exchange losses       21,190         Loss on sale of fixed assets       78,950         VAT paid on supplies of goods and services       499,276         Donations       26,646         Compensation of Employees       4,689,821         Wages and salaries paid       4,299,234         FNPF       348,829         Payment in kind       41,758         Consumption of fixed capital       1,076,908	Business licences, rates paid to central or local government	
Exchange losses       21,190         Loss on sale of fixed assets       78,950         VAT paid on supplies of goods and services       499,276         Donations       26,646         Compensation of Employees       4,689,821         Wages and salaries paid       4,299,234         FNPF       348,829         Payment in kind       41,758         Consumption of fixed capital       1,076,908	·	
Loss on sale of fixed assets  VAT paid on supplies of goods and services  Donations  Compensation of Employees  Wages and salaries paid  FNPF  Payment in kind  Consumption of fixed capital  78,950  499,276  499,276  4,689,821  4,689,821  4,299,234  50,000  41,758  41,758	Exchange losses	
VAT paid on supplies of goods and services  Donations  26,646  Compensation of Employees  Wages and salaries paid  FNPF  Payment in kind  Consumption of fixed capital  499,276  499,276  499,276  4,689,821  4,299,234  50,000  41,758  1,076,908		
Donations         26,646           Compensation of Employees         4,689,821           Wages and salaries paid         4,299,234           FNPF         348,829           Payment in kind         41,758           Consumption of fixed capital         1,076,908	VAT paid on supplies of goods and services	
Compensation of Employees       4,689,821         Wages and salaries paid       4,299,234         FNPF       348,829         Payment in kind       41,758         Consumption of fixed capital       1,076,908		
Wages and salaries paid       4,299,234         FNPF       348,829         Payment in kind       41,758         Consumption of fixed capital       1,076,908		
FNPF         348,829           Payment in kind         41,758           Consumption of fixed capital         1,076,908		
Payment in kind 41,758 Consumption of fixed capital 1,076,908		
Consumption of fixed capital 1,076,908		
,		

## 5] 43221 Plumbing, Heat and Air-Conditioning Installation

INCOME	
Primary Activity	
Revenue from sales	
a] Private sector	26,977,349
b] Public sector	8,605,713
Change in stocks for finished goods	0,003,713
Change in stocks for work in progress	150,246
Secondary Activity	130,240
Gross margin	0
Sales revenue	0
	0
Less COGS	0
Opening stock	0
Add purchases	0
Less closing stock	0
Rent & Receipts received - building	198,382
Subsidies and grants received	0
Receipts from industrial services rendered to others	0
Rent & Receipts received - plant and machinery	1,083
Rent & Receipts received - transport and related equipment	0
Rent & Receipts received - repairs and maintenance	0
Commissions received	1,265
Own account capital construction	0
Other income	345,271
Gross Output	36,279,309
Miscellaneous Income	153,412
Discount	130
Business insurance claims received	71,993
Casualty insurance claims received	0
Profit or loss received from any other business in which you have an interest	25,254
Rent received from land	0
Interest received	906
Dividends received	0
Royalty received	0
Bad and doubtful debts recovered	0
Exchange gain	12,609
Training rebates	0
Gain on sale of fixed assets	42,520
VAT charged on goods and services provided	0
TOTAL INCOME	36,432,721
TOTAL INCOME	30,432,721
EXPENDITURE	
Expenditure on materials for use in the business	
Timber	370,595
Cement and concrete	2,604,182
Gravel and sand	1,201,930
Blocks	1,602,574
Iron and steel Electrical ware	2,203,539
	560,901
Plumbing ware	6,820,954
Paint	801,287
Glass	260,418
Others Specify:	3,605,791
Change in stock of material	100,391
Petrol/Automotive diesel oil	881,261
Industrial diesel fuel/Heavy fuel oil	104,640
Kerosene	0

Liquid petroleum gas	0
Electricity expense	252,062
Water expense	23,518
Repairs and maintenance paid for motor vehicles	156,185
Repairs and maintenance paid for building	70,983
Repairs and maintenance paid for machinery and equipment	43,811
Cartage and haulage expenses paid to other firms	151,309
Travel expenses – air	120,542
Travel expenses – water	6,752
Travel expenses – land	121,805
Accommodation charges	59,031
Value of contract and commission work done	6,114
Audit and accounting	122,931
Legal fee	45,599
Advertising and promotion etc.	66,134
Bank charges	449,144
	127,890
Postage Telephone and telescommunication	
Telephone and telecommunication	373,600
Office stationery and supplies  Rent paid for building	88,896 883,130
Rent paid for building  Rent paid for plant and machinery	697,384
Management and consultation fee	116,542
Business insurance paid	369,261
Security services	32,781
Cleaning services	63,334
Entertainment expenses	35,094
Payment to subcontractors	45,889
All other costs and expenses	182,611
Intermediate Input  Misselleneous Evnenditure	25,830,795
Miscellaneous Expenditure Casualty insurance	1,258,094
•	78,739
Property expense - rent paid for land	88,215
Property expense - interest paid	588,667
Property expense - dividend paid	0
Property expense - royalty	0
Bad and doubtful debts written off	65,875
Business licences, rates paid to central or local government	54,538
FNU levy	97,277
Exchange losses	48,684
Loss on sale of fixed assets	30,473
VAT paid on supplies of goods and services	155,131
Donations	50,495
Compensation of Employees	7,864,145
Wages and salaries paid	7,366,618
FNPF	448,453
Payment in kind	49,074
Consumption of fixed capital	1,242,194
TOTAL EXPENDITURE	36,195,228

# 6] 43291 and 43901 Other Construction Installation and Other Specialised Construction Activity

INCOME Primary Activity  Revenue from sales a] Private Sector b] Public sector Change in stocks for finished goods Change in stocks for work in progress Secondary Activity Gross margin Sales revenue Less COGS Opening stock Add purchases Less closing stock Rent & Receipts received - building Subsidies and grants received Receipts from industrial services rendered to others Rent & Receipts received - plant and machinery Rent & Receipts received - transport and related equipment	3,086,170 2,737,598 0 0 0 0 0 0 0 0 0
Revenue from sales  a] Private Sector  b] Public sector  Change in stocks for finished goods  Change in stocks for work in progress  Secondary Activity  Gross margin  Sales revenue  Less COGS  Opening stock  Add purchases  Less closing stock  Rent & Receipts received - building  Subsidies and grants received  Receipts from industrial services rendered to others  Rent & Receipts received - plant and machinery  Rent & Receipts received - transport and related equipment	2,737,598 0 0 0 0 0 0 0 0 0 0
a] Private Sector b] Public sector Change in stocks for finished goods Change in stocks for work in progress  Secondary Activity Gross margin Sales revenue Less COGS Opening stock Add purchases Less closing stock Rent & Receipts received - building Subsidies and grants received Receipts from industrial services rendered to others Rent & Receipts received - plant and machinery Rent & Receipts received - transport and related equipment	2,737,598 0 0 0 0 0 0 0 0 0 0
b) Public sector  Change in stocks for finished goods  Change in stocks for work in progress  Secondary Activity  Gross margin  Sales revenue  Less COGS  Opening stock  Add purchases  Less closing stock  Rent & Receipts received - building  Subsidies and grants received  Receipts from industrial services rendered to others  Rent & Receipts received - plant and machinery  Rent & Receipts received - transport and related equipment	2,737,598 0 0 0 0 0 0 0 0 0 0
Change in stocks for finished goods Change in stocks for work in progress  Secondary Activity Gross margin Sales revenue Less COGS Opening stock Add purchases Less closing stock Rent & Receipts received - building Subsidies and grants received Receipts from industrial services rendered to others Rent & Receipts received - plant and machinery Rent & Receipts received - transport and related equipment	0 0 0 0 0 0 0 0
Change in stocks for work in progress  Secondary Activity  Gross margin  Sales revenue  Less COGS  Opening stock  Add purchases  Less closing stock  Rent & Receipts received - building  Subsidies and grants received  Receipts from industrial services rendered to others  Rent & Receipts received - plant and machinery  Rent & Receipts received - transport and related equipment	0 0 0 0 0 0
Secondary Activity Gross margin Sales revenue Less COGS Opening stock Add purchases Less closing stock Rent & Receipts received - building Subsidies and grants received Receipts from industrial services rendered to others Rent & Receipts received - plant and machinery Rent & Receipts received - transport and related equipment	0 0 0 0 0 0
Gross margin Sales revenue Less COGS Opening stock Add purchases Less closing stock Rent & Receipts received - building Subsidies and grants received Receipts from industrial services rendered to others Rent & Receipts received - plant and machinery Rent & Receipts received - transport and related equipment	0 0 0 0 0
Sales revenue  Less COGS  Opening stock  Add purchases  Less closing stock  Rent & Receipts received - building  Subsidies and grants received  Receipts from industrial services rendered to others  Rent & Receipts received - plant and machinery  Rent & Receipts received - transport and related equipment	0 0 0 0 0
Less COGS Opening stock Add purchases Less closing stock Rent & Receipts received - building Subsidies and grants received Receipts from industrial services rendered to others Rent & Receipts received - plant and machinery Rent & Receipts received - transport and related equipment	0 0 0 0
Opening stock Add purchases Less closing stock Rent & Receipts received - building Subsidies and grants received Receipts from industrial services rendered to others Rent & Receipts received - plant and machinery Rent & Receipts received - transport and related equipment	0 0 0
Add purchases  Less closing stock  Rent & Receipts received - building  Subsidies and grants received  Receipts from industrial services rendered to others  Rent & Receipts received - plant and machinery  Rent & Receipts received - transport and related equipment	0 0 0
Less closing stock Rent & Receipts received - building Subsidies and grants received Receipts from industrial services rendered to others Rent & Receipts received - plant and machinery Rent & Receipts received - transport and related equipment	0
Rent & Receipts received - building Subsidies and grants received Receipts from industrial services rendered to others Rent & Receipts received - plant and machinery Rent & Receipts received - transport and related equipment	0
Subsidies and grants received  Receipts from industrial services rendered to others  Rent & Receipts received - plant and machinery  Rent & Receipts received - transport and related equipment	
Receipts from industrial services rendered to others  Rent & Receipts received - plant and machinery  Rent & Receipts received - transport and related equipment	
Rent & Receipts received - plant and machinery  Rent & Receipts received - transport and related equipment	
Rent & Receipts received - transport and related equipment	0
	0
Don't O Descripto accepted accepted and acciptorate	0
Rent & Receipts received - repairs and maintenance	0
Commissions received	0
Own account capital construction	0
Other income	47,189
Gross Output	5,870,957
Miscellaneous Income	102,698
Discount	0
Business insurance claims received	0
Casualty insurance claims received	0
Profit or loss received from any other business in which you have an interest	16,257
Rent received from land	0
Interest received	78,084
Dividends received	0
Royalty received	0
Bad and doubtful debts recovered	0
Exchange gain	0
Training rebates	0
Gain on sale of fixed assets	8,357
VAT charged on goods and services provided	0
TOTAL INCOME	5,973,655
<u>EXPENDITURE</u>	
Expenditure on materials for use in the business	
Timber	30,558
Cement and concrete	214,732
Gravel and sand	99,107
Blocks	132,143
Iron and steel	181,696
Electrical ware	46,250
Plumbing ware	562,432
Paint	66,071
Glass	21,474
Others Specify:	297,321
Change in stock of material	- 30,960
Petrol/Automotive diesel oil	179,606
Industrial diesel fuel/Heavy fuel oil	25,487
Kerosene	0

Limited as Analysis and	
Liquid petroleum gas	0
Electricity expense	24,350
Water expense	3,827
Repairs and maintenance paid for motor vehicles	71,744
Repairs and maintenance paid for building	0
Repairs and maintenance paid for machinery and equipment	768
Cartage and haulage expenses paid to other firms	28,333
Travel expenses – air	61,339
Travel expenses – water	0
Travel expenses – land	33,737
Accommodation charges	24,154
Value of contract and commission work done	4,768
Audit and accounting	70,286
Legal fee	9,017
Advertising and promotion etc.	14,331
Bank charges	57,356
Postage	32,198
Telephone and telecommunication	62,750
Office stationery and supplies	32,241
Rent paid for building	495,367
Rent paid for plant and machinery	196,398
Management and consultation fee	29,273
Business insurance paid	90,171
Security services	4,443
Cleaning services	0
Entertainment expenses	1,350
Payment to subcontractors	2,148
All other costs and expenses	49,931
Intermediate Input	3,226,197
Miscellaneous Expenditure	204,477
Casualty insurance	3,245
Property expense - rent paid for land	0
Property expense - interest paid	129,481
Property expense - dividend paid	0
Property expense - royalty	0
Bad and doubtful debts written off	0
Business licences, rates paid to central or local government	6,684
FNU levy	13,700
Exchange losses	0
Loss on sale of fixed assets	0
VAT paid on supplies of goods and services	47,119
Donations	4,248
Compensation of Employees	620,589
Wages and salaries paid	561,177
FNPF	57,496
Payment in kind	1,916
Consumption of fixed capital	76,601
TOTAL EXPENDITURE	4,127,864

# 7] 43301 Building Completion and Finishing

INCOME	
Primary Activity	
Revenue from sales	
a] Private sector	1,465,508
b] Public sector	0
Change in stocks for finished goods	0
Change in stocks for work in progress	0
Secondary Activity	
Gross margin	0
Sales revenue	0
Less COGS	0
Opening stock	0
Add purchases	0
Less closing stock	0
Rent & Receipts received - building	0
Subsidies and grants received	0
Receipts from industrial services rendered to others	0
'	
Rent & Receipts received - plant and machinery  Rent & Receipts received - transport and related equipment	0
Rent & Receipts received - repairs and maintenance  Commissions received	0
	0
Own account capital construction	0
Other Income	1 465 500
Gross Output	1,465,508
Miscellaneous Income	0
Discount	0
Business insurance claims received	0
Casualty insurance claims received	0
Profit or loss received from any other business in which you have an interest	0
Rent received from land	0
Interest received	0
Dividends received	0
Royalty received	0
Bad and doubtful debts recovered	0
Exchange gain	0
Training rebates	0
Gain on sale of fixed assets	0
VAT charged on goods and services provided	0
TOTAL INCOME	1,465,508
<u>EXPENDITURE</u>	
Expenditure on materials for use in the business	
Timber	10,488
Cement and concrete	73,703
Gravel and sand	34,017
Blocks	45,355
Iron and steel	62,364
Electrical ware	15,874
Plumbing ware	193,044
Paint	22,678
Glass	7,370
Others specify:	102,050
Change in stock of material	66,000
Petrol/Automotive diesel oil	26,727
Industrial diesel fuel/Heavy fuel oil	10,992
Kerosene	0

Liquid petroleum gas	0
Electricity expense	15,073
Water expense	1,792
Repairs and maintenance paid for motor vehicles	7,500
Repairs and maintenance paid for building	30,660
Repairs and maintenance paid for machinery and equipment	2,845
Cartage and haulage expenses paid to other firms	4,550
Travel expenses – air	0
Travel expenses – water	0
Travel expenses – land	11,452
Accommodation charges	2,852
Value of contract and commission work done	2,109
Audit and accounting	9,290
Legal fee	0
Advertising and promotion etc.	5,971
Bank charges	72,926
Postage	1,620
Telephone and telecommunication	13,004
Office stationery and supplies	7,517
Rent paid for building	78,750
Rent paid for building  Rent paid for plant and machinery	7,000
Management and consultation fee	5,876
Business insurance paid	8,400
Security services	12,450
•	12,430
Cleaning services Entertainment expenses	11,335
	·
Payment to subcontractors  All other costs and expenses	4,145 15,183
Intermediate Input	1,002,962
Miscellaneous Expenditure	8,552
Casualty insurance	0
Property expense - rent paid for land	287
Property expense - interest paid	2,568
Property expense - dividend paid	0
Property expense - royalty	0
Bad and doubtful debts written off	<del>-</del>
	1,232 928
Business licences, rates paid to central or local government	
FNU levy	2,499
Exchange losses  Loss on sale of fixed assets	560
	478
VAT paid on supplies of goods and services	0
Donations  Composition of Employees	0
Compensation of Employees	157,473
Wages and salaries paid	149,385
FNPF	8,088
Payment in kind	0
Consumption of fixed capital	19,157
TOTAL EXPENDITURE	1,188,144

#### 8] Summary

INCOME	
Primary Activity	
Revenue from sales	
al Private sector	228,569,772
b] Public sector	290,962,249
Change in stocks for finished goods	230,302,249
Change in stocks for work in progress	253,530
Secondary Activity	253,530
Gross margin	0
Sales revenue	0
Less COGS	0
Opening stock	0
Add purchases	0
Less closing stock	0
Rent & Receipts received - building	3,398,152
Subsidies and grants received	0
Receipts from industrial services rendered to others	80,282
Rent & Receipts received - plant and machinery	224,120
Rent & Receipts received - transport and related equipment	46,034
Rent & Receipts received - repairs and maintenance	0
Commissions received	34,820
Own account capital construction	0 1,020
Other Income	1,564,739
Gross Output	525,133,698
Miscellaneous Income	25,045,954
Discount	158,430
Business insurance claims received	173,085
Casualty insurance claims received	2,160
Profit or loss received from any other business in which you have an interest	2,359,843
Rent received from land	18,956
Interest received	1,613,550
Dividends received	9,497,816
Royalty received	1,303,761
Bad and doubtful debts recovered	2,422,882
Exchange gain	341,776
Training rebates	23,032
Gain on sale of fixed assets	1,081,201
VAT charged on goods and services provided	6,049,462
TOTAL INCOME	550,179,652
EXPENDITURE	
Expenditure on materials for use in the business	
Timber	30,401,429
Cement and concrete	45,436,839
Gravel and sand	37,120,868
Blocks	24,535,425
Iron and steel	21,117,316
Electrical ware	11,732,275
Plumbing ware	24,077,108
Paint	4,789,027
Glass	1,666,380
	=,000,000
Others specify:	23,021,354
Others specify:	
	23,021,354
Others specify: Change in stock of material	23,021,354 -7,213,731

Liquid petroleum gas	20,959
Electricity expense	2,016,813
Water expense	270,865
Repairs and maintenance paid for motor vehicles	5,551,177
Repairs and maintenance paid for building	1,823,679
Repairs and maintenance paid for machinery and equipment	6,043,352
Cartage and haulage expenses paid to other firms	9,803,770
Travel expenses – air	2,907,321
Travel expenses – water	675,421
Travel expenses – land	1,802,126
Accommodation charges	653,791
Value of contract and commission work done	539,876
Audit and accounting	1,166,102
Legal fee	518,166
Advertising and promotion etc.	724,550
Bank charges	3,987,963
Postage	374,899
Telephone and telecommunication	1,990,590
Office stationery and supplies	1,526,272
Rent paid for building	13,759,416
Rent paid for plant and machinery	5,305,001
Management and consultation fee	7,605,511
Business insurance paid	5,311,936
Security services	1,165,465
Cleaning services	70,718,817
Entertainment expenses	1,309,573
Payment to subcontractors	1,542,234
All other costs and expenses	5,599,786
Intermediate Input	392,769,097
Miscellaneous Expenditure	38,941,557
Casualty insurance	1,327,225
Property expense - rent paid for land	997,981
Property expense - interest paid	8,910,403
Property expense - dividend paid	8,435,468
Property expense - royalty	1,084,906
Bad and doubtful debts written off	1,514,534
Business licences, rates paid to central or local government	851,463
FNU levy	948,745
Exchange losses	1,202,712
Loss on sale of fixed assets	1,555,868
VAT paid on supplies of goods and services	11,851,867
Donations	260,385
Compensation of Employees	75,773,884
Wages and salaries paid	71,021,984
FNPF	4,290,703
Payment in kind	461,197
Consumption of fixed capital	28,112,261
TOTAL EXPENDITURE	535,596,799

\_\_\_\_\_

## **APPENDIX III: BUILDING PERMITS ISSUED**

		P	rivate D	wellings			Other Buildings					All Works				
Period	N	lew Buildings			Addition	s		New Building	gs		Addition	s	Altera Repair Miscella		Gra	nd Total
	No.	Value	Are a	No.	Value	Area	No.	Value	Area	No.	Value	Area	No.	Value	No.	Value
		\$000	000 SqM		\$000	000 SqM		\$000	000 SqM		\$000	000 SqM		\$000		\$000
1973	1,383	11,259	106	366	1,520	17	378	14,392	115	99	1,446	14	584	1,270	2,810	29,887
1974	1,332	9,799	109	339	1,403	18	435	16,270	95	119	2,420	24	593	2,566	2,818	32,458
1975	1,231	11,567	94	311	2,009	27	311	7,844	71	89	2,107	16	622	2,641	2,564	26,168
1976	1,335	9,730	104	413	1,513	20	387	6,064	46	120	1,507	11	528	2,565	2,783	21,379
1977	1,525	14,377	114	454	1,905	23	456	10,167	89	169	2,834	20	673	2,228	3,277	31,511
1978	2,081	24,672	169	678	3,197	36	546	19,851	185	168	7,078	20	747	2,952	4,220	57,750
1979	1,631	23,162	150	652	3,321	37	403	12,656	79	151	2,876	20	929	3,947	3,766	45,962
1980	1,933	23,753	164	617	3,751	40	315	14,082	81	115	2,571	16	1,138	4,325	4,118	48,482
1981	1,955	24,131	158	696	4,743	48	245	12,765	66	121	4,862	36	1,052	3,861	4,069	50,362
1982	1,654	24,659	142	573	3,718	38	170	34,672	42	107	3,422	18	1,343	12,798	3,847	79,269
1983	1,537	25,237	155	510	4,496	36	220	10,588	71	132	4,510	20	1009	8,040	3,408	52,871
1984	1,718	31,186	171	483	3,962	24	222	23,080	84	126	4,304	21	1125	6,083	3,674	68,615
1985 1986	1,772 1,494	32,347 26,780	176 149	491 430	4,076 3,366	30 23	227	18,136 16,408	73 79	96 92	3,121 5,346	16 22	979 889	7,944 8,884	3,565 3,116	65,624 60,784
1987	897	14,711	90	264	2,021	16	133	12,612	39	65	2,226	10	541	3,712	1,900	35,282
1988	449	5,836	35	188	1,267	8	75	4,102	17	67	6,978	16	391	3,190	1,170	21,373
1989	545	8,099	44	211	1,694	11	155	32,237	84	118	3,738	19	523	9,095	1,552	54,863
1990	700	12,942	60	222	2,065	11	189	95,051	69	102	5,929	19	594	5,410	1,807	121,397
1991	880	25,129	90	269	3,636	15	185	17,866	65	71	3,480	12	631	9,021	2,036	59,132
1992	1,135	43,380	136	383	5,744	21	228	29,912	78	103	5,392	21	775	10,400	2,624	94,828
1993	1,390	53,070	150	438	13,117	32	155	36,858	78	89	6,820	24	684	10,388	2,756	120,253
1994	1,348	50,313	147	414	9,094	28	173	57,841	103	99	8,777	22	733	7,787	2,767	133,812
1995	1,150	44,637	123	388	8,346	27	156	41,659	89	104	12,899	30	789	9,398	2,587	116,939
1996	1,178	38,800	108	307	6,273	19	132	42,654	79	96	8,810	21	644	12,229	2,357	108,766
1997	945	30,254	92	360	2,653	20	193	41,159	101	99	7,613	18	742	12,180	2,339	93,859
1998	1,053	35,115	100	351	6,275	19	160	107,799	121	83	5,571	15	742	12,193	2,389	166,953
1999	834	32,679	90	321	7,247	17	156	55,303	110	97	13,335	23	678	14,370	2,086	122,934
2000	599	24,704	62	244	6,637	16	101	37,551	29	87	4,863	12	425	9,451	1,456	83,206
2001	533	19,110	56	223	4,184	12	97	15,252	48	79	4,499	11	517	19,721	1,449	62,766
2002	693	27,581	86	340	6,199	17	185	93,451	59	124	6,233	13	523	34,879	1,865	168,343
2003	655 695	38,117 58,999	87 124	346 410	8,901 12,271	20 31	143	78,372	90 70	132	16,035	20 25	562 508	15,674 19,551	1,838 1,891	161,574 185,228
2004	710	52,515	122	372	10,869	30	153	57,442	90	90	8,661	18	520	13,448	1,845	142,935
2006	741	63,323	128	353	12,023	37	200	257,984	100	106	13,739	30	453	11,908	1,853	358,977
2007	491	41,340	90	217	7,711	20	109	74,697	115	50	12,225	23	497	15,305	1,364	151,278
2008	442	27,768	55	208	8,294	13	76	22,417	27	50	8,003	12	416	17,214	1,192	83,696
2009	355	23,715	48	180	6,912	18	112	37,258	46	69	9,781	14	403	24,240	1,119	101,906
2010	352	26,073	52	220	9,111	21	112	137,642*	72	112	10,783	19	414	20,191	1,210	203,800
2011	366	30,837	59	274	11,909	26	140	96,165	69	112	13,504	22	432	13,726	1,324	166,141
2012	373	34,715	62	270	18,852	28	146	411,628	87	117	12,049	22	490	10,632	1,396	487,876
2013	382	38,771	62	275	11,937	22	140	118,864	76	110	16,946	28	505	12,651	1,412	199,169
2014	463	49,815	83	278	13,658	30	148	130,826	92	102	15,019	23	520	10,955	1,511	220,273
2015	538	68,936	86	253	11,046	26	160	124,562	113	122	10,982	24	539	11,098	1,612	226,624
2016	540	75,276	84	254	13,346	26	173	142,112	111	97	10,683	22	541	10,669	1,605	252,086
2017	504	73,188	87	297	19,900	29	180	235,579	139	108	14,366	20	529	10,165	1,618	353,196
2018	546	134,651	106	305	21,591	30	212	191,707	140	114	11,497	24	548	10,601	1,725	370,045
2019	503	73,141	80	294	19,906	25	190	195,029	125	113	16,339	26	502	9,657	1,602	314,072
2020	454 350	58,692 48,632	61 52	283 185	18,696 13,334	25 24	156 143	204,156	108 77	117 114	14,132 8,925	23 19	411 315	8,128 5,983	1,421	303,804 190,629
2021	330	÷0,∪3Z	JΖ	103	13,334	24	143	113,755		114	0,723	15	212	5,303	1,107	130,029

**Notes**: [1] Other buildings include factories, shops, restaurants, offices, warehouses, institutional dwellings such as hostels boarding houses, hotels, etc.

Source: Monthly statements submitted by the City and Town Councils.

<sup>[2]</sup> Additions refer to all work involving increase in existing floor area.

<sup>[3]</sup> NO. refers to number of permits issued and not number of dwelling units.

<sup>\*</sup>Higher value recorded is due to the permit issued for commercial buildings, hotels and dwellings.

## **APPENDIX IV: COMPLETION CERTIFICATES ISSUED**

			Private Dw	elling			Other Buildings All Works			Works						
Period		New Buildin	gs		Additions			New Building	s		Additions		Rep	erations airs and ellaneous	Gran	d Total
	No.	Value	Area	No.	Value	Area	No.	Value	Area	No.	Value	Area	No.	Value	No.	Value
1977	966	8,367	76	173	704	7	215	5,888	66	94	2,031	13	128	525	1,576	17,515
1978	784	8,309	55	176	681	8	225	6,621	33	68	979	5	153	718	1,406	17,308
1979	750	11,500	84	198	1,149	41	152	9,956	51	56	1,577	8	174	662	1,330	24,844
1980	638	11,180	71	233	1,469	13	156	6,768	49	48	1,172	17	272	1,324	1,347	21,913
1981	849	11,796	88	185	1,344	10	125	8,479	38	47	1,086	5	213	1,247	1,419	23,952
1982	731	11,480	70	187	1,559	10	106	9,040	49	53	1,643	9	342	1,133	1,419	21,165
1983	772	13,727	74	168	1,348	13	75	4,608	26	41	847	7	255	1,169	1,311	21,699
1984	802	15,382	79	195	1,759	14	128	7,739	38	51	1,872	7	248	1,693	1,424	28,445
1985	643	13,205	69	154	1,518	10	78	7,076	34	24	876	5	197	1,049	1,096	23,724
1986	624	12,921	67	134	1,192	8	106	15,154	45	29	822	3	235	6,705	1,128	36,794
1987	488	11,377	62	114	1,382	8	105	24,178	67	31	1,108	5	187	1,242	925	39,287
1988	276	6,256	28	69	525	3	53	30,167	40	22	1,044	3	167	1,112	587	39,104
1989	254	4709	24	51	425	4	73	9,363	25	42	792	4	206	2,001	626	17,290
1990	218	4,310	22	64	637	3	67	10,358	39	39	3,140	11	163	2,152	551	20,597
1991	211	4,912	22	54	715	4	81	9,290	30	34	1,755	7	134	1,621	514	18,293
1992	384	15,471	52	78	1,245	4	93	16,372	39	29	1,706	5	277	2,788	861	37,582
1993	494	19,924	64	124	2,914	10	75	9,324	26	34	2,212	7	174	2,477	901	36,851
1994	902	29,978	95	123	3,065	9	89	24,626	46	44	3,839	11	192	2,349	1,350	63,857
1995	777	30,778	90	122	2,705	10	77	24,976	48	58	8,781	19	223	2,560	1,257	69,800
1996	679	26,793	74	148	3,459	10	82	17,750	37	47	3,360	7	210	2,577	1,166	53,939
1997	563	19,151	58	109	2,606	8	85	34,137	70	43	2,697	7	250	6,747	1,050	65,338
1998	597	20,412	62	141	2,853	8	68	23,682	48	39	5,449	13	220	3,773	1,065	56,169
1999	493	19,427	53	92	2,128	7	67	33,205	65	38	3,059	8	186	4,099	876	61,918
2000	427	18,471	45	89	1,784	6	39	10,466	12	26	2,857	5	129	4,801	710	38,379
2001	308	12,741	51	77	1,790	5	80	34,722	66	41	13,502	11	159	6,732	665	69,487
2002	261	9,905	31	79	1,690	6	78	46,701	161	37	2,826	7	123	2,158	578	63,280
2003	256	12,098	43	91	2,152	6	65	17,107	35	53	3,842	8	139	2,471	604	37,670
2004	302	19,110	45	107	2,588	10	67	24,968	48	38	5,524	8	128	3,298	645	55,488
2005	322	22,073	50	139	7,286	12	66	20,736	50	36	7,863	9	126	4,523	689	62,481
2006	323	30,790	53	81	4,519	10	63	16,305	28	28	5,294	8	115	5,799	610	62,707
2007	278	29,074	52	87	3,111	8	65	29,510	37	22	3,841	9	109	5,212	561	70,748
2008	166	15,074	29	48	1,668	4	48	14,707	25	31	6,528	9	84	3,218	377	41,195
2009	110	8,880	17	51	2,762	7	44	39,719	54	26	4,675	6	116	8,550	347	64,586
2010	129	12,225	19	57	2,879	8	57	64,133	72	35	7,105	8	138	6,344	416	92,686
2011	134	11,935	21	69	3,512	9	74	81,167	86	49	6,585	8	139	8,212	465	111,411
2012	129	13,477	25	69	4,466	9	69	30,174	30	47	8,677	11	201	6,329	515	63,123
2013	117	14,028	21	73	3,748	9	70	27,437	28	48	4,448	7	198	4,933	506	54,594
2014	122	15,662	26	81	3,978	10	67	76,984*	42	68	8,016	14	208	4,419	546	109,058
2015	126	24,142	25	73	3,182	9	70	62,792	45	60	8413	11	203	4,765	532	103,294
2016	158	26,207	26	67	2,896	8	77	44,254	42	59	4,929	11	194	4,313	555	82,599
2017	163	32,663	31	84	6,088	13	86	77,580	54	61	5,233	11	194	4,497	588	126,061
2018	160	38,325	37	103	10,062	16	123	134,917	75	88	8,211	13	189	4,395	663	195,909
2019	178	35,160	38	103	8,793	13	111	58,903	63	94	8,102	15	176	4,885	662	115,843
2020	166	22,446	34	97	8,151	13	83	78,325	54	87	7,733	13	158	3,614	591	120,269
2021	147	20,154	38	85	3,708	9	83	36,727	42	74	6,051	12	164	2,805	553	69,445

**Notes:** [1] Other buildings include factories, shops, restaurants, offices, warehouses, institutional dwellings such as hostels, boarding houses, hotels, etc.

<sup>[2]</sup> Additions refer to all work involving increase in existing floor area.

<sup>[3]</sup> NO. refers to number of completion issued and not number of dwelling units.

<sup>\*</sup>Increase in the value due to the completion certificate issued for commercial buildings, hotels and dwellings. Source: Monthly statements submitted by the City and Town Councils.

# APPENDIX V: QUARTERLY BUILDING AND CONSTRUCTION - VALUE OF WORK PUT-IN-PLACE

FJD (000)

New Buildings and Capital I			epairs	Current Repairs		Total	
Period	Residential Buildings	Other Buildings	Total	and Maintenance	Civil Engineering Works	Estimated Value of Work Put-	
1977	4,441	14,063	18,504	2,018	13,121	33,643	
1978	6,648	14,126	20,774	1,433	13,610	35,817	
1979	11,474	15,885	27,359	2,245	14,665	44,269	
1980	9,535	16,652	26,187	2,443	38,100	66,730	
1981	6,400	13,531	19,931	3,015	52,841	75,787	
1982	6,524	10,851	17,375	2,552	44,090	64,017	
1983	6,515	18,301	24,816	5,888	33,977	64,681	
1984	6,362	18,108	24,470	4,018	25,066	53,554	
1985	11,213	22,580	33,793	6,243	15,513	55,549	
1986	11,245	36,433	47,678	4,813	14,170	66,661	
1987	5,209	33,386	38,595	4,161	11,635	54,391	
1988	1,452	19,733	21,185	4,751	10,377	30,580	
1989	2,562	14,985	17,547	5,411	15,663	38,621	
1990	5,347	18,304	23,651	8,488	22,807	54,946	
1991	11,329	27,842	39,171	11,395	44,915	95,481	
1992	14,049	43,282	57,331	12,948	69,404	139,683	
1993	19,762	35,147	54,909	9,684	32,195	96,788	
1994	16,610	60,751	77,361	9,337	16,122	102,820	
1995	12,047	59,222	71,269	9,196	16,862	97,327	
1996	11,307	60,492	71,799	7,967	17,843	97,609	
1997	10,434	62,483	72,917	8,176	38,160	119,253	
1998	9,922	50,429	60,351	12,199	25,381	97,931	
1999	11,448	49,906	61,354	16,946	21,451	99,751	
2000	7,710	54,857	62,567	9,245	14,495	86,307	
2001	5,474	33,636	39,110	15,080	12,769	66,959	
2002	10,091	34,983	45,074	16,718	38,273	100,065	
2003	11,902	56,798	68,700	17,892	40,036	126,628	
2004	13,658	76,386	90,044	16,515	53,401	159,960	
2005	16,295	155,948	172,243	20,485	78,131	270,859	
2006	14,874	219,705	234,579	16,934	65,210	316,724	
2007	23,643	155,276	178,919	20,910	30,429	230,258	
2008	18,912	184,251	203,163	29,855	20,986	254,004	
2009	15,463	132,826	148,289	41,794	60,177	250,260	
2010	15,850	94,397	110,247	39,725	109,396	259,368	
2011	13,763	99,555	113,318	40,039	103,723	257,080	
2012	16,745	97,847	114,592	36,763	127,930	279,285	
2013	27,022	122,107	149,129	38,753	172,464	360,346	
2014	29,874	119,141	149,015	41,440	224,788	415,243	
2015	31,843	158,516	190,359	37,916	238,402	466,677	
2016	32,065	219,329	251,394	36,089	226,424	513,907	
2017	43,386	237,373	280,759	38,702	220,916	540,377	
2018	50,866	267,692	318,558	51,849	233,849	604,256	
2019	60,028	287,663	347,691	54,847	253,091	655,629	
2020	42,967	219,592	262,559	44,255	185,914	492,728	
2021	21,395	133,601	154,996	29,459	129,290	313,745	

.

# APPENDIX VI: BUILDING MATERIAL PRICE INDEX [Base 2014 = 100.0]

		Percen	Wood	Cement	_			Floor	_	
	All	tage	and Related	and Related	Iron and	Plumbi ng-	Paint and	and Wall	Door and Window	Electrical
	Items	Chang e	Materials	Materials	Steel	ware	Glass	Tiles	Frame	Products
			Group 1	Group 2	Group 3	Group 4	Group 5	Group 6	Group 7	Group 8
Weight	1000.0	%	87.6	502.6	81.8	63.0	62.7	42.3	60.0	10.0
2014	100.0	100.0	100.0	100.0	100.0	100.0	100.0	100.0	100.0	100.0
2015	103.4	3.4	101.5	103.3	101.9	109.7	105.9	98.1	102.5	104.6
2016	98.8	(4.5)	95.8	97.6	98.9	104.7	104.8	91.4	100.8	101.7
2017	99.2	0.4	97.6	99.2	96.7	98.3	103.6	91.6	101.7	102.3
2018	101.4	2.2	100.5	102.4	98.5	98.4	100.1	90.7	101.7	106.3
2019	102.6	1.2	103.5	104.2	98.6	100.0	96.0	90.0	101.7	108.8
2020	104.3	1.7	106.6	107.3	99.6	96.5	95.4	85.8	101.7	110.6
2021	104.8	0.5	113.1	108.9	98.8	92.6	96.7	85.5	101.7	104.8

**Notes:** Prices are collected from points in Suva only. Selected hardware and building merchants are visited each quarter when they are asked their retail prices of pricing certain items.

\_\_\_\_\_\_

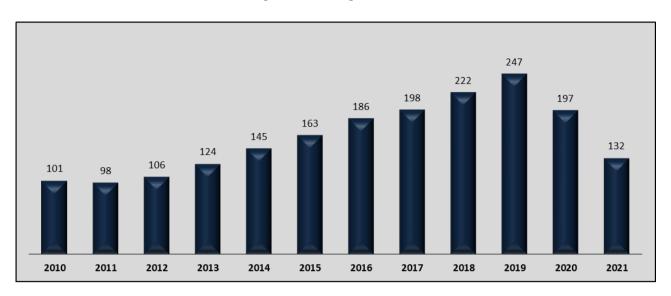
# APPENDIX VII: MACROECONOMIC AGGREGATES 1970 - 2021 (\$000)

1970         10,538         6,646         3,892         2,837           1971         16,577         11,650         4,927         3,672           1973         42,691         21,784         20,907         8,433         1           1976         38,138         19,507         18,631         10,471         1           1977         37,755         19,171         18,584         10,409         1           1978         39,119         25,156         13,963         9,631         1           1979         56,931         37,289         19,642         12,492         1           1980         88,656         52,485         36,171         16,132         3           1981         89,770         59,114         30,656         17,739         3           1982         92,018         65,580         26,438         20,955         4           1983         79,444         59,433         20,011         18,519         2           1984         82,511         57,024         25,487         19,555         2           1985         75,211         51,605         23,606         17,471         2	CFC         OS           193         862           358         897           ,,107         11,367           ,,706         6,454           ,048         7,127           ,,356         2,976           ,,899         5,251           3,074         16,965           3,981         8,936           3,397         1,086           3,662         -1,170
1971       16,577       11,650       4,927       3,672         1973       42,691       21,784       20,907       8,433       1         1976       38,138       19,507       18,631       10,471       1         1977       37,755       19,171       18,584       10,409       1         1978       39,119       25,156       13,963       9,631       1         1979       56,931       37,289       19,642       12,492       1         1980       88,656       52,485       36,171       16,132       3         1981       89,770       59,114       30,656       17,739       3         1982       92,018       65,580       26,438       20,955       4         1983       79,444       59,433       20,011       18,519       2         1984       82,511       57,024       25,487       19,555       2         1985       75,211       51,605       23,606       17,471       2	358 897 .,107 11,367 .,706 6,454 .,048 7,127 .,356 2,976 .,899 5,251 .,074 16,965 .,981 8,936 .,397 1,086 .,662 -1,170
1973       42,691       21,784       20,907       8,433       1         1976       38,138       19,507       18,631       10,471       1         1977       37,755       19,171       18,584       10,409       1         1978       39,119       25,156       13,963       9,631       1         1979       56,931       37,289       19,642       12,492       1         1980       88,656       52,485       36,171       16,132       3         1981       89,770       59,114       30,656       17,739       3         1982       92,018       65,580       26,438       20,955       4         1983       79,444       59,433       20,011       18,519       2         1984       82,511       57,024       25,487       19,555       2         1985       75,211       51,605       23,606       17,471       2	.,107 11,367 .,706 6,454 .,048 7,127 .,356 2,976 .,899 5,251 .,074 16,965 .,981 8,936 .,397 1,086
1976       38,138       19,507       18,631       10,471       1         1977       37,755       19,171       18,584       10,409       1         1978       39,119       25,156       13,963       9,631       1         1979       56,931       37,289       19,642       12,492       1         1980       88,656       52,485       36,171       16,132       3         1981       89,770       59,114       30,656       17,739       3         1982       92,018       65,580       26,438       20,955       4         1983       79,444       59,433       20,011       18,519       2         1984       82,511       57,024       25,487       19,555       2         1985       75,211       51,605       23,606       17,471       2	.,706 6,454 .,048 7,127 .,356 2,976 .,899 5,251 .,074 16,965 .,981 8,936 .,397 1,086 .,662 -1,170
1977       37,755       19,171       18,584       10,409       1         1978       39,119       25,156       13,963       9,631       1         1979       56,931       37,289       19,642       12,492       1         1980       88,656       52,485       36,171       16,132       3         1981       89,770       59,114       30,656       17,739       3         1982       92,018       65,580       26,438       20,955       4         1983       79,444       59,433       20,011       18,519       2         1984       82,511       57,024       25,487       19,555       2         1985       75,211       51,605       23,606       17,471       2	7,127 3,356 2,976 2,976 3,899 5,251 3,074 16,965 3,981 8,936 3,397 1,086 2,662 -1,170
1978     39,119     25,156     13,963     9,631     1       1979     56,931     37,289     19,642     12,492     1       1980     88,656     52,485     36,171     16,132     3       1981     89,770     59,114     30,656     17,739     3       1982     92,018     65,580     26,438     20,955     4       1983     79,444     59,433     20,011     18,519     2       1984     82,511     57,024     25,487     19,555     2       1985     75,211     51,605     23,606     17,471     2	.,356 2,976 .,899 5,251 .,074 16,965 .,981 8,936 .,397 1,086 .,662 -1,170
1979     56,931     37,289     19,642     12,492     1       1980     88,656     52,485     36,171     16,132     3       1981     89,770     59,114     30,656     17,739     3       1982     92,018     65,580     26,438     20,955     4       1983     79,444     59,433     20,011     18,519     2       1984     82,511     57,024     25,487     19,555     2       1985     75,211     51,605     23,606     17,471     2	5,251 6,074 16,965 6,981 8,936 1,397 1,086 2,662 -1,170
1980     88,656     52,485     36,171     16,132     3       1981     89,770     59,114     30,656     17,739     3       1982     92,018     65,580     26,438     20,955     4       1983     79,444     59,433     20,011     18,519     2       1984     82,511     57,024     25,487     19,555     2       1985     75,211     51,605     23,606     17,471     2	16,965 1,981 8,936 1,397 1,086 1,662 -1,170
1981     89,770     59,114     30,656     17,739     3       1982     92,018     65,580     26,438     20,955     4       1983     79,444     59,433     20,011     18,519     2       1984     82,511     57,024     25,487     19,555     2       1985     75,211     51,605     23,606     17,471     2	8,981 8,936 8,397 1,086 8,662 -1,170
1982       92,018       65,580       26,438       20,955       4         1983       79,444       59,433       20,011       18,519       2         1984       82,511       57,024       25,487       19,555       2         1985       75,211       51,605       23,606       17,471       2	1,086 1,662 -1,170
1983       79,444       59,433       20,011       18,519       2         1984       82,511       57,024       25,487       19,555       2         1985       75,211       51,605       23,606       17,471       2	2,662 -1,170
1984     82,511     57,024     25,487     19,555     2       1985     75,211     51,605     23,606     17,471     2	
1985 75,211 51,605 23,606 17,471 2	
	2,424 3,508
	2,027 4,108
1986         78,651         53,127         25,524         17,920         1	.,888 5,716
1987 51,875 38,973 12,902 11,433 1	.,553 -84
1988 46,921 34,972 11,949 8,207 1	.,787 1,955
1989 50,973 42,674 8,299 9,802 2	-3,696
1990 72,427 59,282 13,145 13,405 1	.,597 -1,857
1991 198,619 171,405 27,214 27,708 7	<sup>7</sup> ,191 -7,685
1992 130,998 99,106 31,892 24,412 3	3,186 4,294
1993 115,180 78,273 36,907 25,056 3	8,281 8,570
1994 124,345 95,943 28,402 26,351 3	3,988 -1,937
1995 125,654 95,629 30,025 28,244 4	,621 -2,840
1996 116,542 83,031 33,511 23,593 3	5,972 5,946
1997 145,311 98,613 46,698 30,544 3	3,403 12,751
1998 124,588 90,020 34,568 25,913 3	3,753 4,902
1999 125,799 90,597 35,202 22,428 4	,765 8,009
2000 143,742 101,542 42,200 27,513 5	9,455
2001         100,578         70,079         30,498         21,558         5	3,747
2002 154,580 112,631 41,948 28,573 7	7,019 6,356
2003 183,867 127,163 56,704 34,113 8	3,404 14,187
2004         217,104         140,084         77,020         41,108         8	3,659 27,253
2005 276,089 182,618 93,471 49,770 9	,550 34,150
2006 294,343 194,720 99,624 54,707 10	),247 34,669
2007         274,820         182,172         92,648         51,783         9	,578 31,287
2008         283,345         185,762         97,583         52,857         10	),578 34,147
2009 281,236 184,382 96,854 50,366 10	),256 36,232
2010 289,692 188,309 101,383 51,709 10	),478 39,196
2011 282,226 184,211 98,015 49,096 9,	,921 38,998
2012 306,336 200,787 105,549 52,875 10	0,652 42,022
	3,015 53,366
2014 436,525 291,116 145,409 61,110 14	4,989 69,310
2015 491,912 328,836 163,077 63,068 16	5,716 83,293
2016 545,133 359,507 185,627 66,801 19	99,579
2017 577,892 379,421 198,472 70,884 21	1,045 106,543
2018 647,487 425,055 222,432 75,169 23	3,060 124,203
2019 707,054 459,674 247,380 86,752 29	9,544 131,084
	5,570 94,874
2021 525,134 392,769 132,365 75,773 28	3,112 28,480

Construction 2021 Economic Statistics Division

## **APPENDIX VIII: MAJOR EVENTS OF THE INDUSTRIES**

GRAPH 1: VALUE ADDED 2010 - 2021 [FJD-Millions]



Some major projects completed during the period 1976 – 2021:

**Note:** Prior to 1995 very little documentation is available on the reasons for increases and decreases in the VA.

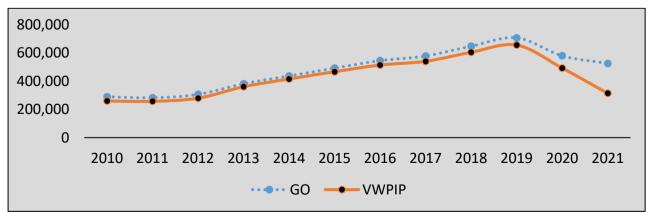
- The Fiji Hydro Scheme Monasavu Project took off in May 1978 and was completed in February 1981.
- In May 1987 Coup-de-tat as staged due to which the building and construction industry suffered immensely. It started picking up in 1990 around which time due to the deregulation of the economy that began in the latter half of 1988, factories, mostly for garment production started being constructed.
- 1992 and 1993 were favourable years for the building and construction industry. The Australian Embassy, the Parliament House, CWM complex, Air Pacific and Civil Aviation Authority Complex of Fiji plus other major Private Sector construction work was done.
- In 1994 the only major project was the one that was done for the Housing Authority.
- In 1995 the Fiji National Provident Fund project got off the ground. This continued into 1996, however unlike 1995 when mostly civil engineering work was done, the building works were done in 1996.
- In 1997 the major projects undertaken were the upgrading of Kings Road (Suva to Nausori),
  Nabouwalu Road (Naravuka to Dreketi), Buca Bay Road in Savusavu, Wainibokasi Road,
  Nasalia Road and Ratu Dovi Road. Also contributing to the growth were the earthmoving
  works done for the construction of the Sigatoka bridge and also the Delainavesi bridge.
- The decline in the value added in 1998 is due to the unusual increase in 1997. 1997 was an
  exceptionally good year for the industry. Most of the projects undertaken in 1997 were
  completed in 1997 and in 1998 no major projects were undertaken.

- Despite the political coup that took place in 2000, the value added increased. This is because some of the major projects that began in 1999 e.g. the construction of new kings road, two major hotels and private and public hospitals. The impact of the coup that was staged in 2000 was felt in 2001 as not many projects got off the ground and as such a decline in the VA.
- Increase in VA in 2002 was due to the Hotels being constructed on Denarau.
- Constructions of hotels that began in 2002 continued into 2004. Also in 2004 construction
  work on the new Rewa Bridge, the Fiji School of Medicine and the Lautoka Teachers College
  began.
- Some of the major projects that contributed towards an increase in VA in 2005 were the Great Council of Chiefs Complex, the Fiji National Provident Fund Building, Morris Hedstrom City Centre and Port Denarau.
- The increase in VA in 2006 was due to the carry forward of construction work from 2005 and also due to a few new projects undertaken.
- The decrease in 2007 is due to the political climate prevailing in the country which led to the holdback and withdrawals of some construction work in 2007.
- The increase of VA in 2008 is mainly due to the carry forward and completion of construction work that was held back in 2007.
- Most of the major projects were completed in 2009 as resulted in decrease in VA.
- The increase in VA in 2010 is mainly due to the civil engineering work carried out for the construction of FEA Dam in Nadarivatu.
- The increase in VA for 2012 is mainly due to ongoing projects and civil engineering works carried out for repair and upgrading of roads around the country.
- The increase in VA for 2013, 2014 and 2015 is mainly due to some ongoing project and new project and also civil engineering works carried out for repairing and upgrading of roads around the country.
- The increase in VA for 2016-2019 is mainly due to some ongoing project and new projects
  also civil engineering works carried out for repairing of commercial building, schools,
  residential houses and upgrading of roads and bridges around the country that was badly
  damaged by Cyclone Winston.
- The decrease in VA for 2020-2021 is mainly due to decline in turnover and expenses from the construction businesses and ongoing project works carried out due to COVID- 19 pandemic. Imposed lockdowns and restrictions disrupted the construction industry as result businesses had to hold back and withdraw majority of the construction work. This further led to delays in payments, decrease in work rate and an increase in the cost of the materials. The construction industry was exposed to a shock beyond the local level, the nature of the effects of COVID-19 on the construction industry varied according to the diversity of its projects.

## APPENDIX IX: GROSS OUTPUT COMPARED WITH THE VALUE OF WORK PUT-IN-PLACE

Year	GO		Value of Work Pu	t-in-Place
rear	F\$000	% change	F\$000	% change
1977	37,755	-1.00	33,643	
1978	39,119	3.61	35,817	6.46
1979	56,931	45.53	44,269	23.60
1980	88,656	55.73	66,730	50.74
1981	89,770	1.26	75,787	13.57
1982	92,018	2.50	64,017	-15.53
1983	79,444	-13.66	64,618	0.94
1984	82,511	3.86	52,168	-19.27
1985	75,211	-8.85	55,549	6.48
1986	78,651	4.57	66,661	20.00
1987	51,875	-34.04	54,391	-18.41
1988	46,921	-9.55	30,580	-43.78
1989	50,973	8.64	36,894	20.65
1990	72,427	42.09	53,143	44.04
1991	198,619	174.23	88,249	66.06
1992	130,998	-34.05	112,024	26.94
1993	115,180	-12.07	79,312	-29.20
1994	124,345	7.96	85,095	7.29
1995	125,654	1.05	79,073	-7.08
1996	116,542	-7.25	90,822	14.86
1997	145,311	24.69	105,037	15.65
1998	124,588	-14.26	97,931	-6.77
1999	125,799	0.97	99,751	1.86
2000	143,742	14.26	86,307	-13.48
2001	100,578	-30.03	66,959	-22.42
2002	154,580	53.69	100,065	49.44
2003	183,867	18.95	126,628	26.55
2004	217,104	18.08	159,960	26.32
2005	276,089	27.17	271,041	69.44
2006	294,343	6.61	316,724	16.85
2007	274,820	-6.63	230,258	-27.30
2008	283,345	3.10	254,003	10.31
2009	281,236	-0.74	250,260	-1.47
2010	289,692	3.01	259,368	3.64
2011	282,226	-2.58	257,080	-0.88
2012	306,336	8.54	279,285	8.64
2013	381,755	24.62	360,346	29.02
2014	436,525	14.35	415,243	15.23
2015	491,912	12.67	466,677	12.37
2016	545,133	10.82	513,907	10.12
2017	577,892	6.01	540,377	5.19
2018	647,487	12.04	604,256	11.82
2019	707,054	9.20	655,629	8.50
2020	579,423	-18.05	492,728	-24.85
2021	525,134	-9.37	313,745	-36.32

**GRAPH 2: GO COMPARED WITH THE VALUE OF WORK PUT-IN-PLACE** 



Generally both shows similar trends.

## APPENDIX X: SAMPLE QUESTIONNAIRE



Modyl Plaza, Lot 1 Karsanji Street, Vatuwaqa, Suva, Fiji

P O Box 2221 Telephone: [679] 331 5822 Government Building Fax No. Suva E-mail: FIJI Website:

[679] 330 3656

info@statsfiji.gov.fj

www.statsfiji.gov.fj

CONFIDENTIAL DESPATCHED: / /

# 2021 CENSUS OF CONSTRUCTION Tax Identification Number Please correct any errors appearing in this label

Dear Sir/Madam,

Enclosed is a copy of the 2021 Census of Construction questionnaire.

COVERAGE AND SCOPE: It covers all establishments engaged in Construction Sector classified under the Fiji Standard Industrial Classification 2010, Section F (refer note on page 2). If an establishment's Construction Activities are combined with other types of business, you should report on Construction Activities side of the operations only.

PURPOSE: The census provides an important means of assessing the composition this sector makes to the economy of Fiji, and indicates the changing composition and structure of the industry. The results of the Survey are used by the Fiji Bureau of Statistics to estimate the National Income of Fiji and in the provision of other key indicators.

REFERENCE PERIOD: A Reference period is the calendar year. If your accounting year is different provide information approximating closest to the calendar year. Limited liability companies are requested to submit a copy of their financial statements with the questionnaire.

COMPULSORY REQUIREMENT: The Census is conducted under the provisions of the Statistics Act 1961 (Cap 71). In accordance with Section 8 subsection 2 of this Act you are required to fill the questionnaire and return it to the undersigned. Please be advised that failure to meet the above deadline may lead to legal action.

CONFIDENTIALITY OF INFORMATION: Information supplied will be used by the Department for the preparation of statistics. Any release of information will be in accordance with the Statistics Act and only authorised persons will have access to individual information.

CONTACT PERSON FOR HELP AND ADVICE: Mr. Jashneel Prasad on email jprasad@statsfiji.gov.fj or telephone 331 5822 (ext. 386 242) or direct line 323 0842.

Maria Musudroka [Ms]

**Chief Executive** 

**NOTE:** Under the Fiji Standard Industrial Classification 2010, Section F Construction includes all units mainly engaged in constructing buildings, including the on-site assembly and erection of prefabricated buildings. Also included are:

- Construction of roads; railroads; aerodromes; irrigation projects; harbour or river works; water, gas, sewerage or storm-water drains or mains; electricity or other transmission lines or towers; pipelines or other specified civil engineering projects.
- Units engaged in the repair of buildings or other structures, as are those engaged in the alteration or renovation of buildings, preparation of mine sites, demolition or excavation.
- Units mainly engaged in certain specified installation activities such as the installation of heating and air conditioning equipment, the on-site assembly of boilers, the installation of fire alarm systems, the installation of blinds and awnings, the installation of petrol bowsers or the installation of electrical wiring.
- Units mainly engaged in providing special building or construction trade services such as structural sheet erection, carpentry, bricklaying, concreting, plumbing, painting, plastering, floor and wall tiling or roof tiling and the installation or laying of floor coverings such as carpets or linoleum.
- This return is required for the addressed establishment only. In case this is not possible, a combined return with similar main activities may be submitted. If the information cannot be provided on this basis, please state provide an explanatory note.

#### **ORGANISATIONAL STRUCTURE**

A business can have more than one establishment involved in similar or different activities at different locations. State the location and the type of activity the establishment is engaged during the year.

#### **FORM OF OWNERSHIP**

- 5 (1) Fiji owned: This is an enterprise operating in Fiji in which 51% or more equity is held locally.
  - (2) Branch of an overseas company: This is an enterprise operating in Fiji which is controlled by or supervised by an overseas head office and which is an integral part of the foreign parent organisation. Branch has no equity share capital.
  - (3) Subsidiary of an overseas company: A company is a subsidiary of another if that other company owns this subsidiary wholly or holds more than half the nominal value of the equity share capital of this subsidiary company.

#### **EQUITY PARTICIPATION**

Give the proportion of the share capital held by residents of Fiji. Equity share capital held by companies or individuals on behalf of residents of Fiji should also be included.

#### **OPERATING STATUS**

If you are no longer in business, a **STATUTORY DECLARATION** must be attached with the questionnaire with the words "**CLOSED BUSINESS**" written across the questionnaire and returned to the Fiji Bureau of Statistics. The Statutory Declaration must be signed by a Magistrate or a Barrister/Solicitor, Justice of Peace or a member of the Notary Public acting on your behalf. The Statutory Declaration must state the name of the business, nature of its activity and the date on which it ceased operation.

## **QUESTIONNAIRE**

All relevant questions must be answered with clear and correct figures. Estimates will be accepted where actual data are not available. Values, **excluding VAT**, are to be expressed in Fiji Dollars.

1.	Org	anis	atio	nal S	tru	cture
----	-----	------	------	-------	-----	-------

Does this business operate at more t	Does this business operate at more than one location?									
Please tick the appropriate box:	No    Yes    If ye	s, please give details belov	v:							
	PHYSICAL LOCATION OF	MAIN TYPE OF BUSINESS	FSIC							
Name of enterprise/branch	BUSINESS	OR ACTIVITY	[FOR OFFICIAL USE ONLY							
(1)	(2)	(3)	001							

## 2. Accounting Period

Please state the accounting period: From:	/ / 2021 To:	/ / 2021	
---	--------------	----------	--

## 3. Legal Status of Organisation

	Please tick appropriate box				
002	Sole Trader	1	Partnership	2	
	Private Limited Company	3	Public Limited Company	4	
	Co-operative	5	Government Owned Trading Entity	6	
	Statutory Boards	7	Central Government	8	
	Local Authority owned entity	9	Local Government	10	
	Joint Venture and Consortia	11	Non-profit Organisation	12	
	Trusts and Estates	13	Consulates and Foreign Embassies	14	
	Branch of a Company Incorporated	15	Societies and Associations	16	
	Overseas				
	Other Business Type (specify)			17	

#### 4. International Trade

Please tick appropriate box	Yes	No
Does the establishment import or export any type of goods or services		
If yes, please specify		

## 5. Form of Ownership

Please tick appropriate box								
003	Fiji owned	1		Branch of an overseas company	2			
	Subsidiary of an overseas company	3		Others (specify)	4			

## 6. Equity Participation

Please indicate the equity capital held by Fiji Citizens. As at end of 2021	%	

### PRIMARY INCOME EARNED DURING THE ACCOUNTING PERIOD

7 This refers to the value of work completed during the year. Work is regarded complete when it is delivered to the control of the purchaser and final payment including retention fee has been billed.

If your firm is involved in multiple activities such as construction of buildings, roads and bridges etc., state separately the value of work done under each of these activities.

**Exclude VAT charged on goods and services provided.** 

#### **OTHER INCOME**

- 19 Include all claims arising from business insurance. Examples of business insurance are insurance against the risk of buildings, properties and stocks. Exclude life, education or any other personal insurance.
- Include all claims received arising from casualty insurance. Examples of casualty insurance are insurance against the risk of accidents and illness etc. to employees. Claims for life, education or any other form of personal insurance are to be excluded.

#### Income

Prin	nary Income Earned During The Accounting Period		VALUES (\$)
7	a) Private Sector	004	
	b) Public Sector	005	
	c)	006	
	d)	007	
Oth	er Income		
8	Rent & Receipts received - Building	008	
9	Subsidies and grants received	009	
10	Receipts from industrial services rendered to others	010	
11	Rent & Receipts received - Plant and machinery	011	
12	Rent & Receipts received - Transport and related equipment	012	
13	Rent & Receipts received - Repairs and maintenance	013	
14	Commissions received	014	
15	Own Account Capital Construction	015	
16	Income of sales of good without transformation (refer to question 33)	016	
17	Other Income	017	
18	Discount	018	
19	Business insurance claims received	019	
20	Casualty insurance claims received	020	
21	Profit or loss received from any other business in which you have an interest	021	
22	Rent received from land	022	
23	Interest received	023	
24	Dividends received	024	
25	Royalty received	025	
26	Bad and doubtful debts recovered	026	
27	Exchange gain	027	
28	Training rebates	028	
29	Gain on sale of fixed assets	029	
30	VAT charged on goods and services provided	030	
31	Grand Total of All Income Received [Codes 004 to 030]	031	

#### **PURCHASES OF MATERIALS AND OPERATING EXPENDITURE**

- 32 State in detail the total value of all purchases of materials and supplies during the year for use in the building and construction work. In arriving at the value, deduct trade discounts received. The cost of transport should be included in question 46 unless it is accounted for as part of the purchase price.
  - Include all purchases of: a] Basic materials and components such as timber, cement, iron and steel etc that are physically incorporated in the building and construction.
    - b] Auxiliary materials such as nails, glue, small tools, parts, materials for repairs and maintenance.
    - c] Materials bought for carrying "own construction" work reported in question 92.

Exclude all purchases of: Machinery and plant and other capital equipment purchased by you which should be included in question 92.

Exclude VAT paid on supplies of goods and services.

#### **FUEL, ELECTRICITY AND WATER**

- 34-37 Fuel purchased, other than fuel purchased for resale, including gasoline and other fuel for vehicle etc. should be included.
- 38-39 This should include the cost of electricity purchased for lighting, air conditioning, refrigeration etc and cost of water.

#### **OTHER EXPENDITURE**

- 40-42 Repairs and maintenance costs paid to other firms covers the total costs of current repair and maintenance service provided by such firms on repairs done on vehicles, building etc. of the establishment. Current repair and maintenance carried out by an ancillary repair and maintenance unit which has been treated as an independent establishment should be included.
- Cartage and haulage expense includes payment for the transportation of goods and materials within the country. It excludes cost of transport carried out by your own equipment and employees.
- Contract and commission work done by other establishments on your materials covers payments made by the establishment for contract and commission work done on materials controlled by your establishment.
- Include payment in respect of leased/rented land. If it is not possible to separate payments made for land from building, please include expenditure in Question 56.
- Interest payments include interest on long-term debts and interest on any other money the establishment borrowed.

#### **COMPENSATION OF EMPLOYEES**

- Gross wages and salaries includes overtime, sick and holiday pay, bonuses, payments under piece rate schemes, all allowances, severance and redundancy pay, sales commissions paid to own employees and directors fee etc.
- Payment in kind is the cost to the employer for providing employees with housing, transport, clothing, food, drinks, fuels, etc. free of charge or at a reduced rate.

#### **Expenses**

Purchases of Materials and Operating Expenditive   32   Description of Materials and Supplies   032   032   033   034   034   034   034   034   034   034   034   035   036	Expense			
Imber	Purchase			
Discrept and concrete	32		_	VALUE (\$)
Comment   Comm	a]		032	
Or   Stocks   O.   O.   O.   O.   O.   O.   O.   O	•		+ +	
Fig.   Filestricial ware   0.35   0.37   0.37   0.38   0	c]	Gravel and sand	034	
Fig.   Purpose   19	•			
Plumbing ware	_			
Description	f]		037	
I   Glass			+ +	
Ji Others:	_	Paint	039	
Sepanditure on goods for resale without further processing (refer to question 16)	•		040	
Fuel, Electricity and Water	j]		041	
A   Petrol/Automotive diesel fuel   0.43			042	
1	Fuel, Ele			
37   Liquid petroleum gas		•	+	
38   Electricity	35			
38   Electricity	36			
Other Expenditure           40         Repairs and maintenance on Vehicles         0.99           41         Repairs and maintenance on Plant and Machinery         0.51           42         Repairs and maintenance on Plant and Machinery         0.51           43         Cartage and haulage expenses paid to other firms         0.52           44         Travel expenses on Natr Transport         0.53           45         Travel expenses on Ind Transport         0.95           46         Travel expenses on Ind Transport         0.95           47         Accommodation Charges         0.95           48         Value of contract and commission work done         0.97           49         Audit and accounting         0.98           50         Legal fee         0.99           51         Advertising and promotion etc         0.00           52         Bank charges         0.61           53         Postage         0.62           54         Telephone and telecommunication         0.63           55         Office stationery and supplies         0.64           56         Rent paid on Plant and Machinery         0.66           58         Management and consultation fee         0.67 <t< td=""><td>37</td><td></td><td></td><td></td></t<>	37			
Other Expenditure         0         Repairs and maintenance on Vehicles         049           41         Repairs and maintenance on Building         050           42         Repairs and maintenance on Plant and Machinery         051           43         Cartage and haulage expenses paid to other firms         052           44         Travel expenses on Air Transport         053           45         Travel expenses on Water Transport         055           46         Travel expenses on Land Transport         055           47         Accommodation Charges         056           48         Value of contract and commission work done         057           49         Audit and accounting         058           50         Legal fee         059           51         Advertising and promotion etc         060           52         Bank charges         061           53         Postage         062           54         Telephone and telecommunication         063           55         Office stationery and supplies         064           56         Rent paid on Building         065           57         Rent paid on Building         065           57         Rent paid on Suilding         066	38	•	047	
Repairs and maintenance on Vehicles   0.49			048	
Repairs and maintenance on Building				
42         Repairs and maintenance on Plant and Machinery         051           43         Cartage and haulage expense paid to other firms         052           44         Travel expenses on Air Transport         053           45         Travel expenses on Water Transport         054           46         Travel expenses on Land Transport         055           47         Accommodation Charges         056           48         Value of contract and commission work done         057           49         Audit and accounting         058           50         Legal fee         059           51         Advertising and promotion etc         060           52         Bank charges         061           53         Postage         062           54         Telephone and telecommunication         063           55         Office stationery and supplies         064           56         Rent paid on Plant and Machinery         066           57         Part paid on Plant and Machinery         066           58         Management and consultation fee         067           59         Business insurance         068           60         Security services         069           61 <t< td=""><td>40</td><td>Repairs and maintenance on Vehicles</td><td>049</td><td></td></t<>	40	Repairs and maintenance on Vehicles	049	
43   Cartage and haulage expenses paid to other firms   0.52     44   Travel expenses on Natr Transport   0.53     45   Travel expenses on Land Transport   0.54     46   Travel expenses on Land Transport   0.55     47   Accommodation Charges   0.56     48   Value of contract and commission work done   0.57     49   Audit and accounting   0.58     50   Legal fee   0.59     51   Advertising and promotion etc   0.60     52   Bank charges   0.61     53   Postage   0.61     54   Telephone and telecommunication   0.63     55   Office stationery and supplies   0.64     56   Rent paid on Building   0.65     57   Rent paid on Building   0.65     58   Management and consultation fee   0.67     59   Business insurance   0.68     0.60   Security services   0.69     0.61   Cleaning services   0.70     0.62   Entertainment services   0.71     0.63   Payments to sub-contractors – Labours only contract   0.72     0.64   Payments to sub-contractors – Other than labour only contract   0.73     0.65   Rent paid for land   0.77     0.66   Casualty insurance   0.77     0.67   Rent paid for land   0.76     0.68   1.75   1.75   1.75   1.75     0.77   1.75   1.75   1.75   1.75     0.78   1.75   1.75   1.75   1.75     0.79   1.75   1.75   1.75   1.75     0.79   1.75   1.75   1.75   1.75     0.79   1.75   1.75   1.75   1.75     0.70   1.75   1.75   1.75   1.75     0.70   1.75   1.75   1.75   1.75     0.71   1.75   1.75   1.75   1.75     0.72   1.75   1.75   1.75   1.75     0.73   1.75   1.75   1.75   1.75     0.74   1.75   1.75   1.75   1.75     0.75   1.75   1.75   1.75   1.75     0.77   1.75   1.75   1.75   1.75     0.78   1.75   1.75   1.75   1.75     0.79   1.75   1.75   1.75   1.75     0.70   1.75   1.75   1.75   1.75     0.71   1.75   1.75   1.75   1.75     0.72   1.75   1.75   1.75   1.75     0.73   1.75   1.75   1.75   1.75     0.74   1.75   1.75   1.75   1.75     0.75   1.75   1.75   1.75   1.75     0.75   1.75   1.75   1.75   1.75     0.75   1.75   1.75   1.75   1.75     0.75   1.75   1.75   1.75   1.75     0.75   1.75   1.7	41	Repairs and maintenance on Building	050	
44   Travel expenses on Nair Transport   053     45   Travel expenses on Water Transport   054     46   Travel expenses on Under Transport   055     47   Accommodation Charges   056     48   Value of contract and commission work done   057     49   Audit and accounting   058     50   Legal fee   059     51   Advertising and promotion etc   060     52   Bank charges   061     53   Postage   062     54   Telephone and telecommunication   063     55   Office stationery and supplies   064     56   Rent paid on Building   065     57   Rent paid on Building   065     58   Management and consultation fee   067     59   Business insurance   068     60   Security services   069     61   Cleaning services   070     62   Entertainment services   071     63   Payments to sub-contractors — Labours only contract   072     64   Payments to sub-contractors — Other than labour only contract   073     66   Casualty insurance   075     67   Rent paid for land   076     68   Interest paid   077     69   Dividend paid   078     70   Royalty paid   079     71   Bad and doubtful debts written off   080     72   Business licenses and rates paid   081     75   Forst Wages and Salaries   088     76   VAT paid on supplies of goods and services   085     77   Donations made   086     78   Royalty paid   087     79   Gross Wages and Salaries   088     70   Royalty paid   089     71   Royalton in University [FND] Levy   082     73   Gross Wages and Salaries   088     74   Royment in Kind   090	42	· · · · · · · · · · · · · · · · · · ·	051	
45	43	Cartage and haulage expenses paid to other firms	052	
46	44	Travel expenses on Air Transport	053	
47         Accommodation Charges         056           48         Value of contract and commission work done         057           49         Audit and accounting         058           50         Legal fee         059           51         Advertising and promotion etc         060           52         Bank charges         061           53         Postage         062           54         Telephone and telecommunication         063           55         Office stationery and supplies         064           56         Rent paid on Building         065           57         Rent paid on Plant and Machinery         066           58         Management and consultation fee         067           59         Business insurance         068           60         Security services         069           61         Cleaning services         070           62         Entertainment services         070           63         Payments to sub-contractors – Labours only contract         072           64         Payments to sub-contractors – Other than labour only contract         072           65         All other costs and expenses         074           67         Rent paid for land <td>45</td> <td>Travel expenses on Water Transport</td> <td>054</td> <td></td>	45	Travel expenses on Water Transport	054	
48         Value of contract and commission work done         057           49         Audit and accounting         058           50         Legal fee         059           51         Advertising and promotion etc         060           52         Bank charges         061           53         Postage         062           54         Telephone and telecommunication         063           55         Office stationery and supplies         064           56         Rent paid on Building         065           57         Rent paid on Plant and Machinery         066           58         Management and consultation fee         067           59         Business insurance         068           60         Security services         069           61         Cleaning services         070           61         Cleaning services         071           62         Entertainment services         071           63         Payments to sub-contractors – Labours only contract         072           64         Payments to sub-contractors – Other than labour only contract         073           65         All other costs and expenses         074           66         Casualty insurance	46	Travel expenses on Land Transport	055	
49         Audit and accounting         058           50         Legal fee         059           51         Advertising and promotion etc         060           52         Bank charges         061           53         Postage         062           54         Telephone and telecommunication         063           55         Office stationery and supplies         064           56         Rent paid on Building         065           57         Rent paid on Plant and Machinery         066           58         Management and consultation fee         067           59         Business insurance         068           60         Security services         069           61         Cleaning services         070           62         Entertainment services         070           62         Entertainment services         071           63         Payments to sub-contractors – Labours only contract         072           64         Payments to sub-contractors – Other than labour only contract         073           65         All other costs and expenses         074           66         Casualty insurance         075           67         Rent paid for land         076	47	Accommodation Charges	056	
50         Legal fee         059           51         Advertising and promotion etc         060           52         Bank charges         061           53         Postage         062           54         Telephone and telecommunication         063           55         Office stationery and supplies         064           56         Rent paid on Building         065           57         Rent paid on Plant and Machinery         066           58         Management and consultation fee         067           59         Business insurance         068           60         Security services         069           61         Cleaning services         070           62         Entertainment services         070           63         Payments to sub-contractors – Labours only contract         072           64         Payments to sub-contractors – Other than labour only contract         073           65         All other costs and expenses         074           66         Casualty insurance         075           67         Rent paid for land         076           68         Interest paid         077           69         Dividend paid         078 <t< td=""><td>48</td><td>Value of contract and commission work done</td><td>057</td><td></td></t<>	48	Value of contract and commission work done	057	
51         Advertising and promotion etc         060           52         Bank charges         061           53         Postage         062           54         Telephone and telecommunication         063           55         Office stationery and supplies         064           56         Rent paid on Building         065           57         Rent paid on Plant and Machinery         066           58         Management and consultation fee         067           59         Business insurance         068           60         Security services         069           61         Cleaning services         070           62         Entertainment services         070           62         Entertainment services         070           63         Payments to sub-contractors – Labours only contract         072           64         Payments to sub-contractors – Other than labour only contract         073           65         All other costs and expenses         074           66         Casualty insurance         075           67         Rent paid for land         076           68         Interest paid         077           69         Dividend paid         078	49	Audit and accounting	058	
52         Bank charges         061           53         Postage         062           54         Telephone and telecommunication         063           55         Office stationery and supplies         064           56         Rent paid on Building         065           57         Rent paid on Plant and Machinery         066           58         Management and consultation fee         067           59         Business insurance         068           60         Security services         069           61         Cleaning services         070           62         Entertainment services         071           63         Payments to sub-contractors – Labours only contract         072           64         Payments to sub-contractors – Other than labour only contract         073           65         All other costs and expenses         074           66         Casualty insurance         075           67         Rent paid for land         076           68         Interest paid         077           69         Dividend paid         078           70         Royalty paid         079           71         Bad and doubtful debts written off         080 <td>50</td> <td>Legal fee</td> <td>059</td> <td></td>	50	Legal fee	059	
52         Bank charges         061           53         Postage         062           54         Telephone and telecommunication         063           55         Office stationery and supplies         064           56         Rent paid on Building         065           57         Rent paid on Plant and Machinery         066           58         Management and consultation fee         067           59         Business insurance         068           60         Security services         069           61         Cleaning services         070           62         Entertainment services         071           63         Payments to sub-contractors – Labours only contract         072           64         Payments to sub-contractors – Other than labour only contract         073           65         All other costs and expenses         074           66         Casualty insurance         075           67         Rent paid for land         076           68         Interest paid         077           69         Dividend paid         078           70         Royalty paid         079           71         Bad and doubtful debts written off         080 <td>51</td> <td>Advertising and promotion etc</td> <td>060</td> <td></td>	51	Advertising and promotion etc	060	
54         Telephone and telecommunication         063           55         Office stationery and supplies         064           56         Rent paid on Building         065           57         Rent paid on Plant and Machinery         066           58         Management and consultation fee         067           59         Business insurance         068           60         Security services         070           61         Cleaning services         070           62         Entertainment services         071           63         Payments to sub-contractors – Labours only contract         072           64         Payments to sub-contractors – Other than labour only contract         073           65         All other costs and expenses         074           66         Casualty insurance         075           67         Rent paid for land         076           68         Interest paid         077           69         Dividend paid         078           70         Royalty paid         079           71         Bad and doubtful debts written off         080           72         Business licenses and rates paid         081           73         Fiji National Univ	52		061	
55         Office stationery and supplies         064           56         Rent paid on Building         065           57         Rent paid on Plant and Machinery         066           58         Management and consultation fee         067           59         Business insurance         068           60         Security services         069           61         Cleaning services         070           62         Entertainment services         071           63         Payments to sub-contractors – Labours only contract         072           64         Payments to sub-contractors – Other than labour only contract         073           65         All other costs and expenses         074           66         Casualty insurance         075           67         Rent paid for land         076           68         Interest paid         077           69         Dividend paid         078           70         Royalty paid         078           71         Bad and doubtful debts written off         080           72         Business licenses and rates paid         081           73         Fiji National University [FNU] Levy         082           74         Exchange losses <td>53</td> <td></td> <td>062</td> <td></td>	53		062	
56         Rent paid on Plant and Machinery         065           57         Rent paid on Plant and Machinery         066           58         Management and consultation fee         067           59         Business insurance         068           60         Security services         069           61         Cleaning services         070           62         Entertainment services         071           63         Payments to sub-contractors – Labours only contract         072           64         Payments to sub-contractors – Other than labour only contract         073           65         All other costs and expenses         074           66         Casualty insurance         075           67         Rent paid for land         076           68         Interest paid         077           69         Dividend paid         078           70         Royalty paid         079           71         Bad and doubtful debts written off         080           72         Business licenses and rates paid         081           73         Fiji National University [FNU] Levy         082           74         Exchange losses         084           75         Loss on sale of fi	54	Telephone and telecommunication	063	
57       Rent paid on Plant and Machinery       066         58       Management and consultation fee       067         59       Business insurance       068         60       Security services       069         61       Cleaning services       070         62       Entertainment services       071         63       Payments to sub-contractors – Labours only contract       072         64       Payments to sub-contractors – Other than labour only contract       073         65       All other costs and expenses       074         66       Casualty insurance       075         67       Rent paid for land       076         68       Interest paid       077         69       Dividend paid       078         70       Royalty paid       079         71       Bad and doubtful debts written off       080         72       Business licenses and rates paid       081         73       Fiji National University [FNU] Levy       082         74       Exchange losses       083         75       Loss on sale of fixed assets       084         76       VAT paid on supplies of goods and services       085         77       Donations made	55	Office stationery and supplies	064	
58         Management and consultation fee         067           59         Business insurance         068           60         Security services         070           61         Cleaning services         071           62         Entertainment services         071           63         Payments to sub-contractors – Labours only contract         072           64         Payments to sub-contractors – Other than labour only contract         073           65         All other costs and expenses         074           66         Casualty insurance         075           67         Rent paid for land         076           68         Interest paid         077           69         Dividend paid         078           70         Royalty paid         079           71         Bad and doubtful debts written off         080           72         Business licenses and rates paid         081           73         Fiji National University [FNU] Levy         082           74         Exchange losses         083           75         Loss on sale of fixed assets         084           76         VAT paid on supplies of goods and services         085           77         Donations made </td <td>56</td> <td>Rent paid on Building</td> <td>065</td> <td></td>	56	Rent paid on Building	065	
59       Business insurance       068         60       Security services       069         61       Cleaning services       070         62       Entertainment services       071         63       Payments to sub-contractors – Labours only contract       072         64       Payments to sub-contractors – Other than labour only contract       073         65       All other costs and expenses       074         66       Casualty insurance       075         67       Rent paid for land       076         68       Interest paid       077         69       Dividend paid       078         70       Royalty paid       079         71       Bad and doubtful debts written off       080         72       Business licenses and rates paid       081         73       Fiji National University [FNU] Levy       082         74       Exchange losses       083         75       Loss on sale of fixed assets       084         76       VAT paid on supplies of goods and services       085         77       Donations made       086         78       Depreciation (to agree with question 92(8))       087         Compensation of Employees	57	Rent paid on Plant and Machinery	066	
60       Security services       069         61       Cleaning services       070         62       Entertainment services       071         63       Payments to sub-contractors – Labours only contract       072         64       Payments to sub-contractors – Other than labour only contract       073         65       All other costs and expenses       074         66       Casualty insurance       075         67       Rent paid for land       076         68       Interest paid       077         69       Dividend paid       078         70       Royalty paid       079         71       Bad and doubtful debts written off       080         72       Business licenses and rates paid       081         73       Fiji National University [FNU] Levy       082         74       Exchange losses       083         75       Loss on sale of fixed assets       084         76       VAT paid on supplies of goods and services       085         77       Donations made       086         78       Depreciation (to agree with question 92(8))       087         Compensation of Employees         79       Gross Wages and Salaries       088<	58	Management and consultation fee	067	
61       Cleaning services       070         62       Entertainment services       071         63       Payments to sub-contractors – Labours only contract       072         64       Payments to sub-contractors – Other than labour only contract       073         65       All other costs and expenses       074         66       Casualty insurance       075         67       Rent paid for land       076         68       Interest paid       077         69       Dividend paid       078         70       Royalty paid       079         71       Bad and doubtful debts written off       080         72       Business licenses and rates paid       081         73       Fiji National University [FNU] Levy       082         74       Exchange losses       083         75       Loss on sale of fixed assets       084         76       VAT paid on supplies of goods and services       085         77       Donations made       086         78       Depreciation (to agree with question 92(8))       087         Compensation of Employees         79       Gross Wages and Salaries       088         80       Employers Contribution to FNPF	59	Business insurance	068	
62       Entertainment services       071         63       Payments to sub-contractors – Labours only contract       072         64       Payments to sub-contractors – Other than labour only contract       073         65       All other costs and expenses       074         66       Casualty insurance       075         67       Rent paid for land       076         68       Interest paid       077         69       Dividend paid       078         70       Royalty paid       079         71       Bad and doubtful debts written off       080         72       Business licenses and rates paid       081         73       Fiji National University [FNU] Levy       082         74       Exchange losses       083         75       Loss on sale of fixed assets       084         76       VAT paid on supplies of goods and services       085         77       Donations made       086         78       Depreciation (to agree with question 92(8))       087         Compensation of Employees         79       Gross Wages and Salaries       088         80       Employers Contribution to FNPF       089         81       Payment in Kind	60	Security services	069	
62       Entertainment services       071         63       Payments to sub-contractors – Labours only contract       072         64       Payments to sub-contractors – Other than labour only contract       073         65       All other costs and expenses       074         66       Casualty insurance       075         67       Rent paid for land       076         68       Interest paid       077         69       Dividend paid       078         70       Royalty paid       079         71       Bad and doubtful debts written off       080         72       Business licenses and rates paid       081         73       Fiji National University [FNU] Levy       082         74       Exchange losses       083         75       Loss on sale of fixed assets       084         76       VAT paid on supplies of goods and services       085         77       Donations made       086         78       Depreciation (to agree with question 92(8))       087         Compensation of Employees         79       Gross Wages and Salaries       088         80       Employers Contribution to FNPF       089         81       Payment in Kind	61	Cleaning services	070	
63       Payments to sub-contractors – Labours only contract       072         64       Payments to sub-contractors – Other than labour only contract       073         65       All other costs and expenses       074         66       Casualty insurance       075         67       Ren paid for land       076         68       Interest paid       077         69       Dividend paid       078         70       Royalty paid       079         71       Bad and doubtful debts written off       080         72       Business licenses and rates paid       081         73       Fiji National University [FNU] Levy       082         74       Exchange losses       083         75       Loss on sale of fixed assets       084         76       VAT paid on supplies of goods and services       085         77       Donations made       086         78       Depreciation (to agree with question 92(8))       087         Compensation of Employees         79       Gross Wages and Salaries       088         80       Employers Contribution to FNPF       089         81       Payment in Kind       090			071	
64       Payments to sub-contractors – Other than labour only contract       073         65       All other costs and expenses       074         66       Casualty insurance       075         67       Rent paid for land       076         68       Interest paid       077         69       Dividend paid       078         70       Royalty paid       079         71       Bad and doubtful debts written off       080         72       Business licenses and rates paid       081         73       Fiji National University [FNU] Levy       082         74       Exchange losses       083         75       Loss on sale of fixed assets       084         76       VAT paid on supplies of goods and services       085         77       Donations made       086         78       Depreciation (to agree with question 92(8))       087         Compossation of Employees         79       Gross Wages and Salaries       088         80       Employers Contribution to FNPF       089         81       Payment in Kind       090	63		072	
65       All other costs and expenses       074         66       Casualty insurance       075         67       Rent paid for land       076         68       Interest paid       077         69       Dividend paid       078         70       Royalty paid       079         71       Bad and doubtful debts written off       080         72       Business licenses and rates paid       081         73       Fiji National University [FNU] Levy       082         74       Exchange losses       083         75       Loss on sale of fixed assets       084         76       VAT paid on supplies of goods and services       085         77       Donations made       086         78       Depreciation (to agree with question 92(8))       087         Compensation of Employees         79       Gross Wages and Salaries       088         80       Employers Contribution to FNPF       089         81       Payment in Kind       090		·	073	
66       Casualty insurance       075         67       Rent paid for land       076         68       Interest paid       077         69       Dividend paid       078         70       Royalty paid       079         71       Bad and doubtful debts written off       080         72       Business licenses and rates paid       081         73       Fiji National University [FNU] Levy       082         74       Exchange losses       083         75       Loss on sale of fixed assets       084         76       VAT paid on supplies of goods and services       085         77       Donations made       086         78       Depreciation (to agree with question 92(8))       087         Compensation of Employees         79       Gross Wages and Salaries       088         80       Employers Contribution to FNPF       089         81       Payment in Kind       090		· · · · · · · · · · · · · · · · · · ·		
67       Rent paid for land       076         68       Interest paid       077         69       Dividend paid       078         70       Royalty paid       079         71       Bad and doubtful debts written off       080         72       Business licenses and rates paid       081         73       Fiji National University [FNU] Levy       082         74       Exchange losses       083         75       Loss on sale of fixed assets       084         76       VAT paid on supplies of goods and services       085         77       Donations made       086         78       Depreciation (to agree with question 92(8))       087         Compensation of Employees         79       Gross Wages and Salaries       088         80       Employers Contribution to FNPF       089         81       Payment in Kind       090	66	·	075	
68         Interest paid         077           69         Dividend paid         078           70         Royalty paid         079           71         Bad and doubtful debts written off         080           72         Business licenses and rates paid         081           73         Fiji National University [FNU] Levy         082           74         Exchange losses         083           75         Loss on sale of fixed assets         084           76         VAT paid on supplies of goods and services         085           77         Donations made         086           78         Depreciation (to agree with question 92(8))         087           Compensation of Employees           79         Gross Wages and Salaries         088           80         Employers Contribution to FNPF         089           81         Payment in Kind         090	67		076	
69       Dividend paid       078         70       Royalty paid       079         71       Bad and doubtful debts written off       080         72       Business licenses and rates paid       081         73       Fiji National University [FNU] Levy       082         74       Exchange losses       083         75       Loss on sale of fixed assets       084         76       VAT paid on supplies of goods and services       085         77       Donations made       086         78       Depreciation (to agree with question 92(8))       087         Compensation of Employees         79       Gross Wages and Salaries       088         80       Employers Contribution to FNPF       089         81       Payment in Kind       090	68		077	
70       Royalty paid       079         71       Bad and doubtful debts written off       080         72       Business licenses and rates paid       081         73       Fiji National University [FNU] Levy       082         74       Exchange losses       083         75       Loss on sale of fixed assets       084         76       VAT paid on supplies of goods and services       085         77       Donations made       086         78       Depreciation (to agree with question 92(8))       087         Compensation of Employees         79       Gross Wages and Salaries       088         80       Employers Contribution to FNPF       089         81       Payment in Kind       090				
71       Bad and doubtful debts written off       080         72       Business licenses and rates paid       081         73       Fiji National University [FNU] Levy       082         74       Exchange losses       083         75       Loss on sale of fixed assets       084         76       VAT paid on supplies of goods and services       085         77       Donations made       086         78       Depreciation (to agree with question 92(8))       087         Compensation of Employees         79       Gross Wages and Salaries       088         80       Employers Contribution to FNPF       089         81       Payment in Kind       090				
72       Business licenses and rates paid       081         73       Fiji National University [FNU] Levy       082         74       Exchange losses       083         75       Loss on sale of fixed assets       084         76       VAT paid on supplies of goods and services       085         77       Donations made       086         78       Depreciation (to agree with question 92(8))       087         Compensation of Employees         79       Gross Wages and Salaries       088         80       Employers Contribution to FNPF       089         81       Payment in Kind       090				
73       Fiji National University [FNU] Levy       082         74       Exchange losses       083         75       Loss on sale of fixed assets       084         76       VAT paid on supplies of goods and services       085         77       Donations made       086         78       Depreciation (to agree with question 92(8))       087         Compensation of Employees         79       Gross Wages and Salaries       088         80       Employers Contribution to FNPF       089         81       Payment in Kind       090				
74       Exchange losses       083         75       Loss on sale of fixed assets       084         76       VAT paid on supplies of goods and services       085         77       Donations made       086         78       Depreciation (to agree with question 92(8))       087         Compensation of Employees         79       Gross Wages and Salaries       088         80       Employers Contribution to FNPF       089         81       Payment in Kind       090				
75       Loss on sale of fixed assets       084         76       VAT paid on supplies of goods and services       085         77       Donations made       086         78       Depreciation (to agree with question 92(8))       087         Compensation of Employees         79       Gross Wages and Salaries       088         80       Employers Contribution to FNPF       089         81       Payment in Kind       090			+ +	
76       VAT paid on supplies of goods and services       085         77       Donations made       086         78       Depreciation (to agree with question 92(8))       087         Compensation of Employees         79       Gross Wages and Salaries       088         80       Employers Contribution to FNPF       089         81       Payment in Kind       090				
77         Donations made         086           78         Depreciation (to agree with question 92(8))         087           Compensation of Employees           79         Gross Wages and Salaries         088           80         Employers Contribution to FNPF         089           81         Payment in Kind         090				
78Depreciation (to agree with question 92(8))087Compensation of Employees79Gross Wages and Salaries08880Employers Contribution to FNPF08981Payment in Kind090				
Compensation of Employees           79         Gross Wages and Salaries         088           80         Employers Contribution to FNPF         089           81         Payment in Kind         090				
79Gross Wages and Salaries08880Employers Contribution to FNPF08981Payment in Kind090			1 007	
80 Employers Contribution to FNPF 089 81 Payment in Kind 090			000	
81 Payment in Kind 090				
· · · ·				
82 Grand Total of Expenditure Incurred [Codes 032 to 091 excluding 078] 091	81	· · · · · · · · · · · · · · · · · · ·	090	
	82	Grand Total of Expenditure Incurred [Codes 032 to 091 excluding 078]	091	

#### **STOCKS**

- Work-in-progress consists of unfinished output at the end of the reference year.
- 86 Finished goods bought for resale are stocks of goods bought for resale in the same condition as purchased.
- The value of materials, fuel supplies and components are stocks of raw materials not used up in the production process.

#### **LOANS AND ADVANCES**

88 Please provide information relating to any loan or advances taken during the period.

#### **NET EARNINGS**

89 This is the net profit of your establishment/enterprise from the profit and loss account.

#### NUMBER OF EMPLOYMENT

Please note that the information in respect of <u>employment is for the last pay week in June 2021</u> but the rest of the question requires data for the appropriate accounting year.

Expatriates are non-Fiji citizens who stayed in Fiji.

<u>Working proprietors</u> include all individual proprietors and partners who are actively engaged in the work of the establishment. Silent or inactive partners should be excluded unless they participate actively in the work of the establishment.

<u>Unpaid family workers</u> include persons living in the household of any of the proprietors of the owning establishment and working in the establishment without regular pay for at least a third of the normal working hours of the establishment.

### **ENVIRONMENT RELATED QUESTIONS**

In view of the importance of climate change and disaster related events, the FBoS has embarked on compiling Environment Economic Account to be consistent and comparable with other countries. Therefore, the need to capture these statistics from all sectors within the economy, including all business entities. The information provided by the establishment would help us further improve these accounts which would be used in planning and policy formulation.

#### 83-87. Stocks

Please give the value of stocks held by	your	VALUE OF STOCKS (\$)				
establishment		OPENING	CLOSING	CHANGE		
		(1)	(2)	(2)-(1)=(3)		
Finished goods produced by the establishment						
and intended for sale	093					
Work-in-progress	096					
Finished goods bought for resale	099					
Materials, fuels, supplies and components	102					
Total	105					

## 88. Loans and Advances - Closing Balance

Total	110	
Abroad	109	
Locally	108	

## 89. Net Earnings

		Amount (\$)
Net profit/loss of your establishment/enterprise. [Codes (031+107)-091]	111	

## 90. Number of Employment

			NUMBER
			EMPLOYED
a]	Working with pay		
	Fiji citizens	112	
	Expatriates	113	
b]	Working without pay		
	i] Working proprietors	114	
	ii] Unpaid family workers	115	
	Total (111+112+113+114)	116	
c]	The total number in employment by gender		
	i] Total Males	117	
	ii] Total Females	118	

## 91. Environment Related Questions

118	Please tick the appropriate source of water for the establishments					
	Metered Water [WAF]	1				
	Rain Water	2				
	River/Creek	3				
	Bore Hole	4				
	Others (Please specify)	5				
119	Please tick the appropriate source of energy for the establishments					
	Electricity [EFL]	1				
	Electricity [Own Generation]	2				
	(a) Solar	2a				
	(b) Hydro	2b				
	(c) Diesel/Thermal	2c				
	(d) Windmill	2d				
120	Please indicate the method of solid waste disposal of the establishments					
	Collection by City/Town Council	1				
	Collection by Private Companies	2				
	Private Incineration	3				
	Private Dumpsite	4				
	Recycled	5				
	Others (Please specify)	6				
121	Please indicate the method of liquid waste disposal of the establishments					
	Connected to Sewerage Line	1				
	Septic Tank	2				
	Disposal in the sea/river	3				
	Others (Please specify)	4				

#### **CAPITAL ASSETS**

91 (8) Please ensure that: The value given for depreciation should agree with the value given in question

78.

92 (5) Own Account Construction: This is the cost of new fixed assets and additions to the existing fixed assets

 $\label{lem:condition} \mbox{made by establishments own labour for its own use. Cost should be equivalent}$ 

to labour costs plus value of materials at cost.

## 92 <u>Entertainment Literary/Artistic Originals</u> include:

- (a) Precious stones and metals (e.g. diamonds, non-monetary gold, platinum and silver);
- (b) Antiques and other art objects (e.g. painting and sculptures); and
- (c) Other valuables (e.g. jewellery and collector items).

91. Capital Assets

					1	VALUE (\$)		_		
		Opening Book Value	and sec	e of new ond hand at cost	Land Develop- ment & Improve- ment	Own Account Capital Constru- ction	Other Changes	Sales of Capital Assets	Depre- ciation	Closing Book value
		(1)	Locally (2)	From abroad (3)	(4)	(5)	(6)	(7)	(8)	(9)
Residential Buildings	123	(1)	(=)	(3)	(.,	(3)	(0)	(*)	(0)	(3)
Non - residential Buildings	132									
Other structures	141									
Land	150									
Transport vehicles and related equipment	159									
ICT equipment	168									
Furniture, fixtures and office equipment	177									
Other Machinery & Equipment	186									
Cost of Ownership transfer on non-produced assets	195									
Research & Development	204									
Minerals Exploration & Evaluation	213									
Computer Software & Databases	222									
Entertainment Literary/Artistic Originals	231									
Renewable Energy Equipment Related	240									
Other Intellectual Property Products	249									
Total	258									

Person we should contact if any queries arise regarding this form:

Name:				
Telephone:	 		 	
Email: _	 	 	 	_
Signature: _	 	 	 	
Date:				

THANK YOU FOR COMPLETING THE QUESTIONNAIRE